

Clean Air, Safe Water, Healthy Land for Everyone

- Executive Budget Request (EBR) Fiscal Year 2025
- Federal Grants

s Hay

• Strategic Plan



Arizona Department of Environmental Quality



September 1, 2023

The Honorable Katie Hobbs Governor, State of Arizona 1700 West Washington St. Phoenix, AZ 85007

Dear Governor Hobbs:

Enclosed are two copies of the Arizona Department of Environmental Quality's (ADEQ's) Executive Budget Request for Fiscal Year 2025, submitted in accordance with A.R.S. § 35-113. The enclosed budget request and issues identified in this letter address the seven strategic initiatives in ADEQ's strategic plan to deliver tangible outcomes that benefit public health and the environment:

- Leverage existing ADEQ and State workforce data to enhance hiring, training and career advancement;
- Secure sustainable program funding;
- Enhance existing tools to provide Arizonans with both increased access to information and more ways to engage in ADEQ decisions and actions;
- Develop and implement a State vision to address PFAS contamination;
- Catalyze water recycling in Arizona;
- Leverage IIJA and IRA for a healthy environment; and
- Assume primacy of UIC and CCR Federal Programs.

ADEQ's self-funded fee-for-service model has failed to keep up with rising expenses and has structural defects that have not been corrected since implementation in 2011. During that time, ADEQ's scope also has continued to increase. Unfunded mandates include: Voluntary Environmental Stewardship Program; Voluntary Vehicle Repair Program (taken over from Maricopa and Pima County); Underground Injection Control program; Direct Potable Reuse/Advanced Water Purification program; Coal Combustion Residuals program; AZ Surface Water Protection Program; Reestablishment of Recycling grant program; Underground Storage Tank installation inspections (previously conducted by fire departments); air monitoring in Mexico; and Oil and Gas Conservation Commission support. The requests listed below will allow ADEQ to meet mandated requirements while sustaining critical programs that protect human health and the environment of Arizona.

#1 Program Fund Revenue Shortfalls Exacerbated by Indirect Charges

Because costs related to personnel, supplies, IT infrastructure and other general government functions have increased over time, ADEQ requests a \$14,500,000 ongoing appropriation of the

General Fund transferred into the ADEQ Indirect Fund. This ongoing appropriation will reduce administrative support charges applied to the program funds. Direct program funds, such as the Safe Drinking Water program and Solid Waste Program, are internally charged, pursuant to A.R.S. §49-115, a fixed percentage to fund indirect supporting expenses such as IT, Accounting, HR, etc. Supplementing the Indirect Fund will allow it to cover those increased support expenses and reduce the burden on revenue-challenged program funds.

#2 Ongoing General Fund Appropriation to Mitigate Water Quality Fee Fund (WQFF)

Between 2008-2011, many ADEQ programs transitioned from being largely general-funded to largely fee-funded, with varying results. Fee revenues deposited into the WQFF have been grossly insufficient to develop and maintain state and federally mandated programs designed to protect the quality of Arizona's drinking water, groundwater and surface water. After numerous attempts to address WQFF revenue insufficiency, in 2022 ADEQ successfully obtained a one-time general fund appropriation to restart critical programs, and received authority to increase existing fees to support programs funded by WQFF. ADEQ requests an ongoing \$9,500,000 appropriation from the General Fund for the WQFF to sustain those programs.

#3 Fund Water Quality Assurance Revolving Fund (WQARF) At Statutorily Mandated Level

ADEQ requests removal of the "Notwithstanding" line item from the annual Budget Reconciliation Bill (BRB) for the "appropriation limit; water quality assurance revolving fund". This request corresponds with Issue #4 which moves all Municipal Water Tax revenues from WQARF to the Safe Drinking Water Fund. As described below, these requests support removal of expenses from the revenue-challenged WQFF as described in Issue #2 and provide critical funding to maintain operation of drinking water source remediation systems, identify and assess new sources of contamination, and partially fund the anticipated significant new cost of PFAS mitigation. Removal of the BRB line item will provide the WQARF the full \$18,000,000 as mandated by A.R.S. §49-282 while offsetting redirection of the Municipal Water Tax.

#4 Redirect All Municipal Water Tax to the Safe Drinking Water Fund

ADEQ requests removal of the \$1,800,000 limit in A.R.S §42-5304, Disposition of Revenues, to allow deposit of all Municipal Water Tax revenue into the Safe Drinking Water Fund (SDWF). This request also includes an ongoing appropriation increase for the SDWF. This request corresponds with Issue #3 which removes the Budget Reconciliation Bill "Notwithstanding" limit from the WQARF. These requests support removal of expenses from the revenue challenged WQFF.

#5 Continuation of Successful Voluntary Vehicle Repair and Retrofit Program

ADEQ requests an ongoing appropriation increase of \$2,900,000 to fully use existing revenue to continue offering the highly successful and popular Voluntary Vehicle Repair Program (VVRP) to all eligible Arizonans. The program is currently operating on a first-come first-served basis, as funding permits, limiting the number of residents who are able to take advantage of the program. This ongoing appropriations request will also result in a substantial reduction in air pollutants.

#6 Avoid Unilateral Federal Action Against Arizona for Clean Air Act Violation

ADEQ requests an ongoing increase of \$298,500 in Air Quality Fee Fund (AQFF) appropriations to hire two additional Air Quality Division employees. These staff members would assist in

drafting and submitting backlogged state implementation plans (SIPs) as well as assist with planning tasks associated with anticipated federal air quality standard and rule changes. Completing this work is critical to expediting air quality improvements and preventing unilateral federal government action against Arizona, potentially including sanctions and issuance of federal implementation plans (FIPs).

#7 Strengthen Community Engagement for Air Quality Division Programs

ADEQ requests an ongoing increase of \$462,000 in the AQFF appropriation to hire three additional Air Quality Division employees. New staff would conduct community outreach and engagement associated with air quality permits, SIPs, and voluntary air quality programs and provide air quality education for the public and regulated community. This request would allow ADEQ to use existing revenue to comply with new federal requirements and increase opportunity for Arizonans to understand and engage in air quality issues affecting their communities.

#8 Increase Air Quality Fee Fund Appropriation to Allow Increases in Supplemental Funding for Other Governmental Air Programs Supporting ADEQ

ADEQ requests an ongoing increase of \$443,600 in the AQFF appropriation to supplement local government Travel Reduction, Voluntary No Drive Day and Conformity Analysis programs. These programs are required by state and federal law through SIPs and are designed to improve air quality and protect public health. ADEQ is focused on accelerating air quality improvements and human health risk mitigation because 3.2% of Arizonans routinely breathe air that exceeds federal clean air standards. In fact, according to America's Health Rankings by the United Health Foundation, Arizona was recently ranked 49th out of 50 states for average exposure of the general public to particulate matter of 2.5 microns or less. Additionally, the American Lung Association has ranked the Phoenix-Mesa metropolitan area as the 5th worst metropolitan area for high ozone days, the 7th worst metropolitan area for annual particle pollution, and the 13th worst for 24-hour (short-term) particle pollution.

#9 Upgrade ADEQ's Smoke Management Database

ADEQ requests a one-time appropriation increase of \$200,000 to use existing revenue to upgrade the smoke management database. Prescribed burns on some federal and state lands are a critically important land management tool to protect against flooding, water contamination, property damage and potential loss of life associated with catastrophic wildfires. The smoke management database is used by federal and state land managers (FSLM) to plan for and minimize the air quality and public health impacts associated with prescribed burns. Specifically, the database is used to submit approximately 450 prescribed fire burn requests annually, and collect data necessary to assess requests and communicate decisions to local land management agencies and the public. The database was created by ADEQ in 2015, and has become outdated. This poses security risks and is becoming increasingly difficult to update. This one-time request would allow the database to be updated using current best practices, resulting in a more efficient, secure, and adaptable tool for ADEQ and FSLM to enhance forest health and reduce the risk of catastrophic wildfire through a robust prescribed fire program.

#10 Emissions Inspection Fund Appropriation Increase to Cover Indirect Charge Increase

ADEQ requests an ongoing appropriation increase of \$1,310,000 to use existing revenue in the Emissions Inspections Fund to cover the Indirect charge, as established by A.R.S. §49-115, applied to Professional and Outside Services expenses. This request is intended to remedy the shortfall in appropriation for FY 2025 and beyond. This request does not affect the Emissions Control Contractor Special Line Item. Vehicle emissions contribute to increased levels of air pollution like man-made ozone and particulate matter (smoke and dust).

#11 Hazardous Waste Management Fund Appropriation Increase to Expend New Fee Revenue

ADEQ requests an ongoing appropriation increase of \$184,600 to use new revenues in the Hazardous Waste Management Fund. Fee increases authorized by NFRM 28 A.A.R. 3468 became effective in April, 2023. This request allows ADEQ to expend the new revenues generated from this rulemaking to maintain current staffing to oversee and enforce the federal hazardous waste program in Arizona.

#12 Continue AFFF Takeback Pilot and Improve Hazmat Response Capabilities for Arizona's First Responders

ADEQ requests an ongoing appropriation increase of \$142,200 in the Emergency Response Fund (ERF) to use existing revenue to continue the Aqueous Film Forming Foam (AFFF) Takeback and Replace Pilot program and to provide additional emergency response equipment to Arizona's first responders. One drop of PFAS, contained in AFFF, can contaminate 18 million gallons of drinking water. Fire districts and municipalities throughout the state are currently storing over 2,890 gallons of AFFF. In many cases, disposal of AFFF and replacement with firefighting foam that does not contain PFAS is cost prohibitive to local municipalities and fire districts. Without the ability to replace this stockpile, fire agencies will continue to use the material when the need arises, potentially contributing to the current issues with groundwater contamination.

#13 Administrative request - eliminate Special Line Item for Safe Drinking Water Fund

This administrative request is to remove the Special Line Item (SLI) appropriation for the Safe Drinking Water Program Fund (SDWF). The SDWF has no separation of uses requiring a special appropriation. There is no cost associated with this request.

#14 Continuation of Recycling Fund Grants Program

ADEQ requests an ongoing appropriation increase of \$3,000,000 to fully use existing funds to maximize the state-wide benefits of the Recycling Grants Program. To develop and grow businesses, the recycling end market and support a circular economy, ADEQ reinitiated the recycling grant program in FY 2024. This request will be used to implement the statutorily-mandated functions of the fund in FY 2025 and beyond.

#15 One Time General Fund Appropriation to Maintain Minimum Solid Waste Program Capacity

ADEQ requests a one-time general fund appropriation of \$1,105,400 to maintain critical program functions of the Solid Waste program in FY 2025. Current fee revenues deposited into the Solid Waste Fee Fund are grossly insufficient to develop and maintain the statutorily mandated Solid

Page 5 of 5

Waste Program. A one-time general fund appropriation will allow ADEQ time to pursue statutory revisions necessary to increase fees in rule, while still maintaining minimum permit, inspection and compliance activities necessary to ensure that solid waste businesses can locate or expand in Arizona and that existing facilities operate safely.

Thank you for considering these critical budget items necessary for ADEQ to continue its important work of protecting and enhancing public health and the environment in Arizona.

Sincerely,

Karen Peters Director

Enclosures

cc: Sarah Brown, Director, OSPB Rudy Cen, OSPB Richard Stavneak, Director, JLBC Maggie Rocker, JLBC

Arizona Department of Environmental Quality FY2025 Executive Budget Request

Table of Contents

Transmittal	1
Strategic Plan	2
Organizational Chart	4
Revenue Schedules	5
Sources and Uses of Funds	38
Funding Issues List	94
Expenditure and Budget Requests by Fund	186
Program Budget Unit Expenditure and Budget Requests	210
Administrative Costs	415
Federal Funds	416
5 Year Plan	525
Performance Measures	537



State of Arizona Budget Request

State Agency

Department of Environmental Quality

A.R.S. Citation: A.R.S. §49-101 et seq.	Appropriated Funds	FY 2024 Expenditure Plan	FY 2025 Funding Issue	FY 2025 Total Request
Governor Hobbs:	Total Amount Requested:	132,571.8	31,546.3	164,118.1
This and the accompanying budget	General Fund	31,000.0	10,505.4	41,505.4
schedules, statements and	DEQ Emissions Inspection Fund	30,478.8	1,310.0	31,788.8
explanatory information constitute the operating budget request for this agency for Fiscal Year 2025.	Hazardous Waste Management Fund	1,939.4	184.6	2,124.0
	Air Quality Fund	5,838.6	4,304.1	10,142.7
To the best of my knowledge all statements and explanations	Recycling Fund	4,515.9	(0.0)	4,515.9
contained in the estimates submitted	Permit Administration Fund	7,256.8	-	7,256.8
are true and correct.	Emergency Response Fund	132.8	142.2	275.0
	Solid Waste Fee Fund	2,584.9	-	2,584.9
	Water Quality Fee Fund	27,853.2	(0.0)	27,853.2
	Safe Drinking Water Program Fund	1,991.8	600.0	2,591.8
Agency Head: Karen Peters	Indirect Cost Recovery Fund	18,979.6	14,500.0	33,479.6
Title: Birector	Non-Appropriated Funds	FY 2024 Expenditure Plan	FY 2025 Funding Issue	FY 2025 Total Request
(signature) 831/23	Total Amount Planned:	134,210.8	(25,000.0)	109,210.8
Phone: 602-771-6656	Federal Grants Fund	35,456.6	-	35,456.6
	Water Quality Assurance Revolving Fund	19,248.6	-	19,248.6
Prepared by: Brett James Email Address: james.brett@azdeq.gov	Underground Storage Tank Revolving Fund	50,066.4	-	50,066.4
Date Prepared: August 30, 2023	Monitoring Assistance Fund	858.7	-	858.7
	Voluntary Vehicle Repair & Retrofit Program Fund	1,631.2	-	1,631.2
	Employee Recognition Fund	1.4		1.4
	IGA and ISA Fund	1,584.6	-	1,584.6
	Institutional & Engineering Control Fund	-	-	-
	Voluntary Remediation Fund	363.3	-	363.3
	Coronavirus State and Local Fiscal Recovery Fund	25,000.0	(25,000.0)	-
	Specific Site Judgment Fund	-	-	-
	Department of Environmental Quality Total:	266,782.6	6,546.3	273,328.9

Department of Environmental Quality Fiscal Year 2024 Strategic Plan 2-pager

environment in Arizona.	Summary of Multi-Year Strategic Priorities					
# Fi	ive Year Strategy	Start FY	Progress / Successes			
With integrity, respect, and the highest standards of data effectiveness and efficiency; and the highest standards of train	erage existing ADEQ State workforce a to enhance hiring, ning and career ancement.	2023	 Implemented a 10% increase in agency staff salaries. Created a Belonging & Remote Employee Retention plan. Standardized field safety planning and implementation. Conducted listening sessions with 161 employees to assess barriers to long-term and satisfying employment at ADEQ. 			
Agency Description: The Arizona Legislature established the	ure sustainable gram funding.	2021	•Statutory authority obtained in 2022 to promulgate increases in some water quality and hazardous waste fees. •Hazardous waste fee increases were effective in April 2023. •Completed screening of ADEQ fee structures.			
Environmental Quality Act of 1986 to serve as a separate, cabinet-level agency to administer all of Arizona's environmental protection programs. Since then, ADEQ's enduring and vital mission is to protect and enhance public health and the environment in Arizona	ance existing tools to vide Arizonans with h increased access to rmation and more /s to engage in ADEQ isions and actions.	2024	•New strategy for FY24.			
issues that led to the creation of five year strategies to deliver tangible outcomes that benefit public health and the	velop and implement rate vision to address S contamination.	2024	•New strategy for FY24			
1. Systems of support are induceduate to fine and retain a	alyze water recycling vrizona.	2023	 •2018 – Eliminated prohibition on Direct Potable Reuse (DPR). •2022 – Legislature funded rule-writing for DPR. •2023 –40% complete on DPR program development. 			
 resources. 3. Current community engagement levels are insufficient to achieve ADEQs vision. 4. Some drinking water systems and surface waters are not 6 Level 	erage IIJA and IRA for ealthy environment.	2022	 Awarded \$25M to address orphaned wells on behalf of Oil & Gas Conservation Commission. Awarded \$296K to facilitate pollution prevention, \$1.1M to accelerate Brownfields sites restoration, \$127K for Clean Water Act Section 604(b) Planning and \$5.4M through WIFA for DWSRF. Collaborating with WIFA on the use of IIJA Emerging Contaminant grant. 			
demand to strengthen opportunities and guidance associated with water quality and reuse. Assu 6. IIJA presents a once in a generation opportunity to improve the Arizona's infrastructure and environment. 7 7. Arizona stakeholders want ADEQ to assume primacy over	ume primacy of UIC I CCR Federal grams.	2020	•Statutory authority necessary to obtain UIC program primacy was obtained in FY18. Program development is 85% complete. •Statutory authority necessary to obtain CCR program primacy was obtained in FY22. Program development is 38% complete.			
8 Ong Impa	lress Known, ;oing, Unauthorized acts to human health the environment.		•Total mitigated includes 171 drinking water systems serving 640,478people. •Completed 37 projects to mitigate surface water contamination. This strategy was fully deployed, resulted in ongoing standard practices for KOUI mitigation. This strategy is complete and will be removed.			
Agency Strategic Plan developed in accordance with A.R.S. § 35-122	Page 1					

Agency Director: Strategic Planner: Last modified: Karen Peters Michael Keyack 7/14/23

Department of Environmental Quality Fiscal Year 2024 Strategic Plan 2-pager

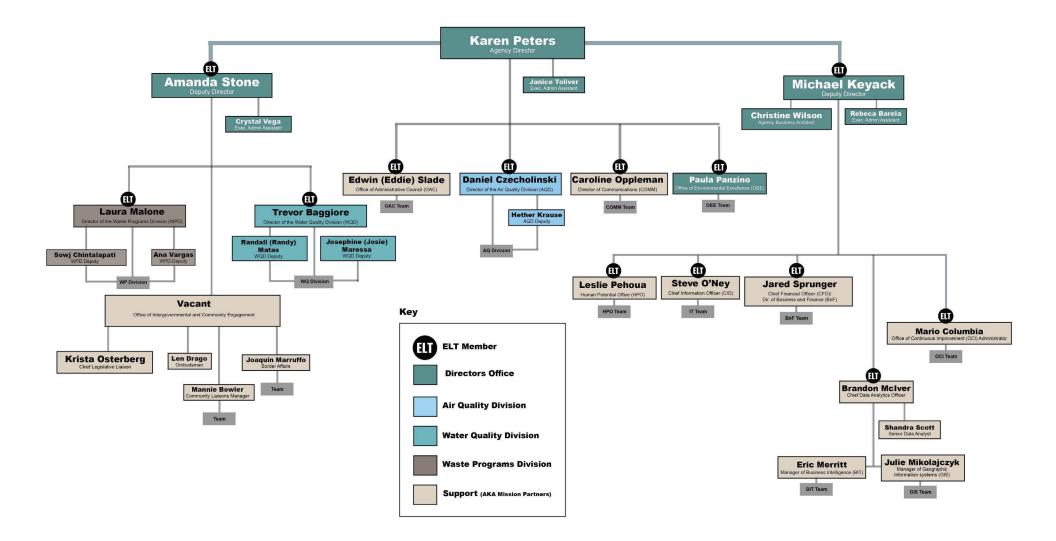
Strat	FY24 Annual Objectives	Objective Metrics	Annual Initiatives
1	Stand up systems of support for a safe and engaged work force.	 Reduce the amount of employee initiated attrition (Goal: 11%) 	 Embed Occupational Health and Safety principles in all sections of the agency Design and deploy a talent optimization project: Create unit manager development practice groups centered on belonging; Launch Employee Engagement improvement initiatives and; Professional development. Deploy Project Management career track. Develop and deploy Community Engagement career track.
2	Establish long term Agency funding strategy	 Percent of healthy funds for next 5 years (goal:100% complete by FY25) 	 Obtain statutory authority necessary to establish or increase solid waste fees Complete evaluation for viability of self funded model. Establish and implement strategy to achieve 5 year fund health.
3	Develop and implement an enhanced community engagement strategy.	 Percent of community engagement strategy implemented. (goal: 100% complete) 	 Develop and publish a diverse community engagement plan. Train/communicate the engagement plan to the Agency. Deploy/pilot the engagement plan in the form of a pilot event. Reinstate volunteer programs and outreach on air quality.
4	Develop and deploy a comprehensive strategy to mitigate public health and environmental risk associated with PFAS.	 Percent complete of PFAS strategy implementation. (goal: 100% complete) 	 Develop a 10 year PFAS plan. Collaborate with Gov's Office to maximize PFAS grant opportunities for the state. Develop PFAS strategy to deploy ADEQ resources.
5	Develop DPR Program (a.k.a. recycled water).	 Percent complete of fully implementing the DPR Program. (goal: 85% complete - Breakthrough) 	 Establish communications strategy for DPR deployment. Conduct robust stakeholder engagement process including technical, end user (community) and policy assessment. Complete rulemaking for the DPR program.
6	Leverage Federal funding (IIJA, IRA and ARPA).	 Number of Oil & Gas wells inventoried and abandoned. (Goal: 180 Inventory and 15 Abandon) 	 Complete Initial assessment and inventory of orphaned wells Abandon wells. Support Office of Resiliency initiatives.
7	Assume Federal UIC and CCR Programs.	 Percent complete of primacy for the programs. (goal: 100% complete for UIC and 75% for CCR). 	 Submit primacy packages to EPA for approval. Negotiate approval with EPA.

Agency Strategic Plan developed in accordance with A.R.S. § 35-122

Page 2



Executive Leadership Team (ELT) Org. Chart



Revenue Schedule

Agency:	Department of Environmental Quality			
Fund:	EV2000 Federal Grants Fund			
AFIS Code	Category of Receipt and Description	FY 2023 Actuals	FY 2024 Estimate	FY 2025 Request
4211	Federal Grants – Operating	19,527.8	35,456.6	35,456.6
	Federal Grants Fund Tota	al: 19,527.8	35,456.6	35,456.6

Forecast Methology

Methodologies differ according to various awarded grants.

Fund: EV2082 **DEQ Emissions Inspection Fund FY 2023 FY 2024 FY 2025 AFIS Code Category of Receipt and Description Actuals Estimate** Request 4339 Other Fees & Charges for Services 30,143.7 33,613.3 33,613.3 4631 Treasurer's Interest Income 346.1 23.5 23.5 30,489.8 **DEQ Emissions Inspection Fund Total:** 33,636.8 33,636.8

Forecast Methology

Revenue estimates are based on fleet estimates for each test category multiplied by the test fee.

Fund:	EV2178	Hazardous Waste Management Fund			
AFIS Code)	Category of Receipt and Description	FY 2023 Actuals	FY 2024 Estimate	FY 2025 Request
4439	Other Pe	ermits	111.9	106.9	106.9
4449	Other Fe	es	1,601.9	2,013.4	2,013.4
4631	Treasure	er's Interest Income	22.2	16.8	16.8
		Hazardous Waste Management Fund Total:	1,736.1	2,137.1	2,137.1

Forecast Methology

Revenue projections are based on cyclical permit trends and an increase based on authorization of a rule in April of 2023.

AGENCY: Arizona Department of Environmental Quality PROGRAM NAME: Arizona Department of Environmental Quality FUND AND NUMBER: Federal Grant (2000)

REVENUES

\$35,456,600

#4211 Federal Grants (Operating) Revenues are based on each grant's approved work plan.

Methodology Used In Projections

Methodologies differ according to various awarded grants.

\$35,456,600

AGENCY: Arizona Department of Environmental Quality **PROGRAM NAME:** Air Quality Program **FUND AND NUMBER:** DEQ Emissions Inspection Fund (2082)

REVENUES

The program will be self-supporting through collection of Certificates of Inspection (C.O.I.s), waiver fees, exemption fees and an administrative charge to cover the remaining costs of the program operations.

#4339 Other Fees & Charges for Services

Program revenue projections were based on the current fees and the projected test volumes in the Vehicle Emission Inspection Program (VEIP). The department will review the fund balance annually and analyze the administrative program fees to determine if the fees are sufficient to support the program. The C.O.I.s, waiver fees and exemption fees are based on analysis and historical revenue data.

#4631 Treasurer's Interest Income

The State Treasurer invests and divests monies in the fund as provided by A.R.S. §35-313. Interest earned on these investments is credited to the fund

Methodology Used in Projections

Revenue estimates are based on fleet estimates for each test category multiplied by the test fee.

\$33,613,271

\$33,636,794

\$23,523

AGENCY: Arizona Department of Environmental Quality PROGRAM NAME: Waste Program FUND AND NUMBER: Hazardous Waste Management Fund (2178)

REVENUES

#4439 Other Permits

A Permit is required by ADEQ for hazardous waste treatment, storage or disposal facilities to operate (A.R.S. § 49-922 (B) (5)).

#4449 Other Fees

Hazardous Waste Generation and Disposal Fees (A.R.S. § 49-931).

#4631 Treasurer's Interest Income

The State Treasurer invests and divests monies in the fund as provided by A.R.S. § 35-313. Interest earned on these investments is credited to the fund.

Methodology Used In Projections

Revenue projections are based on cyclical permit trends and an increase based on authorization of a rule in April of 2023.

\$2,013,408

\$16,822

\$106,906

\$2,137,136

Revenue Schedule

Agency: Department of Environmental Quality

Fund: EV2221 Water Quality Assurance Revolving Fund

AFIS Code	Category of Receipt and Description	FY 2023 Actuals	FY 2024 Estimate	FY 2025 Request
4199	Other Miscellaneous Taxes	607.3	627.5	-
4339	Other Fees & Charges for Services	14.7	-	-
4449	Other Fees	1,351.9	1,293.3	1,548.1
4512	Restitution	360.9	-	-
4519	Other Fines, Forfeitures, Penalties and Liquidated Damages	12.4	-	-
4631	Treasurer's Interest Income	449.9	51.9	51.9
4901	Operating Transfers In	15,000.0	15,000.0	16,400.0
	Water Quality Assurance Revolving Fund Total:	17,797.1	16,972.7	18,000.0

Forecast Methology

Revenue projections were based on historical trend analysis showing a 2% reduction in Hazardous Waste Registration Fees.

Fund:	EV2226 Air Quality Fund			
AFIS Code	Category of Receipt and Description	FY 2023 Actuals	FY 2024 Estimate	FY 2025 Request
4339	Other Fees & Charges for Services	0.0	-	-
4449	Other Fees	11,271.8	11,137.8	11,137.8
4631	Treasurer's Interest Income	349.1	10.1	10.1
4871	Residual Equity Transfer	(1,861.0)	(2,511.5)	(2,511.5)
4901	Operating Transfers In	(675.6)	(1,527.7)	(1,527.7)
4911	Federal Transfers In	3.5	-	-
	Air Quality Fund Total:	9,087.8	7,108.7	7,108.7

Forecast Methology

Revenue Projections were based on historical trend analysis and a calculated population growth of 2%.

AGENCY: Arizona Department of Environmental Quality PROGRAM NAME: Waste Program FUND AND NUMBER: Water Quality Assurance Revolving Fund (2221)

Revenues

The Water Quality Assurance Revolving Fund has 13 sources of revenue from taxes and fees. Several state agencies and various sections within ADEQ are charged with collecting this revenue. Additionally, interest collected is reinvested in the fund. Listed below are brief descriptions of sources of WQARF revenue.

#4199 Miscellaneous Taxes

Tax on Water Use: A.R.S. § 42-5302. This is a tax (0.65 of one cent per thousand gallons of water delivered/sold to retail customers) by municipal water suppliers. The Department of Revenue is responsible for collecting this tax.

#4449 Other Fees

Included in this category are all of the following: 1. Fertilizer License Fees (A.R.S. § 3-272, subsection B, paragraph 2). 2. Pesticide Registration Fees (A.R.S. § 3-351, subsection D, paragraph 2). 3. Water Quality Assurance Fees (A.R.S. § 45-616). 4. Industrial Discharge Registration Fees (A.R.S. § 49-209). 5. Manifest Re-submittal Fees (A.R.S. § 49-922.01). 6. Hazardous Waste Facility Registration Fees (A.R.S. § 49-929). 7. Hazardous Waste Resource Recovery Facility Registration Fees (A.R.S. § 49-930).

#4631 Treasurer's Interest Income

The State Treasurer invests and divests monies in the fund as provided by A.R.S. § 35-313. Interest earned on these investments is credited to the fund (A.R.S. § 49-282 (D)).

#4901 Operating Transfer-In

A.R.S. § 49-282 upheld, which requires an annual \$15,000,000 transfer from the Corporate Income Tax (CIT) to the Water Quality Assurance Revolving Fund (WQARF).

Methodology Used In Projections

Revenue projections were based on historical trend analysis showing a 2% reduction in Hazardous Waste Registration Fees

\$1,293,340

\$627.500

\$16,972,690

\$15.000.000

\$51.850

10 of 555

AGENCY: Arizona Department of Environmental Quality PROGRAM NAME: Waste Program FUND AND NUMBER: Water Quality Assurance Revolving Fund (2221)

Revenues

The Water Quality Assurance Revolving Fund has 13 sources of revenue from taxes and fees. Several state agencies and various sections within ADEQ are charged with collecting this revenue. Additionally, interest collected is reinvested in the fund. Listed below are brief descriptions of sources of WQARF revenue.

#4199 Miscellaneous Taxes

Removal of Tax on Water Use: A.R.S. § 42-5302. This is a tax (0.65 of one cent per thousand gallons of water delivered/sold to retail customers) by municipal water suppliers. The Department of Revenue is responsible for collecting this tax. Through Funding Issue #4, ADEQ requests that all of the tax on water use from A.R.S. § 42-5302 is deposited into the Safe Drinking Water Fund EV4150.

#4449 Other Fees

Included in this category are all of the following: 1. Fertilizer License Fees (A.R.S. § 3-272, subsection B, paragraph 2). 2. Pesticide Registration Fees (A.R.S. § 3-351, subsection D, paragraph 2). 3. Water Quality Assurance Fees (A.R.S. § 45-616). 4. Industrial Discharge Registration Fees (A.R.S. § 49-209). 5. Manifest Re-submittal Fees (A.R.S. § 49-922.01). 6. Hazardous Waste Facility Registration Fees (A.R.S. § 49-929). 7. Hazardous Waste Resource Recovery Facility Registration Fees (A.R.S. § 49-930).

#4631 Treasurer's Interest Income

The State Treasurer invests and divests monies in the fund as provided by A.R.S. § 35-313. Interest earned on these investments is credited to the fund (A.R.S. § 49-282 (D)).

#4901 Operating Transfer-In

A.R.S. § 49-282 upheld, which requires an annual \$15,000,000 transfer from the Corporate Income Tax (CIT) to the Water Quality Assurance Revolving Fund (WQARF).

Through Funding Issue # 3, ADEQ requests removal of the "Notwithstanding" line item from the annual Budget Reconciliation Bill (BRB) for the "appropriation limit; water quality assurance revolving fund" increasing the CIT transfer by \$1.4M.

Methodology Used In Projections

Revenue projections were based on historical trend analysis showing a 2% reduction in Hazardous Waste Registration Fees

\$1,548,150

\$0

\$18,000,000

\$16,400,000

\$51.850

AGENCY: Arizona Department of Environmental Quality **PROGRAM NAME:** Air Quality Program FUND AND NUMBER: Air Quality Fund (2226)

REVENUES

#4449 Other Fees

Air Quality Fee Fund Revenue is derived from taxes paid on vehicle registrations. The tax is \$1.50 per vehicle. Revenue is based on the assumption that a similar number of vehicles will be registered in FY2024 as in FY2024 along with computing a 2% population growth

#4631 Treasurer's Interest Income

The State Treasurer invests and divests monies in the fund as provided by A.R.S. §35-313. Interest earned on investments is credited to the fund.

In addition to ADEQ program expenditures, the revenue generated is (\$4,039,200)also required to fund \$2,712,328 in transfers to the following State Agencies:

Dept. of Administration (Travel Reduction Program prescribed by A.R.S. §49-588 & §49-551D) (\$400,000) Department of Administration (Bus Subsidy Program) (\$928,200)

Department of Transportation (\$1,127,700)

Department of Agriculture (Oxygenated Fuels and Vapor Recovery Programs) (\$1,583,300)

Methodology Used in Projections

Revenue Projections were based on historical trend analysis and a calculated population growth of 2%

\$11,137,786

\$10,053

\$7,108,639

Revenue Schedule

Agency:		Department of Environmental Quality			
Fund:	EV2271	Underground Storage Tank Revolving Fund			
			FY 2023	FY 2024	FY 2025
AFIS Co	ode	Category of Receipt and Description	Actuals	Estimate	Request
4400			07.077.0		00.000.0

	Underground Storage Tank Revolving Fund Total:	38,909.4	36,974.9	36,974.9
4911	Federal Transfers In	3.0	-	-
4901	Operating Transfers In	87.6	-	-
4631	Treasurer's Interest Income	976.6	433.2	433.2
4449	Other Fees	565.2	538.9	538.9
4166	Underground Storage Tank Contents Tax	37,277.0	36,002.8	36,002.8

Forecast Methology

Revenue projections were based on historical trend analysis and anticipated decrease in small business ownership.

Fund:	EV2289 Recyclin	g Fund			
AFIS Code	Categor	of Receipt and Description	FY 2023 Actuals	FY 2024 Estimate	FY 2025 Request
4449	Other Fees		2,696.7	2,601.8	2,601.8
4631	Treasurer's Interest	ncome	64.1	5.8	5.8
4871	Residual Equity Trar	sfer	-	1,000.0	-
		Recycling Fund Total:	2,760.8	3,607.6	2,607.6

Forecast Methology

Revenue projections were based on historical trend analysis.

AGENCY: Arizona Department of Environmental Quality **PROGRAM NAME:** Waste Program **FUND AND NUMBER:** Underground Storage Tank Revolving Fund (2271)

REVENUES

#4166 Underground Storage Tank Contents Tax

An excise tax (A.R.S. § 49-1031) of \$0.01/gallon is levied on an owner/operator of an underground storage tank in Arizona that dispenses motor vehicle fuel, aviation fuel, diesel fuel or other regulated substances (A.R.S. § 49-1001). The Arizona Department of Transportation acts as the collecting agent.

#4449 Other Fees

An annual Tank Fee (A.R.S. § 49-1020) of \$100/tank is levied on regulated underground storage tanks that are not "closed" in accordance with the applicable code of federal regulations on January 1st of each year.

#4631 Interest Income

The State Treasurer invests and divests monies in the fund as provided by A.R.S. § 35-313. Interest earned on these investments is credited to the fund.

Methodology Used In Projections

Revenue projections were based on historical trend analysis and anticipated decrease in small business ownership.

\$538,940

\$433,167

\$36,002,816

\$36,974,923

AGENCY: Arizona Department of Environmental Quality **PROGRAM NAME:** Waste Program **FUND AND NUMBER:** Recycling Fund (2289)

REVENUES

The Recycling Fund (A.R.S. § 49-837) revenue is primarily derived from a statutority Landfill Disposal Fee (A.R.S. § 49-836)

#4449 Other Fees

A statutorily set landfill disposal fee is imposed for non-compacted solid waste received at landfills regulated by ADEQ (A.R.S. § 49-836).

#4631 Treasurer's Interest Income

The State Treasurer invests and divests monies in the fund as provided by A.R.S. § 35-313. Interest earned on these investments is credited to the fund.

#4871 Residiual Equity Transfer

Department of Forrestry to return unutilized funding for clean up.

Methodology Used In Projections

Revenue projections were based on historical trend analysis.

\$2.601.800

\$3,607,581

\$5,781

\$1,000,000

AGENCY: Arizona Department of Environmental Quality **PROGRAM NAME:** Waste Program **FUND AND NUMBER:** Recycling Fund (2289)

REVENUES

The Recycling Fund (A.R.S. § 49-837) revenue is primarily derived from a statutority Landfill Disposal Fee (A.R.S. § 49-836)

#4449 Other Fees

A statutorily set landfill disposal fee is imposed for non-compacted solid waste received at landfills regulated by ADEQ (A.R.S. § 49-836).

#4631 Treasurer's Interest Income

The State Treasurer invests and divests monies in the fund as provided by A.R.S. § 35-313. Interest earned on these investments is credited to the fund.

Methodology Used In Projections

Revenue projections were based on historical trend analysis.

\$2,607,581

\$5.781

\$2,601,800

Revenue Schedule

Agency:	Agency: Department of Environmental Quality				
Fund:	EV2308	Monitoring Assistance Fund			
AFIS Code	•	Category of Receipt and Description	FY 2023 Actuals	FY 2024 Estimate	FY 2025 Request
4449	Other Fe	es	993.9	921.2	921.2
4631	Treasure	r's Interest Income	18.6	12.9	12.9
		Monitoring Assistance Fund Total:	1,012.5	934.1	934.1

Forecast Methology

The revenue projections are based on historical revenues received and service connection counts. The number of public water systems in the Monitoring Assistance Fund program has remained steady over the past several years. Revenues are adjusted to reflect any refunds.

Fund:	EV2328	Permit Administration Fund			
AFIS Code	•	Category of Receipt and Description	FY 2023 Actuals	FY 2024 Estimate	FY 2025 Request
4339	Other Fe	ees & Charges for Services	(0.0)	-	-
4439	Other Pe	ermits	2,464.4	2,315.0	2,315.0
4449	Other Fe	ees	3,250.6	3,168.0	3,168.0
4631	Treasure	er's Interest Income	149.0	9.7	9.7
4901	Operatir	ng Transfers In	111.5	-	-
		Permit Administration Fund Total:	5,975.4	5,492.7	5,492.7

Forecast Methology

The revenue monies come from the Air Permit Program and are based on historical annual billings for administrative fees, emission tonnage fees and processing fees.

AGENCY: Arizona Department of Environmental Quality **PROGRAM NAME:** Water Quality Program **FUND AND NUMBER:** Monitoring Assistance Fund (2308)

REVENUES

#4449 Other Fees

Revenue is derived from fees received from public water systems for the collection, transportation and analysis of water samples. Under A.R.S. §49-360G, water systems with 10,000 or fewer customers are required to participate in this program, which was implemented to bring small public water systems in Arizona into compliance with the monitoring and reporting requirements of the federal Safe Drinking Water Act. Eighty-five percent of the revenue received is used to contract with environmental laboratories that are licensed in Arizona to analyze the samples. A maximum of fifteen percent of the fees are utilized for administrative expenditures relating to this fund. If the fund has a surplus after execution of the previous year's contract, any surplus in excess of two hundred thousand dollars in any year is refunded to the public water systems in the following year, proportionate to the system's payment.

MAP fees established in AAC R-18-4-304: The Department shall assess, and a public water system participating in the monitoring assistance program shall pay an annual fee of \$250 and a unit fee of \$2.27 per meter or service connection.

#4631 Treasurer's Interest Income

The State Treasurer invests and divests monies in the fund as provided by A.R.S. § 35-313. Interest earned on these investments is credited to the fund.

Methodology Used In Projections

The revenue projections are based on historical revenues received and service connection counts. The number of public water systems in the Monitoring Assistance Fund program has remained steady over the past several years. Revenues are adjusted to reflect any refunds.

\$934.017

\$921,162

\$12,855

AGENCY: Arizona Department of Environmental Quality **PROGRAM NAME:** Air Quality Program FUND AND NUMBER: Permit Administration Fund (2328)

REVENUES

Air Permit Administration Fund revenue is derived from fees collected for the direct and indirect costs required to develop and administer the permit program requirements of Title V of the Clean Air Act.

#4439 Other Permits

Title V and Non-Title V recoverable permitting fees are mandated by state legislation and regulations for Title V and Non-Title V sources. The costs for time spent preparing and modifying air quality permits and supporting documentation are recoverable.

#4449 Other Fees

Title V and Non-Title V recoverable annual fees include fees for activities related directly to the state operating permit program supporting Title V of the Clean Air Act. Costs are recovered through annual administrative, inspection and emission fees charged to permitted sources.

#4631 Treasurer's Interest Income

The State Treasurer invests and divests monies in the fund as provided by A.R.S. §35-313. Interest earned on these investments is credited to the fund.

Methodology Used In Projections

The revenue monies come from the Air Permit Program and are based on historical annual billings for administrative fees, emission tonnage fees and processing fees.

\$3,168,038

\$2.315.003

\$5,492,741

\$9.700

Revenue Schedule

Fund:	EV2365	Voluntary Vehicle Repair & Retrofit Program Fu	nd		
AFIS Cod	le	Category of Receipt and Description	FY 2023 Actuals	FY 2024 Estimate	FY 2025 Request
4449	Other F	ees	1,436.0	1,548.7	1,548.7
		Voluntary Vehicle Repair & Retrofit Program Fund Total:	1,436.0	1,548.7	1,548.7

Revenue estimates are based on historical deposits and a growth rate of 7%.

Fund: EV2449 Employee Recognition Fund

AFIS Code	Category of Receipt and Description	FY 2023 Actuals	FY 2024 Estimate	FY 2025 Request
4611	Unrestricted Donations	2.0	2.0	2.0
	Employee Recognition Fund Total:	2.0	2.0	2.0

Forecast Methology

Revenue projections were based on historical trend analysis.

Fund: EV2500 IGA and ISA Fund

AFIS Code	Category of Receipt and Description	FY 2023 Actuals	FY 2024 Estimate	FY 2025 Request
4211	Federal Grants – Operating	445.8	1,043.7	1,043.7
4339	Other Fees & Charges for Services	208.9	440.9	440.9
4519	Other Fines, Forfeitures, Penalties and Liquidated Damages	175.0	-	-
4901	Operating Transfers In	4,797.8	100.0	100.0
	IGA and ISA Fund Total:	5,627.5	1,584.6	1,584.6

Forecast Methology

Projections for revenues are based on individual ADEQ agreements with WIFA, AANG, and ADOA, and on WSP historical revenue data.

AGENCY: Arizona Department of Environmental Quality PROGRAM NAME: Air Quality Program FUND AND NUMBER: Voluntary Vehicle Repair & Retrofit Program Fund (2365)

REVENUES

#4449 Other Fees

Every person who is required to register a diesel powered motor vehicle in this state with a declared gross weight as defined in A.R.S. §28-5431 of more than eight thousand five hundred pounds and every person who is subject to an apportioned fee for diesel powered motor vehicles collected pursuant to title 28, chapter 7, articles 7 and 8 shall pay an additional apportioned diesel fee of ten dollars (A.R.S. §49-551(A)).

Methodology Used In Projections

Revenue estimates are based on historical deposits and a growth rate of 7%.

\$1,548,682

\$1,548,682

AGENCY: Arizona Department of Environmental Quality **PROGRAM NAME:** Arizona Department of Environmental Quality FUND AND NUMBER: IGA and ISA Fund (2500)

REVENUES

#4211 Environmental Services Agreement

Revenues awarded through an Environmental Service Agreement between ADEQ and the United States Air Force Civil Engineer Center to provide funding for the control of potential PFOS and PFOA impacts to drinking water.

#4339 Western States Project

Western States Project (WSP) revenues are derived from membership dues, registration fees, and settlement funds directed to the Project from member states.

#4901 Arizona Water Protection Fund

Revenues awarded through an Intergovernmental Service Agreement between ADEQ and the Arizona Water Protection Fund Commission (AWPF). This funding is for the rehabilitation and improvement of 120 unpermitted social trails along an approximate 12 mile stretch of Oak Creek.

Methodology used in projections

Projections for revenues are based on individual ADEQ agreements with WIFA, AANG, and ADOA, and on WSP historical revenue data.

\$100,000

\$1,043,741

\$440.875

\$1,584,616

Revenue Schedule

Agency: Department of Environmental Quality				
Fund:	EV2563 Institutional & Engineering Control Fund			
AFIS Code	Category of Receipt and Description	FY 2023 Actuals	FY 2024 Estimate	FY 2025 Request
4449	Other Fees	10.7	10.0	10.0
4631	Treasurer's Interest Income	2.2	0.5	0.5

surer's Interest Income	2.2	0.5	0.5
Institutional & Engineering Control Fund Total:	13.0	10.5	10.5

Forecast Methology

Revenue projections were based on historical trend analysis.

Fund: EV2564 Voluntary Remediation Fund

AFIS Code	Category of Receipt and Description	FY 2023 Actuals	FY 2024 Estimate	FY 2025 Request
4439	Other Permits	346.4	606.6	606.6
4631	Treasurer's Interest Income	9.9	1.9	1.9
	Voluntary Remediation Fund Total	356.3	608.5	608.5

Forecast Methology

Revenue projections were based on the assumption of maintaining a steady number of sites at the same rate.

Fund: EV2985 Coronavirus State and Local Fiscal Recovery Fund

AFIS Code	Category of Receipt and Description	FY 2023 Actuals	FY 2024 Estimate	FY 2025 Request
4915	Federal ARPA COVID Stimulus Transfers In	(333.0)	25,000.0	-
	Coronavirus State and Local Fiscal Recovery Fund Total:	(333.0)	25,000.0	-

Forecast Methology

Methodologies differ according to various awarded grants.

AGENCY: Arizona Department of Environmental Quality **PROGRAM NAME:** Waste Program **FUND AND NUMBER:** Voluntary Remediation Fund (2564)

REVENUES

#4439 Other Permits

Fees and costs reimbursed to the department pursuant to A.R.S. § 49-179.

#4631 Treasurer's Interest Income

The State Treasurer invests and divests monies in the fund as provided by A.R.S. § 35-313. Interest earned on these investments is credited to the fund.

Methodology Used In Projections

Revenue projections were based on the assumption of maintaining a steady number of sites at the same rate.

\$606,600

\$608,481

\$1,881

AGENCY: Arizona Department of Environmental Quality **PROGRAM NAME:** Arizona Department of Environmental Quality **FUND AND NUMBER:** TARP (2985)

REVENUES

\$25,000,000

\$25,000,000

#4915 Federal ARPA COVID Stimulus Transfers In

Revenues awarded through an Intergovernmental Service Agreement between ADEQ and the Arizona Governor's Office for the Tuscon Area Remediation Program (TARP). \$24,900,000 of this award will be passed through to the City of Tucson. This funding is for the administration of PFAS Treatment to the TARP.

Methodology Used In Projections

Methodologies differ according to various awarded grants.

Revenue Schedule

Agency:	Department of Environmental Quality			
Fund:	EV3031 Emergency Response Fund			
AFIS Code	Category of Receipt and Description	FY 2023 Actuals	FY 2024 Estimate	FY 2025 Request
4631	Treasurer's Interest Income	27.0	-	-
4649	Credit Card Fee Revenue	0.4	-	-
4699	Miscellaneous Receipts	69.8	65.6	65.0
4901	Operating Transfers In	82.7	98.7	105.2
	Emergency Response Fund Total:	179.8	164.3	170.2

Forecast Methology

Revenue projections were based on historical trend analysis and the 10% transfer of Hazardous Waste Management Fund's available cash balance.

Fund: EV3110 **Solid Waste Fee Fund** FY 2023 FY 2024 FY 2025 **AFIS Code Category of Receipt and Description Actuals Estimate** Request 4339 Other Fees & Charges for Services 214.7 358.0 358.0 4439 Other Permits 17.1 -_ 4449 Other Fees 1,018.9 826.1 826.1 4631 Treasurer's Interest Income 32.3 8.8 8.8

Solid Waste Fee Fund Total:

Forecast Methology

Revenue projections were based on historical trend analysis.

1,283.1

1,192.9

1,192.9

\$164,300

STATE OF ARIZONA BASE BUDGET JUSTIFICATION **Fiscal Year 2024**

AGENCY: Arizona Department of Environmental Quality **PROGRAM NAME:** Waste Program FUND AND NUMBER: Emergency Response Fund (3031)

REVENUES

#4699 Miscellaneous Receipts

A facility is subject to emergency planning requirements if a substance identified under section ARS § 26-346 is present at the facility in an amount at or in excess of the threshold planning quantity for that substance. ARS § 26-347

#4901 Operating Transfers In

ARS § 49-927 Section C. requires an annual transfer of ten percent of monies from the Hazardous Waste Management Fund established by section 49-837 to the Emergency Response Fund

Methodology Used In Projections

Revenue projections were based on historical trend analysis and the 10% transfer of Hazardous Waste Management Fund's available cash balance.

\$65,600

\$98.700

\$170,157

STATE OF ARIZONA BASE BUDGET JUSTIFICATION **Fiscal Year 2025**

AGENCY: Arizona Department of Environmental Quality **PROGRAM NAME:** Waste Program FUND AND NUMBER: Emergency Response Fund (3031)

REVENUES

#4699 Miscellaneous Receipts

A facility is subject to emergency planning requirements if a substance identified under section ARS § 26-346 is present at the facility in an amount at or in excess of the threshold planning quantity for that substance. ARS § 26-347

#4901 Operating Transfers In

ARS § 49-927 Section C. requires an annual transfer of ten percent of monies from the Hazardous Waste Management Fund established by section 49-837 to the Emergency Response Fund

Methodology Used In Projections

Revenue projections were based on historical trend analysis and the 10% transfer of Hazardous Waste Management Fund's available cash balance

\$65,000

\$105,157

AGENCY: Arizona Department of Environmental Quality **PROGRAM NAME:** Waste Program **FUND AND NUMBER:** Solid Waste Fee Fund (3110)

REVENUES

#4339 Other Fees & Charges for Services

Included in this category are the following: 1. Expedited Permits (A.R.S. § 49-762.03, subsection G). To date this process has not been used. 2. Special Waste Management Fee (A.R.S. § 49-857) which is charged for those solid wastes that require special handling and management to protect public health or the environment. 3. Solid Waste Plan Review Fee (A.R.S. § 49-762.03 subsection F).

#4449 Other Fees

Included in this category are the following: 1. Landfill Registration Fees (A.R.S. § 49-747). 2. Waste Tire Fees (A.R.S. § 44-1302).

#4631 Treasurer's Interest Income

The State Treasurer invests and divests monies in the fund as provided by A.R.S. § 35-313. Interest earned on these investments is credited to the fund.

Methodology Used In Projections

Revenue projections were based on historical trend analysis

\$358.000

\$1,192,900

\$8,800

\$826,100

Revenue Schedule

Agency: Department of Environmental Quality

Fund: EV4100 Water Quality Fee Fund

AFIS Code	Category of Receipt and Description	FY 2023 Actuals	FY 2024 Estimate	FY 2025 Request
4339	Other Fees & Charges for Services	3.0	11.8	11.8
4415	Occupational & Professional Licenses	343.5	343.5	343.5
4439	Other Permits	4,091.9	7,137.9	7,137.9
4449	Other Fees	2,534.4	2,534.4	2,534.4
4519	Other Fines, Forfeitures, Penalties and Liquidated Damages	18.5	-	-
4631	Treasurer's Interest Income	151.0	11.0	11.0
4901	Operating Transfers In	6,400.0	9,500.0	9,500.0
	Water Quality Fee Fund Total:	13,542.4	19,538.6	19,538.6

Forecast Methology

The revenue projections are based historical revenues and adjustments for known economic and/or market conditions. FY25 forecast includes an additional \$9.5M transfer from the General Fund due to Funding Issue #2.

Fund: EV4150 Safe Drinking Water Program Fund

AFIS Code	Category of Receipt and Description	FY 2023 Actuals	FY 2024 Estimate	FY 2025 Request
4199	Other Miscellaneous Taxes	1,800.0	1,800.0	2,400.0
4631	Treasurer's Interest Income	36.2	1.4	1.4
4911	Federal Transfers In	3.5	-	-
	Safe Drinking Water Program Fund Total:	1,839.7	1,801.4	2,401.4

Forecast Methology

A.R.S. § 42-5304 requires the first \$1,800,000 of net revenue collected under this article be deposited into the Safe Drinking Water Program Fund. FY25 forecast includes an additional \$600k from the Municipal Water Tax due to Funding Issue #4.

AGENCY: Arizona Department of Environmental Quality **PROGRAM NAME:** Water Quality Program **FUND AND NUMBER:** Water Quality Fee Fund (4100)

REVENUES

#4339 Other Fees & Charges for Services

Included in this category are the Aquifer Protection Permit (APP) Solid Waste Plan Review Fee (A.R.S. § 49-203, 241, 242), and the Pesticide General Permit (PGP) Areawide (A.R.S. § 49-255.01).

#4400 Other Permits and Other Fees

Revenues consist of monies appropriated by the legislature and fees received from technical reviews of permit applications for Aquifer Protection Permits (APP), Reclaimed Water permits and Arizona Pollutant Discharge Elimination System (AZPDES) permits, annual fees for APP and AZPDES permits, operator certification fees, fees for engineering review of drinking water facilities, onsite wastewater systems and sewage collection systems, and drywell registration fees. This fund was established by A.R.S. § 49-210.

#4631 Treasurer's Interest Income

The State Treasurer invests and divests monies in the fund as provided by A.R.S. § 35-313. Interest earned on these investments is credited to the fund.

#4901 Operating Transfer In

State of Arizona House of Representatives Fifty-Sixth Legislature Second Regular Session 2023 Chapter 133 House Bill 1720, Section 33 Appropriates the transfer of \$9.5M from General Fund to Water Quality Fee Fund

Methodology Used In Projections

The revenue projections are based historical revenues and adjustments for known economic and/or market conditions.

\$10,015,742

\$11,840

\$9,500,000

\$19,538,582

\$11,000

31 of 555

AGENCY: Arizona Department of Environmental Quality **PROGRAM NAME:** Water Quality Program **FUND AND NUMBER:** Water Quality Fee Fund (4100)

REVENUES

#4339 Other Fees & Charges for Services

Included in this category are the Aquifer Protection Permit (APP) Solid Waste Plan Review Fee (A.R.S. § 49-203, 241, 242), and the Pesticide General Permit (PGP) Areawide (A.R.S. § 49-255.01).

#4400 Other Permits and Other Fees

Revenues consist of monies appropriated by the legislature and fees received from technical reviews of permit applications for Aquifer Protection Permits (APP), Reclaimed Water permits and Arizona Pollutant Discharge Elimination System (AZPDES) permits, annual fees for APP and AZPDES permits, operator certification fees, fees for engineering review of drinking water facilities, onsite wastewater systems and sewage collection systems, and drywell registration fees. This fund was established by A.R.S. § 49-210.

#4631 Treasurer's Interest Income

The State Treasurer invests and divests monies in the fund as provided by A.R.S. § 35-313. Interest earned on these investments is credited to the fund.

Methodology Used In Projections

The revenue projections are based historical revenues and adjustments for known economic and/or market conditions.

\$10,015,742

\$11,000

\$11,840

\$10,038,582

AGENCY: Arizona Department of Environmental Quality **PROGRAM NAME:** Water Quality Program **FUND AND NUMBER:** Safe Drinking Water Fund (4150)

REVENUES

\$1,800,000

\$1,800,000

#4199 Miscellaneous Taxes

In addition to fees, federal monies, and other non-appropriated sources, prior to FY 2018, the Safe Drinking Water Program (SDWP) was funded from the Emissions Inspection Fund. Laws 2017, Chapter 308 modifies A.R.S. §42-5304 and requires ADOR to direct the first \$1,800,000 of Public Water System (PWS) tax revenue to the new appropriated Safe Drinking Water Program Fund in order to shift program funding to a more appropriate source. Prior to this change, all PWS monies were deposited into the Water Quality Assurance Revolving Fund. Pursuant to A.R.S. § 42-5302, the PWS tax (*\$.65 per 1,000 gallons*) is levied directly on the entities that operate public water systems.

Methodology Used In Projections

A.R.S. § 42-5304 requires the first \$1,800,000 of net revenue collected under this article be deposited into the Safe Drinking Water Program Fund.

AGENCY: Arizona Department of Environmental Quality **PROGRAM NAME:** Water Quality Program **FUND AND NUMBER:** Safe Drinking Water Fund (4150)

REVENUES

#4199 Miscellaneous Taxes

In addition to fees, federal monies, and other non-appropriated sources, prior to FY 2018, the Safe Drinking Water Program (SDWP) was funded from the Emissions Inspection Fund. Laws 2017, Chapter 308 modifies A.R.S. §42-5304 and requires ADOR to direct the first \$1,800,000 of Public Water System (PWS) tax revenue to the new appropriated Safe Drinking Water Program Fund in order to shift program funding to a more appropriate source. Prior to this change, all PWS monies were deposited into the Water Quality Assurance Revolving Fund. Pursuant to A.R.S. § 42-5302, the PWS tax (\$.65 per 1.000 gallons) is levied directly on the entities that operate public water systems.

Through Funding Issue #4, ADEQ requests to remove the \$1.8M tax revenue cap set by A.R.S. §42-5304, increasing revenue by \$600,000.

#4631 Treasurer's Interest Income

The State Treasurer invests and divests monies in the fund as provided by A.R.S. § 35-313. Interest earned on these investments is credited to the fund (A.R.S. § 49-282 (D)).

Methodology Used In Projections

A.R.S. § 42-5304 requires the first \$1,800,000 of net revenue collected under this article be deposited into the Safe Drinking Water Program Fund.

\$2,401,400

\$1.400

\$2,400,000

Revenue Schedule

Agency:		Department of Environmental Quality			
Fund: E	EV9000	Indirect Cost Recovery Fund			
AFIS Code		Category of Receipt and Description	FY 2023 Actuals	FY 2024 Estimate	FY 2025 Request
4339	Other Fe	ees & Charges for Services	48.1	59.6	59.6
4372	Publicat	ons & Reproductions	8.5	-	-
4901	Operatir	g Transfers In	17,549.3	20,180.9	30,599.4
4902	Indirect	Cost Transfers In	30.0	30.0	30.0
4911	Federal	Transfers In	10.0	-	-
		Indirect Cost Recovery Fund Total:	17,646.0	20,270.5	30,689.0

Forecast Methology

Projections for revenues are based upon estimated personnel costs, employee related expenses, and professional & outside services for the fiscal year. FY25 forecast includes an additional \$14.5M transfer from the General Fund due to Funding Issue #1.

AGENCY: Arizona Department of Environmental Quality PROGRAM NAME: Support FUND AND NUMBER: Indirect Cost Recovery Fund (9000)

REVENUES

\$20,270,447

#4339 Other Fees & Charges for Services

Copying fees for public records.

#4901 Indirect Cost Collections

Indirect costs include administrative personnel support and overhead. Overhead can include telephone costs, rent, postage, copy services, telephone equipment, and DOA data center expenses. The revenue in the Agency Revenue Report is composed of cash transferred from the Agency's federally funded accounts into the Indirect Cost Fund. The portion of indirect costs paid by the Agency's other accounts is transferred the Indirect Cost Fund, not as revenue, so AFIS, and thus the OSPB do not state it as revenue.

#4902 Indirect Cost Transfers In

Western States indirect collections per ISA.

Methodology used in projections

Projections for revenues are based upon estimated personnel costs and employee related expenses for the fiscal year.

\$20,180,864

\$59,583

\$30,000

AGENCY: Arizona Department of Environmental Quality PROGRAM NAME: Support FUND AND NUMBER: Indirect Cost Recovery Fund (9000)

REVENUES	\$30,748,593
#4339 Other Fees & Charges for Services	\$59,583
Copying fees for public records.	
#4901 Indirect Cost Collections	\$16,159,010
Indirect costs include administrative personnel support and overhead. Or postage, copy services, telephone equipment, and DOA data center exp The revenue in the Agency Revenue Report is composed of cash transfe Agency's federally funded accounts into the Indirect Cost Fund	enses.

Agency's federally funded accounts into the Indirect Cost Fund.

The portion of indirect costs paid by the Agency's other accounts is transferred

the Indirect Cost Fund, not as revenue, so AFIS, and thus the OSPB do not state it as revenue.

#4901 Operating Transfers In

\$14,500,000

\$30,000

Per ADEQ's Funding Issue #1, ADEQ is requesting a \$14.5M ongoing appropriation of the General Fund transferred into the ADEQ Indirect Fund. Supplementing the Indirect Fund will allow it to cover those increased support expenses and reduce the burden on revenue-challenged programmatic funds.

#4902 Indirect Cost Transfers In

Western States indirect collections per ISA.

Methodology used in projections

Projections for revenues are based upon estimated personnel costs and employee related expenses for the fiscal year.

Agency:

Department of Environmental Quality

Fund: EV2000 Federal Grants Fund

Revenue from federal grants to be used as specified in the grant.

Cash Flow Summary	FY 2023 Actuals	FY 2024 Estimate	FY 2025 Request
Beginning Balance	·	0.0	0.0
Revenue (from Revenue Schedule)	19,527.8	35,456.6	35,456.6
Total Available	19,527.8	35,456.6	35,456.6
Total Appropriated Disbursements	-	-	-
Total Non-Appropriated Disbursements	19,527.8	35,456.6	35,456.6
Balance Forward to Next Year	0.0	0.0	0.0
Explanation for Negative Ending Balance(s):	N/A		

Appropriated Expenditure

FY 2023 FY 2024 **FY 2025 Expenditure Categories** Actuals Estimate Request **Personal Services** _ **Employee Related Expenditures** Professional & Outside Services Travel In-State Travel Out-Of-State Food Aid To Organizations & Individuals Other Operating Expenditures Equipment Capital Outlay **Capital Equipment** Non-Capital Equipment **Debt Service Cost Allocation & Indirect Costs** Transfers-Out **Appropriated Expenditure Sub-Total:** ---Non-Lapsing Authority from Prior Years (no entry for BY) Administrative Adjustments (no entry for BY) Capital Projects (Land, Bldgs, Improv) Appropriated 27th Pay Roll Legislative Fund Transfers **IT Project Transfers Residual Equity Transfer**

Agency:		Department of Environmental Quality			
Fund:	EV2000	Federal Grants Fund			
Trans	sfer Due to Fi	und Balance Cap	-	-	-
Prior Committed or Obligated Expenditures (no entry for AY)				-	-
Non-Appropriated 27th Pay Roll -			-	-	
Appropria	ited Expendi	ture Total:	-	-	-
Appropria	ted FTE		-	-	-

Expenditure Categories	FY 2023 Actuals	FY 2024 Estimate	FY 2025 Request
Personal Services	5,797.2	7,707.0	7,707.0
Employee Related Expenditures	2,154.6	2,949.8	2,949.8
Professional & Outside Services	5,331.5	17,591.6	17,591.6
Travel In-State	115.1	50.6	50.6
Travel Out-Of-State	26.4	64.2	64.2
Food	-	-	-
Aid To Organizations & Individuals	1,034.7	2,014.7	2,014.7
Other Operating Expenditures	344.8	479.6	479.6
Equipment	-	-	-
Capital Outlay	-	-	-
Capital Equipment	44.3	222.7	222.7
Non-Capital Equipment	32.8	12.3	12.3
Debt Service	-	-	-
Cost Allocation & Indirect Costs	3,578.3	4,196.1	4,196.1
Transfers-Out	165.8	168.0	168.0
Non-Appropriated Expenditure Sub-Total:	18,625.6	35,456.6	35,456.6
Non-Lapsing Authority from Prior Years (no entry for BY)	-	-	-
Administrative Adjustments (no entry for BY)	-	-	-
Capital Projects (Land, Bldgs, Improv)	-	-	-
Appropriated 27th Pay Roll	-	-	-
Legislative Fund Transfers	-	-	-
IT Project Transfers	-	-	-
Residual Equity Transfer	902.2	-	-
Transfer Due to Fund Balance Cap	-	-	-
Prior Committed or Obligated Expenditures (no entry for AY)	-	-	-
Non-Appropriated 27th Pay Roll	-	-	-
Appropriated Expenditure Total:	19,527.8	35,456.6	35,456.6
Appropriated FTE	87.6	96.9	96.9

Agency:

Department of Environmental Quality

Fund: EV2082 DEQ Emissions Inspection Fund

Revenue consists of vehicle registration fees, certificate issuance fees, and reimbursements from contractors. This fund supports the operations, testing, and administration of the vehicle inspections program.

Cash Flow Summary	FY 2023 Actuals	FY 2024 Estimate	FY 2025 Request
Beginning Balance	10,278.0	12,299.7	15,457.7
Revenue (from Revenue Schedule)	30,489.8	33,636.8	33,636.8
Total Available	40,767.8	45,936.5	49,094.5
Total Appropriated Disbursements	28,468.1	30,478.8	31,788.8
Total Non-Appropriated Disbursements	-	-	-
Balance Forward to Next Year	12,299.7	15,457.7	17,305.7
Explanation for Negative Ending Balance(s):	N/A		

Expenditure Categories	FY 2023 Actuals	FY 2024 Estimate	FY 2025 Request
Personal Services	1,285.2	1,725.2	1,725.2
Employee Related Expenditures	510.1	704.4	704.4
Professional & Outside Services	23,389.0	23,889.6	23,889.6
Travel In-State	24.6	2.0	2.0
Travel Out-Of-State	3.2	12.0	12.0
Food	-	-	-
Aid To Organizations & Individuals	1,234.6	1,512.1	1,512.1
Other Operating Expenditures	42.2	61.3	61.3
Equipment	-	-	-
Capital Outlay	-	-	-
Capital Equipment	-	-	-
Non-Capital Equipment	0.7	1.0	1.0
Debt Service	-	-	-
Cost Allocation & Indirect Costs	807.9	2,571.2	3,881.2
Transfers-Out	-	-	-
Appropriated Expenditure Sub-Total:	27,297.4	30,478.8	31,788.8
Non-Lapsing Authority from Prior Years (no entry for BY)	-	-	-
Administrative Adjustments (no entry for BY)	1,170.7	-	-
Capital Projects (Land, Bldgs, Improv)	-	-	-
Appropriated 27th Pay Roll	-	-	-
Legislative Fund Transfers	-	-	-
IT Project Transfers	-	-	-

Agency:		Department of Environmental Quality			
Fund:	EV2082	DEQ Emissions Inspection Fund			
Resi	dual Equity T	ransfer	-	-	-
Tran	sfer Due to F	und Balance Cap	-	-	-
Prior	Committed c	or Obligated Expenditures (no entry for AY)	-	-	-
Non-	Appropriated	27th Pay Roll	-	-	-
Appropria	ated Expend	iture Total:	28,468.1	30,478.8	31,788.8
Appropria	ated FTE		19.4	22.0	22.0

Expenditure Categories	FY 2023 Actuals	FY 2024 Estimate	FY 2025 Request
Personal Services	-	-	
Employee Related Expenditures	-	-	
Professional & Outside Services	-	-	
Travel In-State	-	-	
Travel Out-Of-State	-	-	
Food	-	-	
Aid To Organizations & Individuals	-	-	
Other Operating Expenditures	-	-	
Equipment	-	-	
Capital Outlay	-	-	
Capital Equipment	-	-	
Non-Capital Equipment	-	-	
Debt Service	-	-	
Cost Allocation & Indirect Costs	-	-	
Transfers-Out	-		
Non-Appropriated Expenditure Sub-Total:	-	-	
Non-Lapsing Authority from Prior Years (no entry for BY)	-	-	
Administrative Adjustments (no entry for BY)	-	-	
Capital Projects (Land, Bldgs, Improv)	-	-	
Appropriated 27th Pay Roll	-	-	
Legislative Fund Transfers	-	-	
IT Project Transfers	-	-	
Residual Equity Transfer	-	-	
Transfer Due to Fund Balance Cap	-	-	
Prior Committed or Obligated Expenditures (no entry for AY)	-	-	
Non-Appropriated 27th Pay Roll	-	-	
Appropriated Expenditure Total:	-	-	

Agency:

Department of Environmental Quality

Fund: EV2178 Hazardous Waste Management Fund

Revenues consist of fees from permit issuance, waste generation and disposal. This fund supports hazardous waste and pollution prevention program maintenance, compliance monitoring, investigation, and enforcement.

Cash Flow Summary	FY 2023 Actuals	FY 2024 Estimate	FY 2025 Request
Beginning Balance	895.3	1,023.9	1,221.6
Revenue (from Revenue Schedule)	1,736.1	2,137.1	2,137.1
Total Available	2,631.4	3,161.0	3,358.7
Total Appropriated Disbursements	1,607.5	1,939.4	2,124.0
Total Non-Appropriated Disbursements	-	-	-
Balance Forward to Next Year	1,023.9	1,221.6	1,234.7
Explanation for Negative Ending Balance(s):	N/A		

Expenditure Categories	FY 2023 Actuals	FY 2024 Estimate	FY 2025 Request
Personal Services	676.4	848.2	918.7
Employee Related Expenditures	262.7	325.4	353.9
Professional & Outside Services	180.0	374.8	430.2
Travel In-State	15.0	3.6	4.0
Travel Out-Of-State	1.4	5.1	5.9
Food	-	-	-
Aid To Organizations & Individuals	-	-	-
Other Operating Expenditures	96.7	19.4	22.3
Equipment	-	-	-
Capital Outlay	-	-	-
Capital Equipment	-	-	-
Non-Capital Equipment	1.5	-	-
Debt Service	-	-	-
Cost Allocation & Indirect Costs	290.0	362.9	389.0
Transfers-Out	82.9	-	-
Appropriated Expenditure Sub-Total:	1,606.6	1,939.4	2,124.0
Non-Lapsing Authority from Prior Years (no entry for BY)	-	-	-
Administrative Adjustments (no entry for BY)	0.9	-	-
Capital Projects (Land, Bldgs, Improv)	-	-	-
Appropriated 27th Pay Roll	-	-	-
Legislative Fund Transfers	-	-	-
IT Project Transfers	-	-	-

Agency:		Department of Environmental Quality			
Fund:	EV2178	Hazardous Waste Management Fund			
Resi	dual Equity T	ransfer	-	-	-
Tran	sfer Due to F	und Balance Cap	-	-	-
Prior	Committed o	r Obligated Expenditures (no entry for AY)	-	-	-
Non-	Appropriated	27th Pay Roll	-	-	-
Appropria	ated Expendi	iture Total:	1,607.5	1,939.4	2,124.0
Appropria	ated FTE		10.1	10.6	10.6

Expenditure Categories	FY 2023 Actuals	FY 2024 Estimate	FY 2025 Request
Personal Services	-	-	
Employee Related Expenditures	-	-	
Professional & Outside Services	-	-	
Travel In-State	-	-	
Travel Out-Of-State	-	-	
Food	-	-	
Aid To Organizations & Individuals	-	-	
Other Operating Expenditures	-	-	
Equipment	-	-	
Capital Outlay	-	-	
Capital Equipment	-	-	
Non-Capital Equipment	-	-	
Debt Service	-	-	
Cost Allocation & Indirect Costs	-	-	
Transfers-Out	-		
Non-Appropriated Expenditure Sub-Total:	-	-	
Non-Lapsing Authority from Prior Years (no entry for BY)	-	-	
Administrative Adjustments (no entry for BY)	-	-	
Capital Projects (Land, Bldgs, Improv)	-	-	
Appropriated 27th Pay Roll	-	-	
Legislative Fund Transfers	-	-	
IT Project Transfers	-	-	
Residual Equity Transfer	-	-	
Transfer Due to Fund Balance Cap	-	-	
Prior Committed or Obligated Expenditures (no entry for AY)	-	-	
Non-Appropriated 27th Pay Roll	-	-	
Appropriated Expenditure Total:	-	-	

Agency:

Department of Environmental Quality

Fund: EV2221 Water Quality Assurance Revolving Fund

Primary revenues consist of annual transfers from corporate income tax, fees and penalties. This fund supports hazardous substance remedial investigations, feasibility studies, risk assessments, and identifying and pursuing responsible parties

Cash Flow Summary	FY 2023 Actuals	FY 2024 Estimate	FY 2025 Request
Beginning Balance	9,255.6	9,306.7	7,030.8
Revenue (from Revenue Schedule)	17,797.1	16,972.7	18,000.0
Total Available	27,052.7	26,279.4	25,030.8
Total Appropriated Disbursements	-	-	-
Total Non-Appropriated Disbursements	17,746.0	19,248.6	19,248.6
Balance Forward to Next Year	9,306.7	7,030.8	5,782.2

N/A

Explanation for Negative Ending Balance(s):

Expenditure Categories	FY 2023 Actuals	FY 2024 Estimate	FY 2025 Request
Personal Services			-
Employee Related Expenditures	-	-	-
Professional & Outside Services	-	-	-
Travel In-State	-	-	-
Travel Out-Of-State	-	-	-
Food	-	-	-
Aid To Organizations & Individuals	-	-	-
Other Operating Expenditures	-	-	-
Equipment	-	-	-
Capital Outlay	-	-	-
Capital Equipment	-	-	-
Non-Capital Equipment	-	-	-
Debt Service	-	-	-
Cost Allocation & Indirect Costs	-	-	-
Transfers-Out	-	-	-
Appropriated Expenditure Sub-Total:	-	-	-
Non-Lapsing Authority from Prior Years (no entry for BY)	_	-	-
Administrative Adjustments (no entry for BY)	-	-	-
Capital Projects (Land, Bldgs, Improv)	-	-	-
Appropriated 27th Pay Roll	-	-	-
Legislative Fund Transfers	-	-	-
IT Project Transfers	-	-	-

Agency:		Department of Environmental Quality			
Fund:	EV2221	Water Quality Assurance Revolving Fund			
Resid	dual Equity T	ransfer	-	-	-
Trans	sfer Due to F	und Balance Cap	-	-	-
Prior	Committed of	r Obligated Expenditures (no entry for AY)	-	-	-
Non-	Appropriated	27th Pay Roll	-	-	-
Appropria	ated Expend	iture Total:	-	-	-
Appropria	ated FTE		-	-	-

Expenditure Categories	FY 2023 Actuals	FY 2024 Estimate	FY 2025 Request
Personal Services	3,168.9	3,655.1	3,655.1
Employee Related Expenditures	1,101.5	1,235.0	1,235.0
Professional & Outside Services	9,456.0	11,549.9	11,549.9
Travel In-State	15.2	10.8	10.8
Travel Out-Of-State	2.9	4.7	4.7
Food	-	-	-
Aid To Organizations & Individuals	-	-	-
Other Operating Expenditures	49.0	33.8	33.8
Equipment	-	-	-
Capital Outlay	-	-	-
Capital Equipment	414.3	-	-
Non-Capital Equipment	0.9	1.5	1.5
Debt Service	-	-	-
Cost Allocation & Indirect Costs	1,921.7	2,617.8	2,617.8
Transfers-Out	140.0	140.0	140.0
Non-Appropriated Expenditure Sub-Total:	16,270.3	19,248.6	19,248.6
Non-Lapsing Authority from Prior Years (no entry for BY)	-	-	-
Administrative Adjustments (no entry for BY)	-	-	-
Capital Projects (Land, Bldgs, Improv)	-	-	-
Appropriated 27th Pay Roll	-	-	-
Legislative Fund Transfers	-	-	-
IT Project Transfers	-	-	-
Residual Equity Transfer	1,475.7	-	-
Transfer Due to Fund Balance Cap	-	-	-
Prior Committed or Obligated Expenditures (no entry for AY)	-	-	-
Non-Appropriated 27th Pay Roll	-	-	-
Appropriated Expenditure Total:	17,746.0	19,248.6	19,248.6

Agency:		Department of Environmental Quality			
Fund:	EV2221	Water Quality Assurance Revolving Fund			
Non-Appro	opriated FTE	E	50.8	50.9	50.9

Agency:

Department of Environmental Quality

Fund: EV2226 Air Quality Fund

Revenues consist of fees collected from vehicle owners when registering a vehicle in the state. This fund is used for air quality research, experiments, and compliance, while monitoring and working to mitigate visible pollution.

Cash Flow Summary	FY 2023 Actuals	FY 2024 Estimate	FY 2025 Request
Beginning Balance	9,603.8	13,914.8	15,184.9
Revenue (from Revenue Schedule)	9,087.8	7,108.7	7,108.7
Total Available	18,691.6	21,023.5	22,293.6
Total Appropriated Disbursements	4,776.9	5,838.6	10,142.7
Total Non-Appropriated Disbursements	-	-	-
Balance Forward to Next Year	13,914.8	15,184.9	12,150.9
Explanation for Negative Ending Balance(s):	N/A		

Expenditure Categories	FY 2023 Actuals	FY 2024 Estimate	FY 2025 Request
Personal Services	2,095.5	2,675.1	3,045.6
Employee Related Expenditures	760.0	949.2	1,093.7
Professional & Outside Services	226.5	186.7	3,083.9
Travel In-State	80.9	22.2	60.2
Travel Out-Of-State	11.4	21.5	21.5
Food	-	-	-
Aid To Organizations & Individuals	70.5	463.2	906.8
Other Operating Expenditures	174.9	124.2	141.2
Equipment	-	-	-
Capital Outlay	-	-	-
Capital Equipment	77.3	35.0	35.0
Non-Capital Equipment	5.3	7.5	7.5
Debt Service	-	-	-
Cost Allocation & Indirect Costs	1,285.0	1,354.0	1,747.3
Transfers-Out	-	-	-
Appropriated Expenditure Sub-Total:	4,787.5	5,838.6	10,142.7
Non-Lapsing Authority from Prior Years (no entry for BY)	-	-	-
Administrative Adjustments (no entry for BY)	(10.6)	-	-
Capital Projects (Land, Bldgs, Improv)	-	-	-
Appropriated 27th Pay Roll	-	-	-
Legislative Fund Transfers	-	-	-
IT Project Transfers	-	-	-

Agency:		Department of Environmental Quality			
Fund:	EV2226	Air Quality Fund			
Resi	dual Equity T	ransfer	-	-	-
Tran	sfer Due to F	und Balance Cap	-	-	-
Prior	Committed c	r Obligated Expenditures (no entry for AY)	-	-	-
Non-	Appropriated	27th Pay Roll	-	-	-
Appropria	ated Expend	iture Total:	4,776.9	5,838.6	10,142.7
Appropria	ated FTE		33.7	32.9	32.9

Expenditure Categories	FY 2023 Actuals	FY 2024 Estimate	FY 2025 Request
Personal Services	-	-	
Employee Related Expenditures	-	-	
Professional & Outside Services	-	-	
Travel In-State	-	-	
Travel Out-Of-State	-	-	
Food	-	-	
Aid To Organizations & Individuals	-	-	
Other Operating Expenditures	-	-	
Equipment	-	-	
Capital Outlay	-	-	
Capital Equipment	-	-	
Non-Capital Equipment	-	-	
Debt Service	-	-	
Cost Allocation & Indirect Costs	-	-	
Transfers-Out	-	-	
Non-Appropriated Expenditure Sub-Total:	-	-	
Non-Lapsing Authority from Prior Years (no entry for BY)	-	-	
Administrative Adjustments (no entry for BY)	-	-	
Capital Projects (Land, Bldgs, Improv)	-	-	
Appropriated 27th Pay Roll	-	-	
Legislative Fund Transfers	-	-	
IT Project Transfers	-	-	
Residual Equity Transfer	-	-	
Transfer Due to Fund Balance Cap	-	-	
Prior Committed or Obligated Expenditures (no entry for AY)	-	-	
Non-Appropriated 27th Pay Roll	-	-	
Appropriated Expenditure Total:	-	-	

Agency:

Department of Environmental Quality

Fund: EV2271 Underground Storage Tank Revolving Fund

Revenue consists of a portion of the excise tax on regulated petroleum products. This fund supports corrective and non corrective actions, fund administration, loans, and UST grant program administration.

Cash Flow Summary	FY 2023 Actuals	FY 2024 Estimate	FY 2025 Request
Beginning Balance	30,340.0	28,611.2	15,519.7
Revenue (from Revenue Schedule)	38,909.4	36,974.9	36,974.9
Total Available	69,249.4	65,586.1	52,494.6
Total Appropriated Disbursements	-	-	-
Total Non-Appropriated Disbursements	40,638.2	50,066.4	50,066.4
Balance Forward to Next Year	28,611.2	15,519.7	2,428.2

N/A

Explanation for Negative Ending Balance(s):

Expenditure Categories	FY 2023 Actuals	FY 2024 Estimate	FY 2025 Request
Personal Services	-	-	_
Employee Related Expenditures	-	-	-
Professional & Outside Services	-	-	-
Travel In-State	-	-	-
Travel Out-Of-State	-	-	-
Food	-	-	-
Aid To Organizations & Individuals	-	-	-
Other Operating Expenditures	-	-	-
Equipment	-	-	-
Capital Outlay	-	-	-
Capital Equipment	-	-	-
Non-Capital Equipment	-	-	-
Debt Service	-	-	-
Cost Allocation & Indirect Costs	-	-	-
Transfers-Out	-	-	-
Appropriated Expenditure Sub-Total:	-	-	-
Non-Lapsing Authority from Prior Years (no entry for BY)	-	-	-
Administrative Adjustments (no entry for BY)	-	-	-
Capital Projects (Land, Bldgs, Improv)	-	-	-
Appropriated 27th Pay Roll	-	-	-
Legislative Fund Transfers	-	-	-
IT Project Transfers	-	-	-

Agency:		Department of Environmental Quality			
Fund:	EV2271	Underground Storage Tank Revolving Fund			
Resi	dual Equity T	ransfer	-	-	-
Tran	sfer Due to F	und Balance Cap	-	-	-
Prior	Committed c	r Obligated Expenditures (no entry for AY)	-	-	-
Non-	Appropriated	27th Pay Roll	-	-	-
Appropria	ated Expend	iture Total:	-	-	-
Appropria	ated FTE		-	-	-

Expenditure Categories	FY 2023 Actuals	FY 2024 Estimate	FY 2025 Request
Personal Services	4,140.2	5,730.3	5,730.3
Employee Related Expenditures	1,596.7	2,199.6	2,199.6
Professional & Outside Services	9,692.7	9,563.7	9,563.7
Travel In-State	84.6	14.9	14.9
Travel Out-Of-State	2.5	1.7	1.7
Food	-	-	-
Aid To Organizations & Individuals	15,997.9	21,600.0	21,600.0
Other Operating Expenditures	2,415.1	6,484.8	6,484.8
Equipment	-	-	-
Capital Outlay	-	-	-
Capital Equipment	108.2	-	-
Non-Capital Equipment	360.5	86.5	86.5
Debt Service	-	-	-
Cost Allocation & Indirect Costs	4,797.3	4,262.9	4,262.9
Transfers-Out	24.4	122.0	122.0
Non-Appropriated Expenditure Sub-Total:	39,220.2	50,066.4	50,066.4
Non-Lapsing Authority from Prior Years (no entry for BY)		-	-
Administrative Adjustments (no entry for BY)	-	-	-
Capital Projects (Land, Bldgs, Improv)	-	-	-
Appropriated 27th Pay Roll	-	-	-
Legislative Fund Transfers	-	-	
IT Project Transfers	-	-	
Residual Equity Transfer	1,418.0	-	-
Transfer Due to Fund Balance Cap	-	-	
Prior Committed or Obligated Expenditures (no entry for AY)	-	-	
Non-Appropriated 27th Pay Roll	-	-	
Appropriated Expenditure Total:	40,638.2	50,066.4	50,066.4

Agency:		Department of Environmental Quality			
Fund:	EV2271	Underground Storage Tank Revolving Fund			
Non-Appr	opriated FTE	E	65.4	76.2	76.2

Agency: Department of Environmental Quality

Fund: EV2289 Recycling Fund

Revenues consist of landfill and disposal fees. This fund provides grants and contracts for litter control, recycling and source reduction. As well as supports research, source reduction studies and implementation of recommendations regarding recycling

Cash Flow Summary	FY 2023 Actuals	FY 2024 Estimate	FY 2025 Request
Beginning Balance	2,070.5	2,535.9	1,627.6
Revenue (from Revenue Schedule)	2,760.8	3,607.6	2,607.6
Total Available	4,831.3	6,143.5	4,235.2
Total Appropriated Disbursements	2,295.3	4,515.9	4,515.9
Total Non-Appropriated Disbursements	-	-	-
Balance Forward to Next Year	2,535.9	1,627.6	(280.7)

Explanation for Negative Ending Balance(s):

ADEQ will limit Recycling Fund expenses in FY 2025 to ensure no deficit balance occurs via internal budget controls and monthly expense reporting reviews. In FY25, ADEQ intends to shift Solid Waste expenses off of the Recycling Fund (2289) and back onto the Solid Waste Fee Fund (3110). Additionally through Funding Issue #1, splitfunded support staff costs will be completely removed from the Recycling Fund; along with an Indirect Collections reduction, further decreasing expenses on the Reycling Fund. This budget allocation is only intended to be released to core programs if sufficient revenue is available.

Expenditure Categories	FY 2023 Actuals	FY 2024 Estimate	FY 2025 Request
Personal Services	612.2	1,346.5	296.2
Employee Related Expenditures	249.6	549.1	139.5
Professional & Outside Services	18.7	45.8	45.8
Travel In-State	0.1	0.3	0.3
Travel Out-Of-State	-	-	-
Food	-	-	-
Aid To Organizations & Individuals	-	1,000.0	3,000.0
Other Operating Expenditures	0.3	869.6	869.6
Equipment	-	-	-
Capital Outlay	-	-	-
Capital Equipment	-	-	-
Non-Capital Equipment	-	-	-
Debt Service	-	-	-
Cost Allocation & Indirect Costs	387.8	704.6	164.5
Transfers-Out	1,000.0	-	-

Agency: Department of Environmental Quality

Fund: EV2289 Recycling Fund

Appropriated Expenditure Sub-Total:	2,268.8	4,515.9	4,515.9
Non-Lapsing Authority from Prior Years (no entry for BY)	-	-	-
Administrative Adjustments (no entry for BY)	26.5	-	-
Capital Projects (Land, Bldgs, Improv)	-	-	
Appropriated 27th Pay Roll	-	-	-
Legislative Fund Transfers	-	-	-
IT Project Transfers	-	-	-
Residual Equity Transfer	-	-	-
Transfer Due to Fund Balance Cap	-	-	
Prior Committed or Obligated Expenditures (no entry for AY)	-	-	
Non-Appropriated 27th Pay Roll	-	-	-
ropriated Expenditure Total:	2,295.3	4,515.9	4,515.9
ropriated FTE	9.4	17.5	17.5

Expenditure Categories	FY 2023 Actuals	FY 2024 Estimate	FY 2025 Request
Personal Services	-	-	
Employee Related Expenditures	-	-	-
Professional & Outside Services	-	-	-
Travel In-State	-	-	-
Travel Out-Of-State	-	-	-
Food	-	-	-
Aid To Organizations & Individuals	-	-	-
Other Operating Expenditures	-	-	-
Equipment	-	-	-
Capital Outlay	-	-	-
Capital Equipment	-	-	-
Non-Capital Equipment	-	-	-
Debt Service	-	-	-
Cost Allocation & Indirect Costs	-	-	-
Transfers-Out			
Non-Appropriated Expenditure Sub-Total:	-	-	-
Non-Lapsing Authority from Prior Years (no entry for BY)	-	-	-
Administrative Adjustments (no entry for BY)	-	-	-
Capital Projects (Land, Bldgs, Improv)	-	-	-
Appropriated 27th Pay Roll	-	-	-

Agency:		Department of Environmental Quality			
Fund:	EV2289	Recycling Fund			
Legis	lative Fund T	ransfers	-	-	-
IT Pro	oject Transfe	rs	-	-	-
Resid	lual Equity T	ransfer	-	-	-
Trans	fer Due to F	und Balance Cap	-	-	-
Prior	Committed o	r Obligated Expenditures (no entry for AY)	-	-	-
Non-/	Appropriated	27th Pay Roll	-	-	-
Non-Appro	opriated Exp	penditure Total:	-	-	-
Non-Appro	opriated FTE	E	-	-	-

STATE OF ARIZONA SOURCE AND USES JUSTIFICATION Fiscal Year 2025

AGENCY: Arizona Department of Environmental Quality **PROGRAM NAME:** Waste Programs **FUND AND NUMBER:** Recycling Fund (2289)

SOURCE AND USES

Justification

ADEQ will limit Recycling Fund expenses in FY 2025 to ensure no deficit balance occurs via internal budget controls and monthly expense reporting reviews. In FY25, ADEQ intends to shift Solid Waste expenses off of the Recycling Fund (2289) and back onto the Solid Waste Fee Fund (3110). Additionally through Funding Issue #1, split-funded support staff costs will be completely removed from the Recycling Fund; along with an Indirect Collections reduction, further decreasing expenses on the Reycling Fund. This budget allocation is only intended to be released to core programs if sufficient revenue is available.

Agency: Department of Environmental Quality

Fund: EV2308 Monitoring Assistance Fund

Revenues in the fund consist of fees from public water systems for the collection, transportation, and analysis of water samples. This fund provides for monitoring of drinking water contaminants.

Cash Flow Summary	FY 2023 Actuals	FY 2024 Estimate	FY 2025 Request
Beginning Balance	446.0	775.1	850.5
Revenue (from Revenue Schedule)	1,012.5	934.1	934.1
Total Available	1,458.5	1,709.2	1,784.6
Total Appropriated Disbursements	-	-	-
Total Non-Appropriated Disbursements	683.3	858.7	858.7
Balance Forward to Next Year	775.1	850.5	925.9

N/A

Explanation for Negative Ending Balance(s):

Expenditure Categories	FY 2023 Actuals	FY 2024 Estimate	FY 2025 Request
Personal Services			-
Employee Related Expenditures	-	-	-
Professional & Outside Services	-	-	-
Travel In-State	-	-	-
Travel Out-Of-State	-	-	-
Food	-	-	-
Aid To Organizations & Individuals	-	-	-
Other Operating Expenditures	-	-	-
Equipment	-	-	-
Capital Outlay	-	-	-
Capital Equipment	-	-	-
Non-Capital Equipment	-	-	-
Debt Service	-	-	-
Cost Allocation & Indirect Costs	-	-	-
Transfers-Out	-	-	-
Appropriated Expenditure Sub-Total:	-	-	-
Non-Lapsing Authority from Prior Years (no entry for BY)	-	-	-
Administrative Adjustments (no entry for BY)	-	-	-
Capital Projects (Land, Bldgs, Improv)	-	-	-
Appropriated 27th Pay Roll	-	-	-
Legislative Fund Transfers	-	-	-
IT Project Transfers	-	-	-

Agency:		Department of Environmental Quality			
Fund:	EV2308	Monitoring Assistance Fund			
Resid	dual Equity Ti	ransfer	-	-	-
Trans	sfer Due to Fi	und Balance Cap	-	-	-
Prior	Committed o	r Obligated Expenditures (no entry for AY)	-	-	-
Non-	Appropriated	27th Pay Roll	-	-	-
Appropria	ted Expendi	ture Total:	-	-	-
Appropria	ted FTE		-	-	-

Expenditure Categories	FY 2023 Actuals	FY 2024 Estimate	FY 2025 Request
Personal Services	52.7	34.4	34.4
Employee Related Expenditures	20.5	14.5	14.5
Professional & Outside Services	387.4	740.0	740.0
Travel In-State	-	-	-
Travel Out-Of-State	-	-	-
Food	-	-	-
Aid To Organizations & Individuals	-	-	-
Other Operating Expenditures	-	-	-
Equipment	-	-	-
Capital Outlay	-	-	-
Capital Equipment	-	-	-
Non-Capital Equipment	-	-	-
Debt Service	-	-	-
Cost Allocation & Indirect Costs	32.9	69.8	69.8
Transfers-Out	-	-	-
Non-Appropriated Expenditure Sub-Total:	493.5	858.7	858.7
Non-Lapsing Authority from Prior Years (no entry for BY)	-	-	
Administrative Adjustments (no entry for BY)	-	-	-
Capital Projects (Land, Bldgs, Improv)	-	-	
Appropriated 27th Pay Roll	-	-	-
Legislative Fund Transfers	-	-	
IT Project Transfers	-	-	
Residual Equity Transfer	189.8	-	-
Transfer Due to Fund Balance Cap	-	-	
Prior Committed or Obligated Expenditures (no entry for AY)	-	-	-
Non-Appropriated 27th Pay Roll	-	-	-
Appropriated Expenditure Total:	683.3	858.7	858.7

Agency:		Department of Environmental Quality			
Fund:	EV2308	Monitoring Assistance Fund			
Non-Appro	opriated FTE	1	0.8	0.4	0.4

Agency: Department of Environmental Quality

Fund: EV2328 Permit Administration Fund

Revenues consist of air permit fees. This fund supports the implementation of air quality provisions related to inspection, permitting, and compliance in accordance with Title V of the Clean Air Act.

Cash Flow Summary	FY 2023 Actuals	FY 2024 Estimate	FY 2025 Request
Beginning Balance	3,951.3	5,504.1	3,740.0
Revenue (from Revenue Schedule)	5,975.4	5,492.7	5,492.7
Total Available	9,926.7	10,996.8	9,232.7
Total Appropriated Disbursements	4,422.7	7,256.8	7,256.8
Total Non-Appropriated Disbursements	-	-	-
Balance Forward to Next Year	5,504.1	3,740.0	1,975.9
Explanation for Negative Ending Balance(s):	N/A		

Explanation for Negative Ending Balance(s):

Expenditure Categories	FY 2023 Actuals	FY 2024 Estimate	FY 2025 Request
Personal Services	2,041.7	3,050.4	3,050.4
Employee Related Expenditures	756.2	1,152.6	1,152.6
Professional & Outside Services	118.7	308.5	308.5
Travel In-State	89.5	71.7	71.7
Travel Out-Of-State	10.9	25.0	25.0
Food	-	-	-
Aid To Organizations & Individuals	-	-	-
Other Operating Expenditures	155.3	1,038.5	1,038.5
Equipment	-	-	-
Capital Outlay	-	-	-
Capital Equipment	3.0	14.0	14.0
Non-Capital Equipment	4.6	19.4	19.4
Debt Service	-	-	-
Cost Allocation & Indirect Costs	1,259.1	1,576.7	1,576.7
Transfers-Out	-	-	-
Appropriated Expenditure Sub-Total:	4,439.0	7,256.8	7,256.8
Non-Lapsing Authority from Prior Years (no entry for BY)	-	-	-
Administrative Adjustments (no entry for BY)	(16.3)	-	-
Capital Projects (Land, Bldgs, Improv)	-	-	-
Appropriated 27th Pay Roll	-	-	-
Legislative Fund Transfers	-	-	-
IT Project Transfers	-	-	-

Agency:		Department of Environmental Quality			
Fund:	EV2328	Permit Administration Fund			
Resi	dual Equity T	ransfer	-	-	-
Tran	sfer Due to F	und Balance Cap	-	-	-
Prior	Committed c	or Obligated Expenditures (no entry for AY)	-	-	-
Non-	Appropriated	27th Pay Roll	-	-	-
Appropria	ated Expend	iture Total:	4,422.7	7,256.8	7,256.8
Appropria	ated FTE		30.2	37.1	37.1

Expenditure Categories	FY 2023 Actuals	FY 2024 Estimate	FY 2025 Request
Personal Services	-	-	
Employee Related Expenditures	-	-	
Professional & Outside Services	-	-	
Travel In-State	-	-	
Travel Out-Of-State	-	-	
Food	-	-	
Aid To Organizations & Individuals	-	-	
Other Operating Expenditures	-	-	
Equipment	-	-	
Capital Outlay	-	-	
Capital Equipment	-	-	
Non-Capital Equipment	-	-	
Debt Service	-	-	
Cost Allocation & Indirect Costs	-	-	
Transfers-Out	-		
Non-Appropriated Expenditure Sub-Total:	-	-	
Non-Lapsing Authority from Prior Years (no entry for BY)	-	-	
Administrative Adjustments (no entry for BY)	-	-	
Capital Projects (Land, Bldgs, Improv)	-	-	
Appropriated 27th Pay Roll	-	-	
Legislative Fund Transfers	-	-	
IT Project Transfers	-	-	
Residual Equity Transfer	-	-	
Transfer Due to Fund Balance Cap	-	-	
Prior Committed or Obligated Expenditures (no entry for AY)	-	-	
Non-Appropriated 27th Pay Roll	-	-	
Appropriated Expenditure Total:	-	-	

Agency:

Department of Environmental Quality

Fund: EV2365 Voluntary Vehicle Repair & Retrofit Program Fund

Revenues consist of registration fees for diesel vehicles. This fund supports the administration of voluntary vehicle repair and retrofit programs to provide quantifiable emissions reductions.

Cash Flow Summary	FY 2023 Actuals	FY 2024 Estimate	FY 2025 Request
Beginning Balance	1,886.7	352.9	270.4
Revenue (from Revenue Schedule)	1,436.0	1,548.7	1,548.7
Total Available	3,322.8	1,901.6	1,819.1
Total Appropriated Disbursements	5.5	-	-
Total Non-Appropriated Disbursements	2,964.4	1,631.2	1,631.2
Balance Forward to Next Year	352.9	270.4	187.9

N/A

Explanation for Negative Ending Balance(s):

Expenditure Categories	FY 2023 Actuals	FY 2024 Estimate	FY 2025 Request
Personal Services	-		-
Employee Related Expenditures	-	-	-
Professional & Outside Services	-	-	-
Travel In-State	-	-	-
Travel Out-Of-State	-	-	-
Food	-	-	-
Aid To Organizations & Individuals	-	-	-
Other Operating Expenditures	-	-	-
Equipment	-	-	-
Capital Outlay	-	-	-
Capital Equipment	-	-	-
Non-Capital Equipment	-	-	-
Debt Service	-	-	-
Cost Allocation & Indirect Costs	-	-	-
Transfers-Out	-	-	-
Appropriated Expenditure Sub-Total:	-	-	-
Non-Lapsing Authority from Prior Years (no entry for BY)	_	-	-
Administrative Adjustments (no entry for BY)	5.5	-	-
Capital Projects (Land, Bldgs, Improv)	-	-	-
Appropriated 27th Pay Roll	-	-	-
Legislative Fund Transfers	-	-	-
IT Project Transfers	-	-	-

Agency:		Department of Environmental Quality			
Fund:	EV2365	Voluntary Vehicle Repair & Retrofit Progra	m Fund		
Resi	dual Equity T	ransfer	-	-	-
Tran	sfer Due to F	und Balance Cap	-	-	-
Prior	Committed c	or Obligated Expenditures (no entry for AY)	-	-	-
Non-	Appropriated	27th Pay Roll	-	-	-
Appropria	ated Expend	iture Total:	5.5	-	-
Appropria	ated FTE		-	-	-

Expenditure Categories	FY 2023 Actuals	FY 2024 Estimate	FY 2025 Request
Personal Services	-	-	-
Employee Related Expenditures	-	-	-
Professional & Outside Services	2,714.5	1,524.5	1,524.5
Travel In-State	-	-	-
Travel Out-Of-State	-	-	-
Food	-	-	-
Aid To Organizations & Individuals	-	-	-
Other Operating Expenditures	-	-	-
Equipment	-	-	-
Capital Outlay	-	-	-
Capital Equipment	-	-	-
Non-Capital Equipment	-	-	-
Debt Service	-	-	-
Cost Allocation & Indirect Costs	-	106.7	106.7
Transfers-Out	-	-	-
Non-Appropriated Expenditure Sub-Total:	2,714.5	1,631.2	1,631.2
Non-Lapsing Authority from Prior Years (no entry for BY)	-	-	-
Administrative Adjustments (no entry for BY)	-	-	-
Capital Projects (Land, Bldgs, Improv)	-	-	-
Appropriated 27th Pay Roll	-	-	-
Legislative Fund Transfers	-	-	-
IT Project Transfers	-	-	-
Residual Equity Transfer	249.9	-	-
Transfer Due to Fund Balance Cap	-	-	-
Prior Committed or Obligated Expenditures (no entry for AY)	-	-	-
Non-Appropriated 27th Pay Roll	-	-	-
Appropriated Expenditure Total:	2,964.4	1,631.2	1,631.2

Agency: Department of Environmental Quality

Fund: EV2449 Employee Recognition Fund

This fund receives monies through gifts and donations from public and private entities and is used to conduct ADEQ's employee recognition program.

Cash Flow Summary	FY 2023 Actuals	FY 2024 Estimate	FY 2025 Request
Beginning Balance	1.2	1.8	2.4
Revenue (from Revenue Schedule)	2.0	2.0	2.0
Total Available	3.2	3.8	4.4
Total Appropriated Disbursements	-	-	-
Total Non-Appropriated Disbursements	1.3	1.4	1.4
Balance Forward to Next Year	1.8	2.4	3.0

N/A

Explanation for Negative Ending Balance(s):

Expenditure Categories	FY 2023 Actuals	FY 2024 Estimate	FY 2025 Request
Personal Services	-	-	-
Employee Related Expenditures	-	-	-
Professional & Outside Services	-	-	-
Travel In-State	-	-	-
Travel Out-Of-State	-	-	-
Food	-	-	-
Aid To Organizations & Individuals	-	-	-
Other Operating Expenditures	-	-	-
Equipment	-	-	-
Capital Outlay	-	-	-
Capital Equipment	-	-	-
Non-Capital Equipment	-	-	-
Debt Service	-	-	-
Cost Allocation & Indirect Costs	-	-	-
Transfers-Out	-	-	-
Appropriated Expenditure Sub-Total:	-	-	-
Non-Lapsing Authority from Prior Years (no entry for BY)	-	-	-
Administrative Adjustments (no entry for BY)	-	-	-
Capital Projects (Land, Bldgs, Improv)	-	-	-
Appropriated 27th Pay Roll	-	-	-
Legislative Fund Transfers	-	-	-
IT Project Transfers	-	-	-

Agency:		Department of Environmental Quality			
Fund:	EV2449	Employee Recognition Fund			
Resid	dual Equity T	ransfer	-	-	-
Trans	sfer Due to F	und Balance Cap	-	-	-
Prior	Committed o	r Obligated Expenditures (no entry for AY)	-	-	-
Non-	Appropriated	27th Pay Roll	-	-	-
Appropria	ted Expendi	ture Total:	-	-	-
Appropria	ted FTE		-	-	-

Expenditure Categories	FY 2023 Actuals	FY 2024 Estimate	FY 2025 Request
Personal Services	-	-	-
Employee Related Expenditures	-	-	-
Professional & Outside Services	-	-	-
Travel In-State	-	-	-
Travel Out-Of-State	-	-	-
Food	-	-	-
Aid To Organizations & Individuals	-	-	-
Other Operating Expenditures	1.3	1.4	1.4
Equipment	-	-	-
Capital Outlay	-	-	-
Capital Equipment	-	-	-
Non-Capital Equipment	-	-	-
Debt Service	-	-	-
Cost Allocation & Indirect Costs	-	-	-
Transfers-Out	-	-	-
Non-Appropriated Expenditure Sub-Total:	1.3	1.4	1.4
Non-Lapsing Authority from Prior Years (no entry for BY)	-	-	-
Administrative Adjustments (no entry for BY)	-	-	-
Capital Projects (Land, Bldgs, Improv)	-	-	-
Appropriated 27th Pay Roll	-	-	-
Legislative Fund Transfers	-	-	-
IT Project Transfers	-	-	-
Residual Equity Transfer	-	-	-
Transfer Due to Fund Balance Cap	-	-	-
Prior Committed or Obligated Expenditures (no entry for AY)	-	-	-
Non-Appropriated 27th Pay Roll	-	-	-
-Appropriated Expenditure Total:	1.3	1.4	1.4

Agency:

Department of Environmental Quality

Fund: EV2500 IGA and ISA Fund

This fund was established for state agencies as a clearing account to properly account for, control, and report receipts and disbursements associated with intergovernmental and interagency service agreements, which are not reported in other funds.

Cash Flow Summary	FY 2023 Actuals	FY 2024 Estimate	FY 2025 Request
Beginning Balance	-	0.0	0.0
Revenue (from Revenue Schedule)	5,627.5	1,584.6	1,584.6
Total Available	5,627.5	1,584.6	1,584.6
Total Appropriated Disbursements	-	-	-
Total Non-Appropriated Disbursements	5,627.5	1,584.6	1,584.6
Balance Forward to Next Year	0.0	0.0	0.0

N/A

Explanation for Negative Ending Balance(s):

Expenditure Categories	FY 2023 Actuals	FY 2024 Estimate	FY 2025 Request
Personal Services	-		-
Employee Related Expenditures	-	-	-
Professional & Outside Services	-	-	-
Travel In-State	-	-	-
Travel Out-Of-State	-	-	-
Food	-	-	-
Aid To Organizations & Individuals	-	-	-
Other Operating Expenditures	-	-	-
Equipment	-	-	-
Capital Outlay	-	-	-
Capital Equipment	-	-	-
Non-Capital Equipment	-	-	-
Debt Service	-	-	-
Cost Allocation & Indirect Costs	-	-	-
Transfers-Out	-	-	-
Appropriated Expenditure Sub-Total:	-	-	-
Non-Lapsing Authority from Prior Years (no entry for BY)	-	-	-
Administrative Adjustments (no entry for BY)	-	-	-
Capital Projects (Land, Bldgs, Improv)	-	-	-
Appropriated 27th Pay Roll	-	-	-
Legislative Fund Transfers	-	-	-
IT Project Transfers	-	-	-

Agency:		Department of Environmental Quality			
Fund:	EV2500	IGA and ISA Fund			
Resid	dual Equity T	ransfer	_	-	-
Trans	Transfer Due to Fund Balance Cap				-
Prior Committed or Obligated Expenditures (no entry for AY) -			-	-	
Non-	Non-Appropriated 27th Pay Roll			-	
Appropriated Expenditure Total:				-	
Appropria	ted FTE		-	-	-

	FY 2023	FY 2024	FY 2025
Expenditure Categories	Actuals	Estimate	Request
Personal Services	1,574.7	185.3	185.3
Employee Related Expenditures	585.0	72.8	72.8
Professional & Outside Services	1,973.5	1,030.4	1,030.4
Travel In-State	29.6	-	-
Travel Out-Of-State	15.6	47.1	47.1
Food	-	-	-
Aid To Organizations & Individuals	24.2	100.0	100.0
Other Operating Expenditures	18.7	16.8	16.8
Equipment	-	-	-
Capital Outlay	-	-	-
Capital Equipment	-	-	-
Non-Capital Equipment	3.2	-	-
Debt Service	-	-	-
Cost Allocation & Indirect Costs	858.9	102.2	102.2
Transfers-Out	30.0	30.0	30.0
Non-Appropriated Expenditure Sub-Total:	5,113.3	1,584.6	1,584.6
Non-Lapsing Authority from Prior Years (no entry for BY)	-	-	
Administrative Adjustments (no entry for BY)	-	-	
Capital Projects (Land, Bldgs, Improv)	-	-	
Appropriated 27th Pay Roll	-	-	
Legislative Fund Transfers	-	-	
IT Project Transfers	-	-	
Residual Equity Transfer	514.2	-	
Transfer Due to Fund Balance Cap	-	-	
Prior Committed or Obligated Expenditures (no entry for AY)	-	-	
Non-Appropriated 27th Pay Roll	-	-	
Appropriated Expenditure Total:	5,627.5	1,584.6	1,584.6

Agency: Department of Environmental Quality

Fund: EV2500 IGA and ISA Fund

Non-Appropriated FTE

23.9

4.0

4.0

Date Printed: 8/30/2023 8:43:47 AM

Agency:

Department of Environmental Quality

Fund: EV2563 Institutional & Engineering Control Fund

Revenues consist of recovered costs to restore engineering controls, fees, grants, and legislative appropriations. This fund supports the implementation, repair, and recovery of certain soil remediation standards.

Cash Flow Summary	FY 2023 Actuals	FY 2024 Estimate	FY 2025 Request
Beginning Balance	86.2	84.3	94.8
Revenue (from Revenue Schedule)	13.0	10.5	10.5
Total Available	99.2	94.8	105.3
Total Appropriated Disbursements	-	-	-
Total Non-Appropriated Disbursements	14.9	-	-
Balance Forward to Next Year	84.3	94.8	105.3

Explanation for Negative Ending Balance(s):

N/A

Expenditure Categories	FY 2023 Actuals	FY 2024 Estimate	FY 2025 Request
Personal Services	-	-	-
Employee Related Expenditures	-	-	-
Professional & Outside Services	-	-	-
Travel In-State	-	-	-
Travel Out-Of-State	-	-	-
Food	-	-	-
Aid To Organizations & Individuals	-	-	-
Other Operating Expenditures	-	-	-
Equipment	-	-	-
Capital Outlay	-	-	-
Capital Equipment	-	-	-
Non-Capital Equipment	-	-	-
Debt Service	-	-	-
Cost Allocation & Indirect Costs	-	-	-
Transfers-Out	-	-	-
Appropriated Expenditure Sub-Total:	-	-	-
Non-Lapsing Authority from Prior Years (no entry for BY)	-	-	-
Administrative Adjustments (no entry for BY)	-	-	-
Capital Projects (Land, Bldgs, Improv)	-	-	-
Appropriated 27th Pay Roll	-	-	-
Legislative Fund Transfers	-	-	-
IT Project Transfers	-	-	-

Agency:		Department of Environmental Quality			
Fund:	EV2563	Institutional & Engineering Control Fund			
Resid	dual Equity T	ansfer	-	-	-
Trans	sfer Due to F	und Balance Cap	-	-	-
Prior	Committed o	r Obligated Expenditures (no entry for AY)	-	-	-
Non-	Non-Appropriated 27th Pay Roll				-
Appropriated Expenditure Total:					-
Appropria	ted FTE		-	-	-

Expenditure Categories	FY 2023 Actuals	FY 2024 Estimate	FY 2025 Request
Personal Services	7.3	-	
Employee Related Expenditures	2.9	-	
Professional & Outside Services	-	-	
Travel In-State	-	-	
Travel Out-Of-State	-	-	
Food	-	-	
Aid To Organizations & Individuals	-	-	
Other Operating Expenditures	-	-	
Equipment	-	-	
Capital Outlay	-	-	
Capital Equipment	-	-	
Non-Capital Equipment	-	-	
Debt Service	-	-	
Cost Allocation & Indirect Costs	4.6	-	
Transfers-Out			
Non-Appropriated Expenditure Sub-Total:	14.9	-	
Non-Lapsing Authority from Prior Years (no entry for BY)	-	-	
Administrative Adjustments (no entry for BY)	-	-	
Capital Projects (Land, Bldgs, Improv)	-	-	
Appropriated 27th Pay Roll	-	-	
Legislative Fund Transfers	-	-	
IT Project Transfers	-	-	
Residual Equity Transfer	-	-	
Transfer Due to Fund Balance Cap	-	-	
Prior Committed or Obligated Expenditures (no entry for AY)	-	-	
Non-Appropriated 27th Pay Roll	-	-	
Appropriated Expenditure Total:	14.9	-	

Agency: **Department of Environmental Quality** Fund: EV2563 Institutional & Engineering Control Fund _ _

Non-Appropriated FTE

Agency: Department of Environmental Quality

Fund: EV2564 Voluntary Remediation Fund

Revenues in the fund consist of fees collected as reimbursement of costs to the department for activities allowed; gifts, grants, and legislative appropriations. Monies in the fund are used for the implementation of the Voluntary Remediation Program.

Cash Flow Summary	FY 2023 Actuals	FY 2024 Estimate	FY 2025 Request
Beginning Balance	361.9	328.7	573.9
Revenue (from Revenue Schedule)	356.3	608.5	608.5
Total Available	718.2	937.2	1,182.4
Total Appropriated Disbursements	-	-	-
Total Non-Appropriated Disbursements	389.5	363.3	363.3
Balance Forward to Next Year	328.7	573.9	819.1

N/A

Explanation for Negative Ending Balance(s):

Expenditure Categories	FY 2023 Actuals	FY 2024 Estimate	FY 2025 Request
Personal Services			-
Employee Related Expenditures	-	-	-
Professional & Outside Services	-	-	-
Travel In-State	-	-	-
Travel Out-Of-State	-	-	-
Food	-	-	-
Aid To Organizations & Individuals	-	-	-
Other Operating Expenditures	-	-	-
Equipment	-	-	-
Capital Outlay	-	-	-
Capital Equipment	-	-	-
Non-Capital Equipment	-	-	-
Debt Service	-	-	-
Cost Allocation & Indirect Costs	-	-	-
Transfers-Out	-	-	-
Appropriated Expenditure Sub-Total:	-	-	-
Non-Lapsing Authority from Prior Years (no entry for BY)	-	-	-
Administrative Adjustments (no entry for BY)	-	-	-
Capital Projects (Land, Bldgs, Improv)	-	-	-
Appropriated 27th Pay Roll	-	-	-
Legislative Fund Transfers	-	-	-
IT Project Transfers	-	-	-

Agency:		Department of Environmental Quality			
Fund:	EV2564	Voluntary Remediation Fund			
Resid	dual Equity T	ransfer	-	-	-
Trans	sfer Due to F	und Balance Cap	-	-	-
Prior	Committed o	r Obligated Expenditures (no entry for AY)	-	-	-
Non-Appropriated 27th Pay Roll			-	-	-
Appropriated Expenditure Total:			-	-	
Appropria	ted FTE		-	-	-

Expenditure Categories	FY 2023 Actuals	FY 2024 Estimate	FY 2025 Request
Personal Services	123.6	122.4	122.4
Employee Related Expenditures	48.3	52.6	52.6
Professional & Outside Services	130.0	115.0	115.0
Travel In-State	0.3	0.5	0.5
Travel Out-Of-State	-	-	-
Food	-	-	-
Aid To Organizations & Individuals	-	-	-
Other Operating Expenditures	-	-	-
Equipment	-	-	-
Capital Outlay	-	-	-
Capital Equipment	-	-	-
Non-Capital Equipment	-	-	-
Debt Service	-	-	-
Cost Allocation & Indirect Costs	77.3	72.8	72.8
Transfers-Out	-	-	-
Non-Appropriated Expenditure Sub-Total:	379.4	363.3	363.3
Non-Lapsing Authority from Prior Years (no entry for BY)	-	-	
Administrative Adjustments (no entry for BY)	-	-	
Capital Projects (Land, Bldgs, Improv)	-	-	
Appropriated 27th Pay Roll	-	-	
Legislative Fund Transfers	-	-	
IT Project Transfers	-	-	
Residual Equity Transfer	10.1	-	
Transfer Due to Fund Balance Cap	-	-	
Prior Committed or Obligated Expenditures (no entry for AY)	-	-	
Non-Appropriated 27th Pay Roll	-	-	
Appropriated Expenditure Total:	389.5	363.3	363.3

Agency:		Department of Environmental Quality			
Fund:	EV2564	Voluntary Remediation Fund			
Non-Appro	opriated FTE		1.4	1.6	1.6

Agency:

Department of Environmental Quality

Fund: EV2985 Coronavirus State and Local Fiscal Recovery Fund

Cash Flow Summary	FY 2023 Actuals	FY 2024 Estimate	FY 2025 Request
Beginning Balance		0.0	0.0
Revenue (from Revenue Schedule)	(333.0)	25,000.0	-
Total Available	(333.0)	25,000.0	0.0
Total Appropriated Disbursements	-	-	-
Total Non-Appropriated Disbursements	(333.0)	25,000.0	-
Balance Forward to Next Year	0.0	0.0	0.0
Explanation for Negative Ending Balance(s):	N/A		

Expenditure Categories	FY 2023 Actuals	FY 2024 Estimate	FY 2025 Request
Personal Services	-	-	-
Employee Related Expenditures	-	-	-
Professional & Outside Services	-	-	-
Travel In-State	-	-	-
Travel Out-Of-State	-	-	-
Food	-	-	-
Aid To Organizations & Individuals	-	-	-
Other Operating Expenditures	-	-	-
Equipment	-	-	-
Capital Outlay	-	-	-
Capital Equipment	-	-	-
Non-Capital Equipment	-	-	-
Debt Service	-	-	-
Cost Allocation & Indirect Costs	-	-	-
Transfers-Out	-	-	-
Appropriated Expenditure Sub-Total:	-	-	-
Non-Lapsing Authority from Prior Years (no entry for BY)	-	-	-
Administrative Adjustments (no entry for BY)	-	-	-
Capital Projects (Land, Bldgs, Improv)	-	-	-
Appropriated 27th Pay Roll	-	-	-
Legislative Fund Transfers	-	-	-
IT Project Transfers	-	-	-
Residual Equity Transfer	-	-	-

Agency:		Department of Environmental Quality			
Fund:	EV2985	Coronavirus State and Local Fiscal Recover	y Fund		
Tran	sfer Due to F	und Balance Cap	-	-	-
Prior	Committed o	or Obligated Expenditures (no entry for AY)	-	-	-
Non-	Appropriated	27th Pay Roll	-	-	-
Appropria	ated Expendi	iture Total:	-	-	-
Appropria	ated FTE		-	-	-

Expenditure Categories	FY 2023 Actuals	FY 2024 Estimate	FY 2025 Request
Personal Services	-	-	
Employee Related Expenditures	-	-	
Professional & Outside Services	-	100.0	
Travel In-State	-	-	
Travel Out-Of-State	-	-	
Food	-	-	
Aid To Organizations & Individuals	-	24,900.0	
Other Operating Expenditures	-	-	
Equipment	-	-	
Capital Outlay	-	-	
Capital Equipment	-	-	
Non-Capital Equipment	-	-	
Debt Service	-	-	
Cost Allocation & Indirect Costs	-	-	
Transfers-Out	-	-	
Non-Appropriated Expenditure Sub-Total:	-	25,000.0	
Non-Lapsing Authority from Prior Years (no entry for BY)	-	-	
Administrative Adjustments (no entry for BY)	-	-	
Capital Projects (Land, Bldgs, Improv)	-	-	
Appropriated 27th Pay Roll	-	-	
Legislative Fund Transfers	-	-	
IT Project Transfers	-	-	
Residual Equity Transfer	(333.0)	-	
Transfer Due to Fund Balance Cap	-	-	
Prior Committed or Obligated Expenditures (no entry for AY)	-	-	
Non-Appropriated 27th Pay Roll	-	-	
-Appropriated Expenditure Total:	(333.0)	25,000.0	
-Appropriated FTE	-	-	

Agency: Department of Environmental Quality

Fund: EV3006 Specific Site Judgment Fund

Monies in the fund consist of various legal judgments and court settlement agreements. The fund is used to implement the directives established in these legal judgments and court settlement agreements.

Cash Flow Summary	FY 2023 Actuals	FY 2024 Estimate	FY 2025 Request
Beginning Balance	513.9	513.7	513.7
Revenue (from Revenue Schedule)	-	-	-
Total Available	513.9	513.7	513.7
Total Appropriated Disbursements	-	-	-
Total Non-Appropriated Disbursements	0.2	-	-
Balance Forward to Next Year	513.7	513.7	513.7

N/A

Explanation for Negative Ending Balance(s):

Expenditure Categories	FY 2023 Actuals	FY 2024 Estimate	FY 2025 Request
Personal Services	-		-
Employee Related Expenditures	-	-	-
Professional & Outside Services	-	-	-
Travel In-State	-	-	-
Travel Out-Of-State	-	-	-
Food	-	-	-
Aid To Organizations & Individuals	-	-	-
Other Operating Expenditures	-	-	-
Equipment	-	-	-
Capital Outlay	-	-	-
Capital Equipment	-	-	-
Non-Capital Equipment	-	-	-
Debt Service	-	-	-
Cost Allocation & Indirect Costs	-	-	-
Transfers-Out	-	-	-
Appropriated Expenditure Sub-Total:	-	-	-
Non-Lapsing Authority from Prior Years (no entry for BY)	_	-	-
Administrative Adjustments (no entry for BY)	-	-	-
Capital Projects (Land, Bldgs, Improv)	-	-	-
Appropriated 27th Pay Roll	-	-	-
Legislative Fund Transfers	-	-	-
IT Project Transfers	-	-	-

Agency:		Department of Environmental Quality			
Fund:	EV3006	Specific Site Judgment Fund			
Resi	dual Equity T	ransfer	-	-	-
Tran	sfer Due to F	und Balance Cap	-	-	-
Prior	Committed o	r Obligated Expenditures (no entry for AY)	-	-	-
Non-	Appropriated	27th Pay Roll	-	-	-
Appropria	ated Expendi	iture Total:	-	-	-
Appropria	ated FTE		-	-	-

Expenditure Categories	FY 2023 Actuals	FY 2024 Estimate	FY 2025 Request
Personal Services	-	-	
Employee Related Expenditures	-	-	
Professional & Outside Services	0.2	-	
Travel In-State	-	-	
Travel Out-Of-State	-	-	
Food	-	-	
Aid To Organizations & Individuals	-	-	
Other Operating Expenditures	-	-	
Equipment	-	-	
Capital Outlay	-	-	
Capital Equipment	-	-	
Non-Capital Equipment	-	-	
Debt Service	-	-	
Cost Allocation & Indirect Costs	-	-	
Transfers-Out			
Non-Appropriated Expenditure Sub-Total:	0.2	-	
Non-Lapsing Authority from Prior Years (no entry for BY)	-	-	
Administrative Adjustments (no entry for BY)	-	-	
Capital Projects (Land, Bldgs, Improv)	-	-	
Appropriated 27th Pay Roll	-	-	
Legislative Fund Transfers	-	-	
IT Project Transfers	-	-	
Residual Equity Transfer	-	-	
Transfer Due to Fund Balance Cap	-	-	
Prior Committed or Obligated Expenditures (no entry for AY)	-	-	
Non-Appropriated 27th Pay Roll	-	-	
Appropriated Expenditure Total:	0.2	-	

Agency: Department of Environmental Quality

Fund: EV3031 Emergency Response Fund

Revenues consist of fees assessed by the Arizona Department of Environmental Quality related to hazardous waste management. Funds are used to staff local emergency planning committees and to equip local fire departments, fire districts, and public safety

Cash Flow Summary	FY 2023 Actuals	FY 2024 Estimate	FY 2025 Request
Beginning Balance	975.7	640.2	671.7
Revenue (from Revenue Schedule)	179.8	164.3	170.2
Total Available	1,155.5	804.5	841.9
Total Appropriated Disbursements	515.3	132.8	275.0
Total Non-Appropriated Disbursements	-	-	-
Balance Forward to Next Year	640.2	671.7	566.9

Explanation for Negative Ending Balance(s):

N/A

Expenditure Categories	FY 2023 Actuals	FY 2024 Estimate	FY 2025 Request
Personal Services	-		-
Employee Related Expenditures	-	-	-
Professional & Outside Services	39.7	-	-
Travel In-State	-	-	-
Travel Out-Of-State	-	-	-
Food	-	-	-
Aid To Organizations & Individuals	(0.0)	-	-
Other Operating Expenditures	436.0	132.8	275.0
Equipment	-	-	-
Capital Outlay	-	-	-
Capital Equipment	-	-	-
Non-Capital Equipment	-	-	-
Debt Service	-	-	-
Cost Allocation & Indirect Costs	-	-	-
Transfers-Out	-	-	-
Appropriated Expenditure Sub-Total:	475.7	132.8	275.0
Non-Lapsing Authority from Prior Years (no entry for BY)	-	-	-
Administrative Adjustments (no entry for BY)	39.6	-	-
Capital Projects (Land, Bldgs, Improv)	-	-	-
Appropriated 27th Pay Roll	-	-	-
Legislative Fund Transfers	-	-	-
IT Project Transfers	-	-	-

Agency:		Department of Environmental Quality			
Fund:	EV3031	Emergency Response Fund			
Resi	dual Equity T	ransfer	-	-	-
Tran	sfer Due to F	und Balance Cap	-	-	-
Prior	Committed c	or Obligated Expenditures (no entry for AY)	-	-	-
Non-	-Appropriated	27th Pay Roll	-	-	-
Appropria	ated Expend	iture Total:	515.3	132.8	275.0
Appropria	ated FTE		-	-	-

Expenditure Categories	FY 2023 Actuals	FY 2024 Estimate	FY 2025 Request
Personal Services	-	-	
Employee Related Expenditures	-	-	
Professional & Outside Services	-	-	
Travel In-State	-	-	
Travel Out-Of-State	-	-	
Food	-	-	
Aid To Organizations & Individuals	-	-	
Other Operating Expenditures	-	-	
Equipment	-	-	
Capital Outlay	-	-	
Capital Equipment	-	-	
Non-Capital Equipment	-	-	
Debt Service	-	-	
Cost Allocation & Indirect Costs	-	-	
Transfers-Out	-		
Non-Appropriated Expenditure Sub-Total:	-	-	
Non-Lapsing Authority from Prior Years (no entry for BY)	-	-	
Administrative Adjustments (no entry for BY)	-	-	
Capital Projects (Land, Bldgs, Improv)	-	-	
Appropriated 27th Pay Roll	-	-	
Legislative Fund Transfers	-	-	
IT Project Transfers	-	-	
Residual Equity Transfer	-	-	
Transfer Due to Fund Balance Cap	-	-	
Prior Committed or Obligated Expenditures (no entry for AY)	-	-	
Non-Appropriated 27th Pay Roll	-	-	
Appropriated Expenditure Total:	-	-	

Agency:

Department of Environmental Quality

Fund: EV3110 Solid Waste Fee Fund

Revenue consists primarily of Solid Waste fees and Landfill registrations. This fund supports development, implementation, compliance, and enforcement of rules regarding storage, processing, treatment and disposal of solid waste.

Cash Flow Summary	FY 2023 Actuals	FY 2024 Estimate	FY 2025 Request
Beginning Balance	1,431.8	777.6	(614.4)
Revenue (from Revenue Schedule)	1,283.1	1,192.9	1,192.9
Total Available	2,714.8	1,970.5	578.5
Total Appropriated Disbursements	1,937.3	2,584.9	2,584.9
Total Non-Appropriated Disbursements	-	-	-
Balance Forward to Next Year	777.6	(614.4)	(2,006.4)

Explanation for Negative Ending Balance(s):

ADEQ will limit Solid Waste Fee Fund expenses in FY 2024 and FY 2025 to ensure no deficit balance occurs via internal budget controls and monthly expense reporting reviews. As needed, ADEQ will place appropriation from FY24 and FY25 budget in the Waste Program Division, Program/Sub-Program 3-1 'Other Operating' (7000) line item. This budget allocation is only intended to be released to core programs if sufficient revenue is available. Solid Waste Fee Fund is revenue challenged due to structural fee deficits and is undergoing initiatives to increase revenues via modified fee structures and Funding Issue Request #15.

Expenditure Categories	FY 2023 Actuals	FY 2024 Estimate	FY 2025 Request
Personal Services	828.1	704.5	704.5
Employee Related Expenditures	299.0	242.9	242.9
Professional & Outside Services	59.1	80.5	80.5
Travel In-State	34.7	5.6	5.6
Travel Out-Of-State	0.1	3.6	3.6
Food	-	-	-
Aid To Organizations & Individuals	-	-	-
Other Operating Expenditures	199.5	1,416.6	1,416.6
Equipment	-	-	-
Capital Outlay	-	-	-
Capital Equipment	-	-	-
Non-Capital Equipment	1.5	-	-
Debt Service	-	-	-

Agency:		Department of Environmental Quality			
Fund:	EV3110	Solid Waste Fee Fund			
Cost	Allocation &	Indirect Costs	507.2	131.2	131.2
Trans	sfers-Out		-	-	-
		Appropriated Expenditure Sub-Total:	1,929.1	2,584.9	2,584.9
Non-	Lapsing Auth	ority from Prior Years (no entry for BY)	-	-	-
Admi	inistrative Adj	ustments (no entry for BY)	8.2	-	-
Capit	tal Projects (L	and, Bldgs, Improv)	-	-	-
Appr	opriated 27th	Pay Roll	-	-	-
Legis	slative Fund T	ransfers	-	-	-
IT Pr	oject Transfe	rs	-	-	-
Resid	dual Equity T	ransfer	-	-	-
Trans	sfer Due to F	und Balance Cap	-	-	-
Prior	Committed o	r Obligated Expenditures (no entry for AY)	-	-	-
Non-	Appropriated	27th Pay Roll	-	-	-
Appropria	ated Expendi	ture Total:	1,937.3	2,584.9	2,584.9
Appropria	ated FTE		13.0	8.5	8.5

Non-Appropriated Expenditure			
Expenditure Categories	FY 2023 Actuals	FY 2024 Estimate	FY 2025 Request
Personal Services			
Employee Related Expenditures	-	-	-
Professional & Outside Services	-	-	-
Travel In-State	-	-	-
Travel Out-Of-State	-	-	-
Food	-	-	-
Aid To Organizations & Individuals	-	-	-
Other Operating Expenditures	-	-	-
Equipment	-	-	-
Capital Outlay	-	-	-
Capital Equipment	-	-	-
Non-Capital Equipment	-	-	-
Debt Service	-	-	-
Cost Allocation & Indirect Costs	-	-	-
Transfers-Out	-	-	-
Non-Appropriated Expenditure Sub-Total:	-	-	-
Non-Lapsing Authority from Prior Years (no entry for BY)	-	-	-
Administrative Adjustments (no entry for BY)	-	-	-

Agency:		Department of Environmental Quality			
Fund:	EV3110	Solid Waste Fee Fund			
Capit	tal Projects (L	and, Bldgs, Improv)	-	-	-
Appro	opriated 27th	Pay Roll	-	-	-
Legis	slative Fund T	ransfers	-	-	-
IT Pr	oject Transfe	rs	-	-	-
Resid	dual Equity T	ransfer	-	-	-
Trans	sfer Due to F	und Balance Cap	-	-	-
Prior	Committed o	r Obligated Expenditures (no entry for AY)	-	-	-
Non-	Appropriated	27th Pay Roll	-	-	-
Non-Appr	opriated Exp	penditure Total:	-	-	-
Non-Appr	opriated FTE		-	-	-

STATE OF ARIZONA SOURCE AND USES JUSTIFICATION Fiscal Year 2024

AGENCY: Arizona Department of Environmental Quality **PROGRAM NAME:** Waste Program **FUND AND NUMBER:** Solid Waste Fee Fund (3110)

SOURCE AND USES

Justification

ADEQ will limit Solid Waste Fee Fund expenses in FY 2024 to ensure no deficit balance occurs via internal budget controls and monthly expense reporting reviews. As needed, ADEQ will place appropriation from FY24 budget in the Waste Program Division, Program/Sub-Program 3-1 'Other Operating' (7000) line item. This budget allocation is only intended to be released to core programs if sufficient revenue is available. Solid Waste Fee Fund is revenue challenged due to structural fee deficits and is undergoing initiatives to increase revenues via modified fee structures and Funding Issue Request #15.

STATE OF ARIZONA SOURCE AND USES JUSTIFICATION Fiscal Year 2025

AGENCY: Arizona Department of Environmental Quality **PROGRAM NAME:** Waste Program **FUND AND NUMBER:** Solid Waste Fee Fund (3110)

SOURCE AND USES

Justification

ADEQ will limit Solid Waste Fee Fund expenses in FY 2025 to ensure no deficit balance occurs via internal budget controls and monthly expense reporting reviews. As needed, ADEQ will place appropriation from FY25 budget in the Waste Program Division, Program/Sub-Program 3-1 'Other Operating' (7000) line item. This budget allocation is only intended to be released to core programs if sufficient revenue is available. Solid Waste Fee Fund is revenue challenged due to structural fee deficits and is undergoing initiatives to increase revenues via modified fee structures and Funding Issue Request #15.

Agency:

Department of Environmental Quality

Fund: EV4100 Water Quality Fee Fund

Revenues consist of registration, review, and inspection fees as well as operation certifications. This fund supports monitoring, implementation, and administration of water quality programs.

Cash Flow Summary	FY 2023 Actuals	FY 2024 Estimate	FY 2025 Request
Beginning Balance	4,078.9	4,762.5	(3,552.1)
Revenue (from Revenue Schedule)	13,542.4	19,538.6	19,538.6
Total Available	17,621.3	24,301.1	15,986.5
Total Appropriated Disbursements	12,858.8	27,853.2	27,853.2
Total Non-Appropriated Disbursements	-	-	-
Balance Forward to Next Year	4,762.5	(3,552.1)	(11,866.7)

Explanation for Negative Ending Balance(s):

ADEQ will limit Water Quality Fee Fund expenses in FY 2024 and FY 2025 to ensure no deficit balance occurs. ADEQ will place appropriation from FY24 and FY25 budget in the Water Quality Division, Program/Sub-Program 4-1 'Other Operating' (7000) line item. This budget allocation is only intended to be released to core programs if sufficient revenue is available. Water Quality Fee Fund is revenue challenged due to structural fee deficits and is undergoing initiatives to increase revenues via modified fee structures and Funding Issue Request #2.

Expenditure Categories	FY 2023 Actuals	FY 2024 Estimate	FY 2025 Request
Personal Services	5,428.0	8,370.1	8,370.1
Employee Related Expenditures	1,925.1	2,986.9	2,986.9
Professional & Outside Services	2,853.7	4,930.6	4,930.6
Travel In-State	152.9	112.1	112.1
Travel Out-Of-State	40.9	56.0	56.0
Food	-	-	-
Aid To Organizations & Individuals	46.6	2.5	2.5
Other Operating Expenditures	612.8	7,070.7	7,070.7
Equipment	-	-	-
Capital Outlay	-	-	-
Capital Equipment	85.0	100.0	100.0
Non-Capital Equipment	13.6	14.0	14.0
Debt Service	-	-	-
Cost Allocation & Indirect Costs	1,225.8	4,210.3	4,210.3
Transfers-Out	-	-	-

Agency: Department of Environmental Quality

Fund: EV4100 Water Quality Fee Fund

Appropriated Expenditure Sub-Total:	12,384.4	27,853.2	27,853.2
Non-Lapsing Authority from Prior Years (no entry for BY)	-	-	-
Administrative Adjustments (no entry for BY)	474.4	-	-
Capital Projects (Land, Bldgs, Improv)	-	-	-
Appropriated 27th Pay Roll	-	-	-
Legislative Fund Transfers	-	-	-
IT Project Transfers	-	-	-
Residual Equity Transfer	-	-	-
Transfer Due to Fund Balance Cap	-	-	-
Prior Committed or Obligated Expenditures (no entry for AY)	-	-	-
Non-Appropriated 27th Pay Roll	-	-	-
Appropriated Expenditure Total:	12,858.8	27,853.2	27,853.2
Appropriated FTE	84.2	103.2	103.2

Non-Appropriated Expenditure FY 2023 FY 2024 FY 2025 **Expenditure Categories** Actuals Estimate Request **Personal Services** -_ **Employee Related Expenditures** Professional & Outside Services Travel In-State Travel Out-Of-State Food Aid To Organizations & Individuals Other Operating Expenditures Equipment Capital Outlay **Capital Equipment** Non-Capital Equipment **Debt Service Cost Allocation & Indirect Costs** Transfers-Out Non-Appropriated Expenditure Sub-Total: _ -Non-Lapsing Authority from Prior Years (no entry for BY) Administrative Adjustments (no entry for BY) Capital Projects (Land, Bldgs, Improv)

Appropriated 27th Pay Roll

Agency: Department	f Environmental Quality
Fund: EV4100 Water Qualit	Fee Fund
Legislative Fund Transfers	
IT Project Transfers	
Residual Equity Transfer	
Transfer Due to Fund Balance Cap	
Prior Committed or Obligated Expe	ditures (no entry for AY)
Non-Appropriated 27th Pay Roll	
Non-Appropriated Expenditure Total:	
Non-Appropriated FTE	

STATE OF ARIZONA SOURCE AND USES JUSTIFICATION Fiscal Year 2024

AGENCY: Arizona Department of Environmental Quality **PROGRAM NAME:** Water Quality Program **FUND AND NUMBER:** Water Quality Fee Fund (4100)

SOURCE AND USES

Justification

ADEQ will limit Water Quality Fee Fund expenses in FY 2024 to ensure no deficit balance occurs. ADEQ will place appropriation from FY24 budget in the Water Quality Division, Program/Sub-Program 4-1 'Other Operating' (7000) line item. This budget allocation is only intended to be released to core programs if sufficient revenue is available. Water Quality Fee Fund is revenue challenged due to structural fee deficits and is undergoing initiatives to increase revenues via modified fee structures and Funding Issue Request #2.

STATE OF ARIZONA SOURCE AND USES JUSTIFICATION Fiscal Year 2025

AGENCY: Arizona Department of Environmental Quality **PROGRAM NAME:** Water Quality Program **FUND AND NUMBER:** Water Quality Fee Fund (4100)

SOURCE AND USES

Justification

ADEQ will limit Water Quality Fee Fund expenses in FY 2025 to ensure no deficit balance occurs. ADEQ will place appropriation from FY25 budget in the Water Quality Division, Program/Sub-Program 4-1 'Other Operating' (7000) line item. This budget allocation is only intended to be released to core programs if sufficient revenue is available. Water Quality Fee Fund is revenue challenged due to structural fee deficits and is undergoing initiatives to increase revenues via modified fee structures and Funding Issue Request #2.

Agency: **Department of Environmental Quality**

Fund: EV4150 Safe Drinking Water Program Fund

Revenues in the fund consist of fees received from tax on the business of operating a municipal water delivery system. The fund supports costs of programs for Potable Water Systems.

Cash Flow Summary	FY 2023 Actuals	FY 2024 Estimate	FY 2025 Request
Beginning Balance	698.8	1,177.4	987.0
Revenue (from Revenue Schedule)	1,839.7	1,801.4	2,401.4
Total Available	2,538.5	2,978.8	3,388.4
Total Appropriated Disbursements	1,361.1	1,991.8	2,591.8
Total Non-Appropriated Disbursements	-	-	-
Balance Forward to Next Year	1,177.4	987.0	796.6
Explanation for Negative Ending Balance(s):	N/A		

Explanation for Negative Ending Balance(s):

Expenditure Categories	FY 2023 Actuals	FY 2024 Estimate	FY 2025 Request
Personal Services	514.3	993.7	1,215.7
Employee Related Expenditures	190.8	356.3	428.2
Professional & Outside Services	94.6	90.9	274.5
Travel In-State	28.2	4.1	4.1
Travel Out-Of-State	4.6	13.4	13.4
Food	-	-	-
Aid To Organizations & Individuals	-	-	-
Other Operating Expenditures	155.9	27.6	28.5
Equipment	-	-	-
Capital Outlay	-	-	-
Capital Equipment	-	-	-
Non-Capital Equipment	-	-	-
Debt Service	-	-	-
Cost Allocation & Indirect Costs	317.3	505.8	627.4
Transfers-Out	-	-	-
Appropriated Expenditure Sub-Total:	1,305.7	1,991.8	2,591.8
Non-Lapsing Authority from Prior Years (no entry for BY)	-	-	-
Administrative Adjustments (no entry for BY)	55.4	-	-
Capital Projects (Land, Bldgs, Improv)	-	-	-
Appropriated 27th Pay Roll	-	-	-
Legislative Fund Transfers	-	-	-
IT Project Transfers	-	-	-

Agency:		Department of Environmental Quality			
Fund:	EV4150	Safe Drinking Water Program Fund			
Resi	dual Equity T	ransfer	-	-	-
Tran	sfer Due to F	und Balance Cap	-	-	-
Prior	Committed o	r Obligated Expenditures (no entry for AY)	-	-	-
Non-	Appropriated	27th Pay Roll	-	-	-
Appropria	ated Expendi	iture Total:	1,361.1	1,991.8	2,591.8
Appropria	ated FTE		7.5	11.5	11.5

	FY 2023	FY 2024	FY 2025
Expenditure Categories	Actuals	Estimate	Request
Personal Services	-	-	
Employee Related Expenditures	-	-	
Professional & Outside Services	-	-	
Travel In-State	-	-	
Travel Out-Of-State	-	-	
Food	-	-	
Aid To Organizations & Individuals	-	-	
Other Operating Expenditures	-	-	
Equipment	-	-	
Capital Outlay	-	-	
Capital Equipment	-	-	
Non-Capital Equipment	-	-	
Debt Service	-	-	
Cost Allocation & Indirect Costs	-	-	
Transfers-Out	-	-	_
Non-Appropriated Expenditure Sub-Total:	-	-	
Non-Lapsing Authority from Prior Years (no entry for BY)	-	-	
Administrative Adjustments (no entry for BY)	-	-	
Capital Projects (Land, Bldgs, Improv)	-	-	
Appropriated 27th Pay Roll	-	-	
Legislative Fund Transfers	-	-	
IT Project Transfers	-	-	
Residual Equity Transfer	-	-	
Transfer Due to Fund Balance Cap	-	-	
Prior Committed or Obligated Expenditures (no entry for AY)	-	-	
Non-Appropriated 27th Pay Roll	-	-	
Appropriated Expenditure Total:	-	-	

Agency: Department of Environmental Quality

Fund: EV9000 Indirect Cost Recovery Fund

A clearing account used for the payment of administrative expenditures not directly attributable to any one program, but associated with federal grant monies and other non-appropriated funds.

Cash Flow Summary	FY 2023 Actuals	FY 2024 Estimate	FY 2025 Request
Beginning Balance	4,893.8	3,908.8	5,199.7
Revenue (from Revenue Schedule)	17,646.0	20,270.5	30,689.0
Total Available	22,539.8	24,179.3	35,888.7
Total Appropriated Disbursements	18,631.0	18,979.6	33,479.6
Total Non-Appropriated Disbursements	-	-	-
Balance Forward to Next Year	3,908.8	5,199.7	2,409.1
Explanation for Negative Ending Balance(s):	N/A		

Expenditure Categories	FY 2023 Actuals	FY 2024 Estimate	FY 2025 Request
Personal Services	8,809.2	8,517.4	17,617.5
Employee Related Expenditures	3,065.1	2,800.7	6,349.7
Professional & Outside Services	715.4	1,440.1	3,291.0
Travel In-State	68.8	769.9	769.9
Travel Out-Of-State	28.8	53.9	53.9
Food	-	-	-
Aid To Organizations & Individuals	-	-	-
Other Operating Expenditures	5,671.9	4,842.1	4,842.1
Equipment	-	-	-
Capital Outlay	-	-	-
Capital Equipment	3.6	200.0	200.0
Non-Capital Equipment	67.9	50.0	50.0
Debt Service	-	-	-
Cost Allocation & Indirect Costs	-	-	-
Transfers-Out	312.9	305.5	305.5
Appropriated Expenditure Sub-Total:	18,743.7	18,979.6	33,479.6
Non-Lapsing Authority from Prior Years (no entry for BY)	-	-	-
Administrative Adjustments (no entry for BY)	(112.7)	-	-
Capital Projects (Land, Bldgs, Improv)	-	-	-
Appropriated 27th Pay Roll	-	-	-
Legislative Fund Transfers	-	-	-
IT Project Transfers	-	-	-

Agency:		Department of Environmental Quality			
Fund:	EV9000	Indirect Cost Recovery Fund			
Resi	dual Equity T	ransfer	-	-	-
Tran	sfer Due to F	und Balance Cap	-	-	-
Prior	Committed c	or Obligated Expenditures (no entry for AY)	-	-	-
Non-	Appropriated	27th Pay Roll	-	-	-
Appropria	ated Expend	iture Total:	18,631.0	18,979.6	33,479.6
Appropria	ated FTE		144.2	107.4	107.4

Expenditure Categories	FY 2023 Actuals	FY 2024 Estimate	FY 2025 Request
Personal Services	-	-	
Employee Related Expenditures	-	-	
Professional & Outside Services	-	-	
Travel In-State	-	-	
Travel Out-Of-State	-	-	
Food	-	-	
Aid To Organizations & Individuals	-	-	
Other Operating Expenditures	-	-	
Equipment	-	-	
Capital Outlay	-	-	
Capital Equipment	-	-	
Non-Capital Equipment	-	-	
Debt Service	-	-	
Cost Allocation & Indirect Costs	-	-	
Transfers-Out	-	-	
Non-Appropriated Expenditure Sub-Total:	-	-	
Non-Lapsing Authority from Prior Years (no entry for BY)	-	-	
Administrative Adjustments (no entry for BY)	-	-	
Capital Projects (Land, Bldgs, Improv)	-	-	
Appropriated 27th Pay Roll	-	-	
Legislative Fund Transfers	-	-	
IT Project Transfers	-	-	
Residual Equity Transfer	-	-	
Transfer Due to Fund Balance Cap	-	-	
Prior Committed or Obligated Expenditures (no entry for AY)	-	-	
Non-Appropriated 27th Pay Roll	-	-	
Appropriated Expenditure Total:	-	-	

Funding Issue List

Agency: Department of Environmental Quality

				FY 2025		
Priority	Funding Issue Title	Total FTE	Total Amount	General Fund	Other Appropriated Funds	Non- Appropriated Funds
1	Program Fund Revenue Shortfalls Exacerbated by Indirect Collections	-	29,000.0	14,500.0	14,500.0	-
2	Ongoing General Fund Appropriation to Mitigate Water Quality Fee Fund (WQFF) Structural Deficit	-	19,000.0	9,500.0	9,500.0	-
3	Fund Water Quality Assurance Revolving Fund (WQARF) At Statutorily Mandated Level	-	1,400.0	1,400.0	-	-
4	Redirect All Municipal Water Tax to the Safe Drinking Water Fund	-	600.0	-	600.0	-
5	Continuation of Successful Voluntary Vehicle Repair and Retrofit Program	-	2,900.0	-	2,900.0	-
6	Avoid Unilateral Federal Action Against Arizona for Clean Air Act Violation	-	298.5	-	298.5	-
7	Strengthen Community Engagement for Air Quality Division Programs	-	462.0	-	462.0	-
8	Supplemental Funding for Other Governmental Air Programs Supporting ADEQ	-	443.6	-	443.6	-
9	Upgrade ADEQ's Smoke Management Database	-	200.0	-	200.0	-
10	Emissions Inspection Fund Appropriation Increase to Cover Indirect Charge Increase	-	1,310.0	-	1,310.0	-
11	Hazardous Waste Management Fund Appropriation Increase to Expend New Fee Revenue	-	184.6	-	184.6	-
12	Continue AFFF Takeback Pilot and Improve Hazmat Response Capabilities for Arizona's First Responders	-	142.2	-	142.2	-
13	Administrative request - eliminate Special Line Item for Safe Drinking Water Fund	-	0.0	-	0.0	-
14	Continuation of Recycling Fund Grants Program	-	3,000.0	-	3,000.0	-
15	One Time General Fund Appropriation to Maintain Minimum Solid Waste Program Capacity	-	1,105.4	1,105.4	-	-
100	Removal of One-Time Funding from FY25	-	(53,500.0)	(16,000.0)	(12,500.0)	(25,000.0)
	То	tal: -	6,546.3	10,505.4	21,040.9	(25,000.0)

Agency	: D	epartment of Environmental Quality			
Issue:		rogram Fund Revenue Shortfalls Exacerbated I ollections	by Indirect	Calculated ERE: Uniform Allowance:	3,54
Prog	gram:	Support			
Fun	d: AA1000	General Fund (Appropriated)			
	Expenditure Ca	tegories	FY 2025		
0400					
9100	Transfers-Out		14,500.0		
		Program/Fund Total:	14,500.0		
Pro	gram:	Support			
Fun	d: EV9000	Indirect Cost Recovery Fund (Appropriate	ted)		
	Expenditure Ca	tegories	FY 2025		
6000	Personal Service	es	9,100.1		
6100	Employee Relate	ed Expenditures	3,549.0		
	Subtotal Perso	nal Services and ERE	12,649.1		
6200	Professional & C	Dutside Services	1,850.9		
		Program/Fund Total:	14,500.0		
Issue:		ngoing General Fund Appropriation to Mitigate ee Fund (WQFF) Structural Deficit	Water Quality	Calculated ERE: Uniform Allowance:	1,351.
Prog Fun	gram: d: EV4100	Groundwater Protection Water Quality Fee Fund (Appropriated)			
	Expenditure Ca	tegories	FY 2025		
6000	Personal Service	es	1,794.8		
6100	Employee Relate	ed Expenditures	640.5		
	Subtotal Perso	nal Services and ERE	2,435.3		
6200	Professional & C	 Dutside Services	1,144.8		
6500	Travel In-State		33.7		
6600	Travel Out-Of-St	tate	16.8		
9000	Cost Allocation &	& Indirect Costs	902.8		
		Program/Fund Total:	4,533.4		

Agency:		Department of Environmental Quality	
Issue:	2	Ongoing General Fund Appropriation to Mitigate Water Quality Fee Fund (WQFF) Structural Deficit	
Program:		Surface Water Protection	
Fund:	EV4100) Water Quality Fee Fund (Appropriated)	

	Expenditure Categories	FY 2025
6000	Personal Services	579.9
6100	Employee Related Expenditures	206.9
	Subtotal Personal Services and ERE	786.8
6200	Professional & Outside Services	341.6
6500	Travel In-State	7.8
6600	Travel Out-Of-State	3.9
7000	Other Operating Expenditures	24.6
8400	Capital Equipment	45.2
9000	Cost Allocation & Indirect Costs	291.7

Program/Fund Total: 1,501.6

Program:		Surface Water Quality Improvement Planning
Fund:	EV4100	Water Quality Fee Fund (Appropriated)

	Expenditure Categories		FY 2025
6000	Personal Services		690.6
6100	Employee Related Expenditures		246.5
	Subtotal Personal Services and ERE		937.1
6200	Professional & Outside Services		406.8
6500	Travel In-State		9.2
6600	Travel Out-Of-State		4.6
6800	Aid To Organizations & Individuals		1.1
7000	Other Operating Expenditures		74.0
8500	Non-Capital Equipment		6.3
9000	Cost Allocation & Indirect Costs		347.4
	Р	rogram/Fund Total:	1,786.5

			-	-	
			Program/Fund Total:	9,500.0	
100	Transfers-Out			9,500.0	
	Expenditure (Categories		FY 2025	
Fund	d: AA1000	General Fund (Ap	propriated)		
	jram:	SLI Water Quality	-		1
_			Program/Fund Total:	276.3	
				(4.)	
000		onal Services and ERE		201.6	
5100		ated Expenditures		53.0	
000	Personal Serv			148.6	
	Expenditure (-		FY 2025	
Prog Fund	jram: d: EV4100	Water Re-Use Water Quality Fee	Fund (Appropriated)		
			Program/Fund Total:	1,402.2	
			_		
0000		n & Indirect Costs		288.0	
200				337.3	
5100		ated Expenditures onal Services and ERE		204.3 776.9	
000	Personal Serv			572.6	
	Expenditure (-		FY 2025	
Fund	d: EV4100	Water Quality Fee	Fund (Appropriated)		
Prog	jram:	Safe Drinking Wat	er		
ssue:		Fee Fund (WQFF) Struc	Appropriation to Mitigate tural Deficit	water Quality	
		Onwalne Conserved Frind	A	Maten Orealite	

Agency	:	Department of Environmental Quality		
Issue:	3	Fund Water Quality Assurance Revolving Fund Statutorily Mandated Level	I (WQARF) At	
Proc	gram:	WQARF		
Fun	-			
	Expenditure	Categories	FY 2025	
9100	Transfers-Ou	ut	1,400.0	
		Program/Fund Total:	1,400.0	
		Redirect All Municipal Water Tax to the Safe Dr	inking Water	Calculated ERE:
Issue:	4	Fund	-	Uniform Allowance:
	gram:	SLI Safe Drinking Water		
Fun	d: EV415	50 Safe Drinking Water Program Fund (Ap	propriated)	
	Expenditure	Categories	FY 2025	
6000	Personal Se	vices	222.0	
6100		elated Expenditures	71.9	
		rsonal Services and ERE	293.9	
6200	Professional	& Outside Services	183.6	
7000	Other Opera	ting Expenditures	0.9	
9000	Cost Allocati	on & Indirect Costs	121.6	
		Program/Fund Total:	600.0	
Issue:	5	Continuation of Successful Voluntary Vehicle F Retrofit Program	Repair and	Calculated ERE:
				Uniform Allowance:
Prog	gram:	Vehicle Emissions Control		
Fun	d: EV222	6 Air Quality Fund (Appropriated)		
	Expenditure	Categories	FY 2025	
6200	Professional	& Outside Services	2,710.3	
9000		on & Indirect Costs	189.7	
		Program/Fund Total:	2,900.0	
Issue:	6	Avoid Unilateral Federal Action Against Arizon Act Violation	a for Clean Air	Calculated ERE:
				Uniform Allowance:

61.1

Agency:		Department of Environmental Quality		
Issue:	6	Avoid Unilateral Federal Action Against Arizona Act Violation	for Clean Air	
Prog	gram:	Air Improvement Planning		
Fun				
	Expenditure	Categories	FY 2025	
6000	Personal Ser	vices	156.8	
6100	Employee Related Expenditures		61.1	
		rsonal Services and ERE	217.9	
9000	Cost Allocatio	on & Indirect Costs	80.6	
		Program/Fund Total:	298.5	
Issue:	7	Strengthen Community Engagement for Air Qua Programs	lity Division	Calculated ERE: Uniform Allowance
Droc		Air Improvement Plenning		
Program: Air Improvement Planning				
	-	6 Air Quality Fund (Appropriated)		
Fun	-	6 Air Quality Fund (Appropriated)		
	-		FY 2025	
	d: EV222	Categories	FY 2025 213.7	
Fund	d: EV222 Expenditure Personal Ser	Categories		
Fun	d: EV222 Expenditure Personal Ser Employee Re	Categories	213.7	
Fun	d: EV222 Expenditure Personal Ser Employee Re	Categories	213.7 83.4	
Fun 6000 6100	d: EV222 Expenditure Personal Ser Employee Re Subtotal Per Travel In-Sta	Categories	213.7 83.4 297.1	
Fun 6000 6100 6500	d: EV222 Expenditure Personal Ser Employee Re Subtotal Per Travel In-Sta Other Operat	Categories vices elated Expenditures rsonal Services and ERE te	213.7 83.4 297.1 38.0	
Fund 6000 6100 6500 7000	d: EV222 Expenditure Personal Ser Employee Re Subtotal Per Travel In-Sta Other Operat	Categories vices elated Expenditures rsonal Services and ERE te ting Expenditures	213.7 83.4 297.1 38.0 17.0	
Fund 6000 6100 6500 7000	d: EV222 Expenditure Personal Ser Employee Re Subtotal Per Travel In-Sta Other Operat	Categories vices elated Expenditures rsonal Services and ERE te ting Expenditures on & Indirect Costs	213.7 83.4 297.1 38.0 17.0 109.9 462.0	Calculated ERE: Uniform Allowance
Fund 6000 6100 6500 7000 9000 Issue:	d: EV222 Expenditure Personal Ser Employee Re Subtotal Per Travel In-Sta Other Operat Cost Allocatio	Categories vices elated Expenditures rsonal Services and ERE te ting Expenditures on & Indirect Costs Program/Fund Total: Supplemental Funding for Other Governmental / Supporting ADEQ	213.7 83.4 297.1 38.0 17.0 109.9 462.0	
Fund 6000 6100 6500 7000 9000 Issue:	d: EV222 Expenditure Personal Ser Employee Re Subtotal Per Travel In-Sta Other Operat Cost Allocation 8	Categories vices elated Expenditures rsonal Services and ERE te ting Expenditures on & Indirect Costs Program/Fund Total: Supplemental Funding for Other Governmental A Supporting ADEQ Vehicle Emissions Control	213.7 83.4 297.1 38.0 17.0 109.9 462.0	Calculated ERE: Uniform Allowance
Fund 6000 6100 6500 7000 9000 Issue:	d: EV222 Expenditure Personal Ser Employee Re Subtotal Per Travel In-Sta Other Operat Cost Allocation 8	Categories vices elated Expenditures rsonal Services and ERE te ting Expenditures on & Indirect Costs Program/Fund Total: Supplemental Funding for Other Governmental A Supporting ADEQ Vehicle Emissions Control	213.7 83.4 297.1 38.0 17.0 109.9 462.0	
Fund 6000 6100 6500 7000 9000 Issue:	d: EV222 Expenditure Personal Ser Employee Re Subtotal Per Travel In-Sta Other Operat Cost Allocation 8	Categories vices elated Expenditures rsonal Services and ERE te ting Expenditures on & Indirect Costs Program/Fund Total: Supplemental Funding for Other Governmental A Supporting ADEQ Vehicle Emissions Control 6 Air Quality Fund (Appropriated)	213.7 83.4 297.1 38.0 17.0 109.9 462.0	
Fund 6000 6100 6500 7000 9000 Issue:	d: EV222 Expenditure Personal Ser Employee Re Subtotal Per Travel In-Sta Other Operat Cost Allocation 8 gram: d: EV222 Expenditure	Categories vices elated Expenditures rsonal Services and ERE te ting Expenditures on & Indirect Costs Program/Fund Total: Supplemental Funding for Other Governmental A Supporting ADEQ Vehicle Emissions Control 6 Air Quality Fund (Appropriated)	213.7 83.4 297.1 38.0 17.0 109.9 462.0 Air Programs	

Calculated ERE:

Agency:	Department of Enviro	- -		1
lssue:	9 Upgrade ADEQ's Smo	9 Upgrade ADEQ's Smoke Management Databa		Uniform Allowance:
Prog	ram: Monitoring & As	sessment		
Fund	-			
	Expenditure Categories	-	FY 2025	
6200	Professional & Outside Services		186.9	
9000	Cost Allocation & Indirect Costs		13.1	
		Program/Fund Total:	200.0	
Issue:	10 Emissions Inspection Fund Appropriation Increase to Cover Indirect Charge Increase			Calculated ERE:
				Uniform Allowance
Prog	ram: Vehicle Emissio	ns Control		
Fund	EV2082 DEQ Emissions	Inspection Fund (Appro	opriated)	
	Expenditure Categories		FY 2025	
9000	Cost Allocation & Indirect Costs	-	1,310.0	
		Program/Fund Total:	1,310.0	
Issue:	Hazardous Waste Management Fund Appropria to Expend New Fee Revenue		tion Increase	Calculated ERE: Uniform Allowance
Duese	una de la companya de	4-		
Prog Fund		te Management Fund (A	ppropriated)	
	Expenditure Categories		FY 2025	
6000	Personal Services	-	70.5	
6100	Employee Related Expenditures		28.5	
	Subtotal Personal Services and ER	E	99.0	
6200	Professional & Outside Services	-	55.4	
6500	Travel In-State		0.4	
600	Travel Out-Of-State		0.8	
7000	Other Operating Expenditures		2.9	
9000	Cost Allocation & Indirect Costs		26.1	
		Program/Fund Total:	184.6	

Calculated ERE:

gency	: Department of Enviror	nmental Quality		_
sue:	12 Continue AFFF Takeb Capabilities for Arizon	Uniform Allowance:		
Pro	gram: Emergency Resp	oonse		
Fun	d: EV3031 Emergency Resp			
	Expenditure Categories		FY 2025	
7000	Other Operating Expenditures		142.2	
		Program/Fund Total:	142.2	
ssue:	13 Administrative reques Drinking Water Fund	ninistrative request - eliminate Special Line Item for Safe nking Water Fund		Calculated ERE: Uniform Allowance
Pro	gram: Support			
Fun	d: EV4150 Safe Drinking Wa	ater Program Fund (Ap	propriated)	
	Expenditure Categories		FY 2025	
6000	Personal Services		543.8	
6100	Employee Related Expenditures		185.8	
	Subtotal Personal Services and ER	Ē	729.6	
6200	Professional & Outside Services		0.8	
6500	Travel In-State		2.1	
9000	Cost Allocation & Indirect Costs		270.0	
		Program/Fund Total:	1,002.5	
Pro	gram: Safe Drinking Wa	ater		
Fun	d: EV4150 Safe Drinking Wa	ater Program Fund (Ap	propriated)	
	Expenditure Categories		FY 2025	
6000	Personal Services		671.9	
6100	Employee Related Expenditures		242.4	
	Subtotal Personal Services and ER	E	914.3	
200	Professional & Outside Services		273.7	
500	Travel In-State		2.0	
600	Travel Out-Of-State		13.4	
7000	Other Operating Expenditures		28.5	
9000	Cost Allocation & Indirect Costs		357.4	
		Program/Fund Total:	1,589.3	
		-		

0

Agency:	Department of Environm	ental Quality		
lssue:	13 Administrative request - Drinking Water Fund	eliminate Special Line	Item for Safe	
Prog	gram: SLI Safe Drinking V	Vater		
Fun	d: EV4150 Safe Drinking Wate	r Program Fund (Ap	propriated)	
	Expenditure Categories		FY 2025	
6000	Personal Services	-	(1,215.7)	
6100	Employee Related Expenditures		(428.2)	
	Subtotal Personal Services and ERE	-	(1,643.9)	
6200	Professional & Outside Services		(274.5)	
6500	Travel In-State		(4.1)	
6600	Travel Out-Of-State		(13.4)	
7000	Other Operating Expenditures	(28.5)		
9000	Cost Allocation & Indirect Costs		(627.4)	
	1	Program/Fund Total:	(2,591.8)	
Issue:	14 Continuation of Recyclin	g Fund Grants Program	n	Calculated ERE:
				Uniform Allowance:
Prog	gram: Solid Waste			
Fund	d: EV2289 Recycling Fund (Ar	opropriated)		
	Expenditure Categories		FY 2025	
6800	Aid To Organizations & Individuals		3,000.0	
		Program/Fund Total:	3,000.0	
Issue:	15 One Time General Fund A Solid Waste Program Ca		ain Minimum	Calculated ERE: Uniform Allowance:

Agency	: Department of Environ	nmental Quality		
Issue:	15 One Time General Fur Solid Waste Program	nd Appropriation to Maintain Minimum Capacity		
Prog	gram: Solid Waste			
Fun	d: AA1000 General Fund (A	ppropriated)		
	Expenditure Categories	FY 2025		
6000	Personal Services	683.2		
6100	Employee Related Expenditures	233.9		
	Subtotal Personal Services and ER	E 917.1		
6200	Professional & Outside Services	107.7		
6500	Travel In-State	6.8		
6600	Travel Out-Of-State	4.8		
7000	Other Operating Expenditures	27.4		
9000	Cost Allocation & Indirect Costs	41.6		
		Program/Fund Total: 1,105.4		
	gram: Solid Waste			
Fun	d: EV3110 Solid Waste Fee	Fund (Appropriated)		
	Expenditure Categories	FY 2025		
		Program/Fund Total: -		
Issue:	100 Removal of One-Time	Funding from FY25	Calculated ERE:	-1,915
			Uniform Allowance:	
Pro	gram: Support			
Fun	d: EV2985 Coronavirus Stat	e and Local Fiscal Recovery Fund (No	n-Appropriated)	
	Expenditure Categories	FY 2025		
6200	Professional & Outside Services	(100.0)		
	Aid To Organizations & Individuals	(24,900.0)		
6800	8			

Agency: Department of Environmental Qu		epartment of Environmental Quality		
Issue:	100 R	emoval of One-Time Funding from FY25		
Program	n:	Solid Waste		
Fund:	EV2289	Recycling Fund (Appropriated)		
Ex	openditure Ca	ategories	FY 2025	
6000 Pe	000 Personal Services		(1,050.3)	

6000	Personal Services (1,0		
6100	Employee Related Expenditures	(409.6)	
	Subtotal Personal Services and ERE	(1,459.9)	
6800	Aid To Organizations & Individuals	(1,000.0)	
9000	Cost Allocation & Indirect Costs	(540.1)	

Program/Fund Total:

(3,000.0)

Prog	ram:	Groundwater Protection	n	
Fund	EV4100	Water Quality Fee Fund	I (Appropriated)	
	Expenditure Ca	ategories		FY 2025
6000	Personal Servic	es		(1,794.8)
6100	Employee Related Expenditures			(640.5)
	Subtotal Personal Services and ERE			(2,435.3)
6200	Professional & Outside Services			(1,144.8)
6500	Travel In-State			(33.7)
6600	Travel Out-Of-S	tate		(16.8)
9000	Cost Allocation	& Indirect Costs		(902.8)
		Prog	ram/Fund Total:	(4,533.4)

Date Printed: 8/30/2023 8:43:47 AM

gency: Department of Environn		epartment of Environmental Quality	
sue:	100 F	Removal of One-Time Funding from FY25	
Program:		Surface Water Protection	
Program: Fund:	EV4100	Surface Water Protection Water Quality Fee Fund (Appropriated)	

	Expenditure Categories	FY 2025
6000	Personal Services	(579.9)
6100	Employee Related Expenditures	(206.9)
	Subtotal Personal Services and ERE	(786.8)
6200	Professional & Outside Services	(341.6)
6500	Travel In-State	(7.8)
6600	Travel Out-Of-State	(3.9)
7000	Other Operating Expenditures	(24.6)
8400	Capital Equipment	(45.2)
9000	Cost Allocation & Indirect Costs	(291.7)

Program/Fund Total:

(1,501.6)

Program:		Surface Water Quality Improvement Planning
Fund:	EV4100	Water Quality Fee Fund (Appropriated)

	Expenditure Categories	FY 2025
6000	Personal Services	(690.6)
6100	Employee Related Expenditures	(246.5)
	Subtotal Personal Services and ERE	(937.1)
6200	Professional & Outside Services	(406.8)
6500	Travel In-State	(9.2)
6600	Travel Out-Of-State	(4.6)
6800	Aid To Organizations & Individuals	(1.1)
7000	Other Operating Expenditures	(74.0)
8500	Non-Capital Equipment	(6.3)
9000	Cost Allocation & Indirect Costs	(347.4)

Program/Fund Total: (1,786.5)

Agency:	Department of Environmental Qua	ality
Issue:	100 Removal of One-Time Funding fro	om FY25
Prog	ram: Safe Drinking Water	
Fund	EV4100 Water Quality Fee Fund (Ap	opropriated)
	Expenditure Categories	FY 2025
6000	Personal Services	(572.6)
6100	Employee Related Expenditures	(204.3)
	Subtotal Personal Services and ERE	(776.9)

6200Professional & Outside Services9000Cost Allocation & Indirect Costs

Program/Fund Total:

(1,402.2)

(337.3)

(288.0)

Program:		Water Re-Use	
Fund:	EV4100	Water Quality Fee Fund (Appropriated)	
E	xpenditure Ca	ategories	FY 2025
000 P	ersonal Servic	es	(148.6)
100 E	Employee Related Expenditures		(53.0)
S	ubtotal Perso	nal Services and ERE	(201.6)
000 C	ost Allocation	& Indirect Costs	(74.7)

Program/Fund Total:

(276.3)

Program:		SLI Direct Potable Reuse of Treated Wastewater Program
Fund:	AA1000	General Fund (Appropriated)

	Expenditure Categories		FY 2025
6000	Personal Services		(403.1)
6100	Employee Related Expenditures		(154.4)
	Subtotal Personal Services and ERE		(557.5)
6200	Professional & Outside Services		(655.0)
6500	Travel In-State		(6.0)
6600	Travel Out-Of-State		(25.0)
7000	Other Operating Expenditures		(4.4)
9000	Cost Allocation & Indirect Costs		(252.1)
	Pro	gram/Fund Total:	(1,500.0)

Agency	<i>י</i> :	D	epartment of Environmental Quality		
Issue:		100 R	emoval of One-Time Funding from FY25		
Pro Fun	gram: id:	AA1000	SLI Water Quality Fee Fund Deposit General Fund (Appropriated)		
	Ехре	enditure Ca	tegories	FY 2025	
9100	Trans	sfers-Out	-	(9,500.0)	
			Program/Fund Total:	(9,500.0)	
Pro	gram:		SLI PFAS Mitigation		
Fun	id:	AA1000	General Fund (Appropriated)		
	Expe	enditure Ca	tegories	FY 2025	
6200	Profe	essional & C	 Dutside Services	(4,672.9)	
9000	Cost	Allocation &	& Indirect Costs	(327.1)	
			Program/Fund Total:	(5,000.0)	

Agency:	Department of Environmental Quality	
lssue: 1	Program Fund Revenue Shortfalls Exacerbated by Indirect Collections	
Description of Issue:	Because costs related to personnel, supplies, IT infrastructure and other general government functions have increased over time, ADEQ is requesting a \$14.5M ongoing appropriation of the General Fund transferred into the ADEQ Indirect Fund. This ongoing appropriation will reduce administrative personnel and overhead (support) costs applied to the program funds. All direct program funds, such as the Safe Drinking Water program and Solid Waste Program, are internally "taxed", pursuant to A.R.S. §49-115, a fixed percentage to fund indirect supporting expenses such as IT, Accounting, HR, etc. Supplementing the Indirect Fund will allow it to cover those increased support expenses and reduce the burden on revenue-challenged programmatic funds.	
Proposal:	ADEQ is requesting an ongoing \$14.5M infusion of the General Fund into the Indirect Fund to cover support costs. This will reduce the Indirect tax rate and remove support split funding from the program funds. By shifting a portion of the support expenses to the General Fund it will allow ADEQ program funds to sustain sufficient cash balances to cover mission costs long enough to evaluate longer term funding solutions, including the legislative and stakeholder activities necessary for potential future fee increases.	
Alternatives Considered:	Individual requests for General Fund dollars for multiple programmatic funds, with the exception of the Water Quality Fee Fund (WQFF) which is included in this budget request package, coupled with increasing the Indirect tax rate.	
	Significant fee increase across multiple programs. Although ADEQ is pursuing moderate fee increases over time, the amount necessary in the short term would likely receive significant stakeholder resistance. Additionally, some mandated programs do not have fee authority. This solution would also require increasing the Indirect tax rate.	
	Cash infusion from Lottery funding, coupled with increasing the Indirect tax rate.	
Impact of Not Funding This Year:	As this request ties to many programmatic funds, and the infrastructure and staff supporting them, the impact of not funding this request would be to increase the Indirect tax for FY 2025 and beyond, thereby reducing the available program funding. This would require ADEQ to begin reducing expenses by cutting back on mandated programs and support activities. Long term impacts would require staffing reductions by freezing hiring across all agency activities.	
	It is important to note that if this request is rejected and ADEQ is forced to increase the Indirect tax percentages, that would require increasing the appropriation requests on Issues #2, 5, 6, 7, 8, 10, 11 and 15.	
Statutory Reference:	A.R.S. §49-115	
Equipment to be Purchased (if applicable):	N/A	
Classification of New Positions:	N/A	
Annualization(s):	N/A	
Alignment with Agency's Strategic Plan or Statutory Responsibilities:	ADEQ Strategic Plan Metric for this issue: #2 Establish a long term funding strategy for the Agency - Percent of healthy funds through the next 5 years - Goal 100%.	
Impact on Historically Underserved, Marginalized, or Adversely Affected Groups:	As this request supports maximizing availability of the program funds, it will help allow ADEQ to continue to fulfill its mission to protect human health and the environment of Arizona, including groups who may be disproportionately impacted by environmental issues. For FY 2024, ADEQ is significantly expanding its outreach program to engage with all Arizonans. This initiative is funded primarily by the Indirect fund.	
How has feedback been incorporated from groups directly impacted by proposal?:	ADEQ consistently includes external voices and feedback in its decision-making processes. ADEQ also consistently obtains feedback from stakeholders and customers to support their compliance with environmental regulations, protecting people and the environment of Arizona. We will continue to engage with them to determine the best path forward to resolve fee revenue shortfalls.	

Agency:	Department of Environmental Quality
ssue: 1	Program Fund Revenue Shortfalls Exacerbated by Indirect Collections
Description of how this furthers the Governor's priorities:	ADEQ's annual operations are projected to contribute approximately \$80,000,000 to the Arizona economy just through professional and outside services contracting. This would equate to employment for close to 1,400 Arizonans. Significantly more economic benefit is realized through facilitating business development by issuing fast, environmentally protective permits.
	This issue incorporates the Governor's strategic initiative of Building a Resilient Arizona and Securing Our Water Future.
	This funding will lessen the burden on the funds supporting our water programs which are mandated with:
	Protecting Arizona's drinking water, surface water, and groundwater for future use.
	Monitoring, protecting, and cleaning up Arizona's waters to ensure availability for the future.
ssue: 2	Ongoing General Fund Appropriation to Mitigate Water Quality Fee Fund (WQFF) Structural Deficit
Description of Issue:	ADEQ requests an ongoing \$9.5M general fund appropriation for the WQFF. Current revenues deposited into the WQFF have been grossly insufficient to develop and maintain state and federally mandated programs that protect Arizona water resources. An ongoing appropriation would be used to implement statutorily mandated programs and functions that are essential to protect water quality and assure safe drinking water for all Arizonans.
Proposal:	An ongoing general fund appropriation to the WQFF will allow ADEQ to continue protecting Arizona's waters.
Alternatives Considered:	ADEQ considered several alternatives, including:
	Covering all WQFF expenditure needs through increased or newly established fees. This approach was not supported by stakeholders.
	ADEQ also considered alternative sources of funding, such as Senate Bill 1391 (2023 first regular session) that proposed using the Lottery Fund as a permanent source of funding for the WQFF and reducing or eliminating sweeps from other ADEQ funds.
mpact of Not	Not receiving this funding will result in:
Funding This Year:	ADEQ needs to reduce the number of staff performing this mission critical work protecting the States waters. Prior general fund appropriations allowed ADEQ to hire the necessary technical expertise to meet statutory, audit and environmental responsibilities. A reduction in funding in FY 2025 will result in ADEQ having insufficient funds to maintain those staffing levels and would result in the Water Quality Division not meeting state and federal statutory or delegation mandates.
	The number of Arizona residents consuming drinking water that does not meet federal health standards will increase. ADEQ will be unable to adequately respond to new federal drinking water standards.
	ADEQ will be unable to fully respond to the 2021 Auditor General Findings (bring known contaminated surface waters back into compliance with federal safe standards; monitor groundwater for pesticides and other contaminants; establish water quality standards in rule; and other activities that have been delayed because of budget shortfalls).
	Inspections of mines, wastewater treatment plants, discharging industrial facilities and other activities regulated under federally-delegated programs or state law will decrease, increasing the risk of undetected releases of environmental contaminants.
	ADEQ is the lead agency for the State-wide Water Emergency Team (WET), which responds to emergency drinking water contamination and outage situations. In this role, ADEQ coordinates and mobilizes the resources of the State (WIFA, DEMA, ADWR, etc.) to restore clean and safe drinking water when a regulated drinking water system is technically or financially incapable of doing so. ADEQ is the most appropriate agency to coordinate and lead WET, but funding shortfalls will diminish ADEQ's ability to hire and retain technical experts critical to this function.
Statutory Reference:	A.R.S. §49-210

Agency:		Department of Environmental Quality
Issue:	2	Ongoing General Fund Appropriation to Mitigate Water Quality Fee Fund (WQFF) Structural Deficit
Equipment to be Purchased (if applicable):		Auto-Samplers and miscellaneous lab equipment.
Classification of N Positions:	lew	N/A
Annualization(s):		N/A
Alignment with		ADEQ Strategic Plan Metric for this issue:
Agency's Strategic Plan or Statutory Responsibilities:	С	#2 Establish a long term funding strategy for the Agency - Percent of healthy funds through the next 5 years.
ivesponsibilities.		#4 Develop and Implement a State vision to address PFAS contamination.
		#7 Assume primacy for UIC and CCR Programs.
		#8 Address Known, Ongoing, Unauthorized Impacts to human health and the environment.
Impact on Historic Underserved, Marginalized, or Adversely Affected Groups:	2	As this request supports healthy sustained program funds, it will assist in allowing ADEQ to continue to fulfill its mission to protect human health and the environment of Arizona, including groups who may be disproportionately impacted by environmental issues.
How has feedback been incorporated from groups directly impacted by proposal?:		ADEQ consistently includes external voices and feedback in its decision-making processes. ADEQ also consistently obtains feedback from its stakeholders and customers to support their compliance with environmental regulations, protecting people and the environment of Arizona. ADEQ has already engaged in a robust stakeholder effort related to this issue, and this option was identified as the most viable and supported by stakeholders and the legislature.
Description of how this furthers the Governor's priorit		ADEQ's operations funded by WQFF are projected to contribute approximately \$5,000,000 to the Arizona economy through professional and outside services contracting; this would equate to employment for close to 80 Arizonans.
		This issue incorporates the governor's strategic initiative Building a Resilient Arizona and Securing Our Water Future:
		The Water Quality Division is charged with protecting Arizona's drinking water, surface water, and groundwater for future use.
		Having sufficient funding to monitor, protect, and clean up Arizona's waters ensures availability for the future.
Issue:	3	Fund Water Quality Assurance Revolving Fund (WQARF) At Statutorily Mandated Level
Description of Iss	ue:	ADEQ requests removal of the "Notwithstanding" line item from the annual Budget Reconciliation Bill (BRB) for the "appropriation limit; water quality assurance revolving fund". This request corresponds with Issue #4 which moves all Municipal Water Tax revenues from WQARF to the Safe Drinking Water Fund. These requests will support removal of expenses from the revenue-challenged Water Quality Fee Fund (WQFF) as described in Issue #2 and will provide critical funding to maintain operation of drinking water source remediation systems, identify and assess new sources of contamination and partially fund the anticipated significant new cost of PFAS mitigation. The funding amount is approximate, it will vary slightly each year and is dependent upon the other revenue received by WQARF. The WQARF fund is a non-appropriated fund controlled directly by statute.
Proposal:		This request provides an approximate \$1,400,000 to the WQARF Fund while the request in Issue #4 removes an approximate \$600,000 of additional revenue to be deposited into the Safe Drinking Water Fund, instead of WQARF. The intent is to reduce the Safe Drinking Water program's dependency on partial funding from the revenue-deficient WQFF and to fund WQARF at the statutorily-mandated level to meet critical mission needs described above. This budget package includes a request for WQFF in Issue #2 to continue the funding provided in FY 2024 from the General Fund.

Agency:	Department of Environmental Quality
Issue: 3	Fund Water Quality Assurance Revolving Fund (WQARF) At Statutorily Mandated Level
Alternatives Considered:	This request supports, in combination with Issue #4, reduction of expenses from the WQFF.
Considered.	A considered and pursued option was to significantly increase fees for WQFF, although ADEQ experienced strong opposition to the fee rule developed because the level of increase necessary to mitigate the funding shortfall was too significant.
	No other options have been identified to fully fund WQARF.
Impact of Not Funding This Year:	As this request ties to the revenue-challenged WQFF, the impact of not funding this request would be to begin reducing expenses by cutting back on mandated program activities within the Water Quality Division and WQARF. Long term impacts would require staffing reductions by freezing hiring across impacted agency activities and also would hinder ADEQ's efforts to address emerging PFAS contamination across the state.
Statutory Reference:	A.R.S. §49-282
Equipment to be Purchased (if applicable):	N/A
Classification of New Positions:	N/A
Annualization(s):	N/A
Alignment with	ADEQ Strategic Plan Metric for this issue:
Agency's Strategic Plan or Statutory Responsibilities:	#2 Establish a long term funding strategy for the Agency - Percent of healthy funds through the next 5 years - Goal 100%.
	#4 Develop and Implement a State vision to address PFAS contamination.
	#7 Assume primacy for UIC and CCR Programs.
	#8 Address Known, Ongoing, Unauthorized Impacts to human health and the environment.
Impact on Historicall Underserved, Marginalized, or Adversely Affected Groups:	
How has feedback been incorporated from groups directly impacted by proposal?:	ADEQ consistently includes external voices and feedback in its decision-making processes. ADEQ also consistently obtains feedback from its stakeholders and customers to support their compliance with environmental regulations, protecting people and the environment of Arizona. We will continue to engage with them to determine the best path forward to resolve the shortfalls from fees and known and anticipated ongoing shortfalls in WQARF.
Description of how this furthers the	This issue incorporates the governor's strategic initiative Building a Resilient Arizona and Securing Our Water Future:
Governor's priorities	
	Having sufficient funding to monitor, protect, and clean up Arizona's waters ensures availability for the future.
lssue: 4	Redirect All Municipal Water Tax to the Safe Drinking Water Fund
Description of Issue:	This request is for removal of the \$1,800,000 limit in A.R.S §42-5304, Disposition of Revenues, to allow deposit of all Municipal Water Tax revenue into the Safe Drinking Water Fund (SDWF). This request also includes an ongoing appropriation increase for the SDWF. This request corresponds with Issue #3 which removes the Budget Reconciliation Bill "Notwithstanding" limit from the Water Quality Assurance Revolving Fund (WQARF). As described below, these requests will support removal of expenses from the revenue-challenged Water Quality Fee Fund (WQFF).

Agency:	Department of Environmental Quality
Issue:	Redirect All Municipal Water Tax to the Safe Drinking Water Fund
Proposal:	This request for the Safe Drinking Water Fund (SDWF) is partnered with issue #3 and is intended to reduce use of the challenged WQFF by the Safe Drinking Water program. This solution provides an approximate \$600,000 in revenue to the Safe Drinking Water Fund from the Municipal Water Tax by removing the limit set by A.R.S §42-5304. Currently surplus revenue from the Tax goes to the Water Quality Assurance Revolving Fund (WQARF).
	The increase in revenue and appropriation will be used for existing program expenses currently funded by WQFF, no new expenses are added. A legislative action will accompany this budget request for a statutory change to remove the Municipal Water Tax cap from A.R.S §42-5304.
Alternatives Considered:	This request supports reduction of expenses of the WQFF.
	A considered and pursued option was to significantly increase fees. ADEQ experienced strong opposition to the fee rule developed because the level of increase necessary to mitigate the funding shortfall was too significant.
	Another option would be to increase the amount of the General Fund request for that fund.
Impact of Not Funding This Year:	As this request ties to many programmatic funds, the impact of not funding this request would be to begin reducing expenses by cutting back on mandated programs and support activities. Long term impacts would require staffing reductions by freezing hiring across impacted agency activities.
Statutory Referenc	A.R.S. §42-5304
Equipment to be Purchased (if applicable):	N/A
Classification of Ne Positions:	w N/A
Annualization(s):	N/A
Alignment with Agency's Strategic Plan or Statutory	ADEQ Strategic Plan Metric for this issue: #2 Establish a long term funding strategy for the Agency - Percent of healthy funds through the next 5 years -
Responsibilities: Impact on Historica Underserved, Marginalized, or Adversely Affected	 Goal 100%. As this request supports healthy sustained program funds, it will help allow ADEQ to continue to fulfill its mission to protect human health and the environment of Arizona, including groups who may be disproportionately impacted by environmental issues. Particularly, this request will support healthy drinking water for all Arizonans, including small water systems in disadvantaged communities.
Groups: How has feedback been incorporated from groups direct impacted by proposal?:	ADEQ consistently includes external voices and feedback in its decision-making processes. ADEQ also consistently obtains feedback from stakeholders and customers to support their compliance with environmental regulations, protecting people and the environment of Arizona.
Description of how this furthers the Governor's prioritie	This issue incorporates the governor's strategic initiative Building a Resilient Arizona and Securing Our Water Future:
Sovernor s prioriti	s: The Water Quality Division is charged with protecting Arizona's drinking water, surface water, and groundwater for future use.
	Having sufficient funding to monitor, protect, and clean up Arizona's waters ensures availability for the future
	Ensuring water providers have sufficient technical, managerial, and financial capabilities provides resiliency as water challenges, including quality and quantity, arise.
Issue:	5 Continuation of Successful Voluntary Vehicle Repair and Retrofit Program

Department of Environmental Quality	
Continuation of Successful Voluntary Vehicle Repair and Retrofit Program	
ADEQ requests an ongoing appropriations increase of \$2,900,000 in order to use existing revenue to offer the highly successful and popular Voluntary Vehicle Repair Program (VVRP) to all eligible Arizonans. The program is currently operating under a first-come first-served basis, as funding permits, limiting the number of residents who are able to take advantage of the program. This ongoing appropriations request will also result in a substantial reduction in air pollutants.	
To continue this effective program to meet the public demand, ADEQ seeks authority to permanently use existing revenue from the Air Quality Fee Fund (AQFF) to fund VVRP. Specifically, ADEQ requests an ongoing annual appropriation of \$2,900,000, from AQFF to VVRP in order to allow all residents with eligible vehicles the opportunity to participate. This level of ongoing funding would allow ADEQ to facilitate the removal of an additional (approx) 197 tons of vehicle-related air contaminants annually.	
The funds will be used for vehicle repairs (up to \$900 per vehicle) and a small administrative fee paid to the contractor for processing (\$20/vehicle).	
Increase VVRP fund revenue by increasing the heavy-duty diesel vehicle registration air quality fee from \$10 to \$28 per vehicle. This choice passes along a vehicle fee increase to residents who register their heavy-duty diesel vehicles in the state.	
Continue administering the program on a first-come, first-served basis, allowing a limited number of residents with eligible vehicles to participate each month.	
Without additional funding, ADEQ must administer a limited version of VVRP that does not provide maximum public and environmental benefit. Operating VVRP on a first-come, first-served basis will exclude residents and prevent them from participating in this program and benefitting from repair cost savings, and reduce the state's ability to deliver substantial, proven and quantifiable emissions reductions for cleaner air. There is a noticeable negative impact to air quality by not operating VVRP at its full capacity.	
A.R.S. §49-558	
N/A	
N/A	
N/A	
ADEQ Strategic Plan Metric for this issue:	
ADEQ has multiple performance measures that are designed to ensure the agency is meeting its mission. The performance measures affected by VVRP are as follows:	
VVRP FY 2024 goal of 1,900 vehicles that pass emissions and associated tons per year emission reductions.	
Repair cost savings to vehicle owners who fail emissions and participate in VVRP.	
ADEQ's VVRP program has extensive knowledge and experience using communications strategies to improve the customer experience. Continuation of funding will allow ADEQ to comprehensively promote VVRP to all of the community and most importantly to underserved and marginalized groups. Continuation of funding will: - Improve customers' access to applying for the program - Enhance customers' ability to locate an approved repair facility quickly - Continue improvements to online communications - Enhance specific communications based on demographic profiles at emissions testing stations that are located in underserved and marginalized communities - Enhance outreach tactics and strategies that are more compatible to target marginalized communities, such	

Agency:	Department of Environmental Quality
Issue: 5	Continuation of Successful Voluntary Vehicle Repair and Retrofit Program
How has feedback been incorporated from groups directly impacted by proposal?:	 ADEQ has conducted research and used a combination of methodologies to build a customer profile and use the feedback in the decision-making process to inform program improvements and changes. The changes implemented as a result of this user feedback and analysis led to record-breaking participation in VVRP. These activities included but were not limited to: Online surveys: Distributed to both customers who used the program and those that did not. Telephone interviews: Voice of customer that included both customers who used the program and those that did not. Focus Groups with repair facilities that are a part of ADEQ's VVRP. Analysis of program data related to the groups of population that completed the program and the groups that did not utilize the program after signing up.
Description of how this furthers the Governor's priorities:	This issue incorporates the Governor's strategic initiative of Building a Resilient Arizona by: Improving air quality for healthier, more resilient communities by reducing harmful pollutants that contribute to climate change.
Issue: 6	Avoid Unilateral Federal Action Against Arizona for Clean Air Act Violation
Description of Issue:	ADEQ is requesting an ongoing increase in Air Quality Fee Fund (AQFF) appropriations to hire two additional Air Quality Division employees. These staff members would assist in drafting and submitting backlogged state implementation plans (SIPs) as well as assist with planning tasks associated with anticipated federal air quality standard and rule changes. Completing this work is critical to expediting air quality improvements and preventing unilateral federal government action against Arizona, potentially including sanctions and issuance of federal implementation plans (FIPs).
Proposal:	This request is for an appropriation increase, using existing revenue, from the AQFF which will allow ADEQ to hire additional staff to support SIP development.
Alternatives Considered:	Reprioritization of AQFF allocation from other programs.
Considered.	Use of other ADEQ program funds.

Agency:	Department of Environmental Quality
lssue: 6	Avoid Unilateral Federal Action Against Arizona for Clean Air Act Violation
Impact of Not Funding This Year:	Health impacts: Concentrations of air pollutants above the NAAQS contribute to a wide variety of adverse health effects, including:
	Lead (Pb) can affect development of the central nervous system in young children, resulting in neurodevelopmental effects such as lowered IQ and behavioral problems.
	Nitrogen oxide (NO2) and sulfur dioxide (SO2) have been associated with respiratory symptoms and respiratory-related emergency department visits.
	Particulate matter, both in the form of PM10 and PM2.5, are classes of inhalable particles so small that it can move deep into lungs and the bloodstream, and can cause or exacerbate heart or lung diseases such as asthma or chronic obstructive pulmonary disease (COPD).
	Ozone (O3) can cause a variety of respiratory health effects, including inflammation of the lining of the lungs, reduced lung function, and respiratory symptoms such as cough, wheezing, chest pain, burning in the chest, and shortness of breath.
	The regulations included in the SIPs reduce pollution in areas not meeting the NAAQS. Therefore, without adequate resources to develop the necessary SIPs, Arizonans in the state's nonattainment areas are exposed to air pollution that is not protective of public health.
	Economic Impacts: The biggest economic threat of failing to submit required SIPs is the risk that EPA will use its authority under the Clean Air Act (Section 179) to impose sanctions against the state for failing to submit the required SIPs. The following are examples of sanctions EPA may impose if SIPs are not submitted on time or are not approved by EPA:
	Highway sanctions: Arizona could lose federal highway funding for infrastructure projects in nonattainment areas if EPA uses its authority to impose sanctions against the state for failing to submit the required SIPs. EPA has already taken this type of action in Arizona. Beginning December 7, 2022, federal highway funding became unavailable for projects in the Hayden (AZ) nonattainment area because a SIP aimed at correcting previous deficiencies (sulfur dioxide) has not yet been submitted for that area. If EPA chose to take similar action in more populated areas such as Maricopa County, the impact on road construction and maintenance could be catastrophic.
	Offset sanctions: Companies doing business in nonattainment area will be subjected to the "2-for-1" offset sanction if EPA finds that a state failed to submit a SIP. This means that a company in the state's nonattainment areas would be required to offset any increase in emissions with costly controls or reduced production at a ratio of emission reductions to increased emissions of 2 to 1. Offset sanctions for the Hayden area (for sulfur dioxide) were also triggered on June 7, 2022 as a SIP correcting previous deficiencies has not yet been submitted.
	Additionally, if the state fails to submit and/or obtain EPA approval for a SIP, EPA has the legal obligation to unilaterally promulgate Federal Implementation Plans (FIPs) to take the place of Arizona's missing or inadequate SIPs within two years of the finding. This outcome is not in the state's best interest because FIPs almost always require businesses and individuals to spend more money and time on additional control measures to reduce air pollution than a SIP would require.
	In these cases, the EPA would likely impose more stringent controls on the biggest air pollutant generators, even minor sources, including home builders, commercial building construction companies, road construction, and sand and gravel companies. This happened following the EPA's partial disapproval of ADEQ's regional haze SIP in 2012 where cost-prohibitive control technologies and unreasonably low emissions limits were imposed on Cholla Generating Station and three coal-fired generating stations across Arizona.
	In light of Arizona's continued nonattainment status in multiple areas and ADEQ's limited resources to process the backlog of required SIPs, companies hoping to expand within or relocate to the state will experience increased operating costs, imposition of more stringent regulations, and a limited ability to grow their businesses in these non-attainment areasor decide to forgo Arizona altogether.
Statutory Reference:	A.R.S. §49-551
Equipment to be Purchased (if applicable):	N/A

Agency:	Department of Environmental Quality	
Issue: 6	Avoid Unilateral Federal Action Against Arizona for Clean Air Act Violation	
Classification of New Positions:	N/A	
Annualization(s):	N/A	
Alignment with Agency's Strategic Plan or Statutory	ADEQ has multiple performance measures that are designed to ensure the agency is meeting its mission. The performance measure affected by backlogged SIPs described in this request is as follows:	
Responsibilities:	Reduce the number of SIPs that are overdue for submission to the EPAa targeted reduction of SIPs currently in backlog by three (3) in FY 2025, with an additional reduction of one (1) in FY 2026.	
Impact on Historically Underserved, Marginalized, or Adversely Affected Groups:	This funding request, if granted, will allow for SIPs to be developed for nonattainment areas across Arizona in a timelier manner and positively impact historically underserved, marginalized and adversely affected groups. These plans help to ensure that an area has adequate and enforceable control measures in place to limit air emissions from local sources, protecting the local community including the groups mentioned above from unhealthy air quality. These plans also allow for all Arizonans, but especially those adversely affected by poor air quality in a nonattainment area, to engage with and provide input into how air emissions from significant sources are controlled.	
How has feedback been incorporated from groups directly impacted by proposal?:	Public engagement and working collaboratively with interested stakeholders is a core part of developing a state implementation plan. Ensuring that all stakeholders, including historically underserved, marginalized or adversely affected groups, are able share their opinions and preferences, ask questions, review pertinent technical information and participate in the decision-making process, particularly on which control measures are appropriate to be implemented, will be included in SIP development plans and timelines and then conducted as planned. The information provided by all stakeholders is vital to developing a robust and approvable plan for improving an area's air quality.	
Description of how this furthers the Governor's priorities:	This issue aligns with the Governor's strategic initiative, Water and the Environment. Increasing our capacity to complete backlogged SIPs and ensure the timely submission of new SIPs required by NAAQS amendments will:	
	Reduce air pollution and protect human health and the environment for all Arizonans, especially those in nonattainment areas and historically underserved communities.	
	Strengthen and expand community engagement practices, transparency, and stakeholder cooperation, especially in historically underserved communities and nonattainment areas, by giving stakeholders a seat at the table throughout the SIP development process.	
	Ensure that stakeholders in affected areas are able share their opinions and preferences, ask questions, review pertinent technical information and participate in the decision-making process, especially when considering air pollution control measures that may impact their communities.	
Issue: 7	Strengthen Community Engagement for Air Quality Division Programs	
Description of Issue:	ADEQ requests an ongoing increase in the AQFF appropriation to hire three additional air quality division employees. New staff would conduct community outreach and engagement associated with air quality permits, state implementation plans (SIPs), and voluntary air quality programs and provide air quality education for the public and regulated community. This request would allow ADEQ to more fully utilize existing revenue to comply with new federal requirements and provide Arizonans more opportunity to understand and engage in air quality iscues.	

understand and engage in air quality issues affecting their community.

Agency:	Department of Environmental Quality
Issue: 7	Strengthen Community Engagement for Air Quality Division Programs
Proposal:	The appropriation increase would be used to hire three community engagement staff and supporting costs to strengthen community engagement activities within ADEQ's air quality programs.
	Expenses would include:
	Three FTE's: \$407,025 This includes salary, ERE, and indirect costs for three environmental science specialists level 3 (grade 22).
	Travel expenses: \$38,000 This includes costs for lodging and meals associated with in-state travel.
	Supporting equipment and uniforms: \$1,575 This includes costs for cellphones and ADEQ logo shirts.
	Supporting outreach materials: \$15,400 This includes costs associated with creating educational materials, hosting in-person meetings, attending events, and producing promotional materials. The additional three (3 FTE) community engagement staff would be dedicated to the following activities:
	State Implementation Plans (SIPs): Develop and deploy stakeholder engagement plans for the communities impacted by the development of the agency's SIPs, and any finalized amendments to federal law impacting Arizona.
	Air quality permitting: Develop and deploy stakeholder engagement plans for targeted, high-profile permitting actions including educational materials to help promote effective collaboration and communication between ADEQ, permittees and the community.
	Voluntary programs: Engage with stakeholders and local communities to promote, strengthen, expand and participate in ADEQ's current voluntary air quality improvement programs.
	Air quality forecasts: Develop and deploy stakeholder engagement plans to promote and educate the community about ADEQ-generated air quality forecasts and how air quality can impact human health.
	Air quality customer service/inquiries: Engage with county and city officials, stakeholders and community members regarding air quality complaints, compliance and enforcement issues.
	Coalition building: Investigate opportunities to collaborate with other state agencies, counties, cities and metropolitan planning associations to promote air quality improvements in Arizona.
	General communications: Assist with developing responses to air quality related media inquiries.
Alternatives Considered:	Through an additional appropriation, hire three community engagement practitioners (3 FTE) to strengthen community engagement for ADEQ's air quality programs (proposed solution).
	Reprioritization of AQFF allocation from other programs.
	Use of other ADEQ program funds.
	Adding engagement activities to the workload of existing employees.
Impact of Not Funding This Year:	When the community can become ADEQ's long-term partner in reducing air pollution, the solutions the agency and its communities co-design are more effective, longer-lasting, and reach more of Arizona's residents over time. When individuals, communities, schools and businesses commit to learning about air quality, participate in identifying air quality issues, transform their learning into organizational policy and local actions, and develop their own voluntary programs to benefit their communities and organizations, everyone benefits.
	Failing to prioritize meaningful engagement by not funding community engagement staff will have immediate and long-term effects on the air quality division's ability to achieve positive results. Community engagement is a critical way for ADEQ to ensure transparency, inclusion and fair treatment in its processes, strengthen decision making, improve public notification and participation processes, comply with federal requirements, and complete work in a timelier manner. All of these benefits may be left unrealized if expert resources for meaningful engagement are inadequate or absent.

Agency:	Department of Environmental Quality	
ssue:	7 Strengthen Community Engagement for Air Quality Division Programs	
Statutory Referenc	e: A.R.S. §49-551	
Equipment to be Purchased (if applicable):	N/A	
Classification of Ne Positions:	w N/A	
Annualization(s):	N/A	
Alignment with	ADEQ Performance measures affected by this request are:	
Agency's Strategic Plan or Statutory Responsibilities:	Reduce the number of SIPs that are overdue for submission to the EPA, a targeted reduction of SIPs currently in backlog by three (3) in FY 2025, with an additional reduction of one (1) in FY 2026.	
	Reduce overall air quality permit lead time and increase the number of air quality permits in compliance at time of inspection.	
	Increase new voluntary program development, promotion, deployment and community participation; increase the number of existing voluntary programs that are expanded; increase the public/community adoption rate for current and new programs.	
Impact on Historica Underserved, Marginalized, or Adversely Affected Groups:	Ily This request, if funded, will positively impact existing equity gaps for historically underserved, marginalized or adversely affected groups by ensuring that dedicated community engagement professionals with the necessary training, local connections and expertise are in place across all sections of the air quality division to carry out culturally-appropriate engagement planning and deployment activities for all affected communities, including historically underserved communities, on every project, initiative or program. Public participation and engagement will be central to all air quality projects and programs, including state implementation planning, air quality permit processing, and non-regulatory voluntary programs. Community engagement and participation will be included in all project planning and actions, including historically underserved, marginalized or adversely affected groups, can voice their opinions and preferences, share their experiences, ask questions (and expect clear answers), participate in decision-making processes, and cocreate mutually-beneficial outcomes for all projects and programs that impact their communities.	
How has feedback been incorporated from groups direct impacted by proposal?:	The air quality division has routinely used public participation strategies to learn what is important to communities regarding state implementation planning, air quality permit processes, and non-regulatory voluntary programs. However, we believe our efforts (the minimum required) are not sufficient, and we are determined to do more. Past engagement with customers and other coalitions and concerned organizations have provided important actionable information we plan to use to significantly upgrade outreach and engagement practices, weaving them into all air quality improvement efforts, so that projects and programs-especially the processes we use to arrive at resultsalways reflect these important insights.	
Description of how this furthers the Governor's priorities: Increasing the air quality division's capacity to facilitate improved and expanded community engage increased access to information and more ways to engage in ADEQ's decisions and actions." Addit improved and expanded community engagement practices will serve ADEQ's FY 2024 annual initial "reinstate volunteer programs and outreach on air quality."		
Issue:	Supplemental Funding for Other Governmental Air Programs Supporting ADEQ	

Agency:		Department of Environmental Quality
Issue:	8	Supplemental Funding for Other Governmental Air Programs Supporting ADEQ
Description of Iss	ue:	ADEQ is requesting to fully utilize existing revenue through an ongoing Air Quality Fee Fund (AQFF) appropriation increase to supplement local government Travel Reduction, Voluntary No Drive Day and Conformity Analysis programs. These programs are required by state and federal law through State Implementation Plans (SIPs) and are designed to improve air quality and protect public health. ADEQ is focused on accelerating air quality improvements and human health risk mitigation because 3.2% of Arizonans routinely breathe air that exceeds federal clean air standards. In fact, according to America's Health Rankings by the United Health Foundation, Arizona was recently ranked 49th out of 50 states for average exposure of the general public to particulate matter of 2.5 microns or less. Additionally, the American Lung Association has ranked the Phoenix-Mesa metropolitan area as the 5th worst metropolitan area for high ozone days, the 7th worst metropolitan area for annual particle pollution, and the 13th worst for 24-hour (short-term) particle pollution.
Proposal:		Provide supplemental funds. With additional funding, local governments will be equipped to:
		Hire and sustain key program personnel necessary to comply with state and federal mandates.
		Purchase needed equipment, software and supplies.
		Expand compliance assistance and training programs. Ensuring that businesses are complying with air quality program mandates using existing local government staffing levels is no longer feasible, due to the explosive economic growth in Arizona over the past six years.
Alternatives		Keep current baseline funding without a supplemental increase.
Considered:		Increase AQFF appropriation.
Impact of Not Funding This Year	r:	Local governments may be unable to comply with conformity requirements prescribed by the federal Clean Air Act.
		Local governments may be unable to comply with federally mandated SIPs.
		Development and maintenance of resources and training required pursuant to A.R.S. § 49-584 may be insufficient to improve air quality. Promotion and creation of resources for high pollution and voluntary no drive days as required by A.R.S. § 49-506 will not be as robust.
		Clean Air Campaign advertising will not be as robust, thus fewer citizens will receive the Clean Air Campaign message.
		Portions of staffing and services provided by subcontractors will not be as robust so there will be less external resources available for the program.
Statutory Reference	ce:	A.R.S. §49-551
Equipment to be Purchased (if applicable):		N/A
Classification of N Positions:	lew	N/A
Annualization(s):		N/A

Agency:	Department of Environmental Quality	
Issue: 8	Supplemental Funding for Other Governmental Air Programs Supporting ADEQ	
Alignment with Agency's Strategic	Performance will be based on the required elements of the terms and conditions of the contracts with ADEQ. Examples include but are not limited to:	
Plan or Statutory Responsibilities:	Total emissions saved in pounds or tons of CO, VOC, PM10, PM2.5, NOx, and will be compared to previous years.	
	A summary of changes in single occupancy vehicle rates, employee/student survey response rates, and alternative mode participation rates for the program.	
	Minimum of 4 No-Drive Days focused events.	
	Minimum of 50 presentations at schools, community groups, businesses, and the media.	
	Track trends and emission reductions of the Travel Reduction Program and Voluntary No-Drive Days/Clean Air Programs	
Impact on Historically Underserved, Marginalized, or Adversely Affected Groups:	As this request supports maximizing utilization of the program funds, it will help allow ADEQ to continue to fulfill its mission to protect human health and the environment of Arizona, including groups who may be disproportionately impacted by environmental issues. For FY 2024, ADEQ is significantly expanding its outreach program to engage with all Arizonans.	
How has feedback been incorporated from groups directly impacted by proposal?:	The principal goal of the programs/projects associated with this request aim to increase public awareness of air quality issues and associated health impacts and options for reducing impacts to air quality. This message is communicated via a variety of outreach outlets, including but not limited to hosting and sponsoring community-wide events, developing and delivering presentations, maintaining websites and collaborating with many other agencies and programs with these shared goals. Surveys are used to help ensure awareness and effectiveness of the various programs. Transportation conformity is required by the Clean Air Act to ensure that transportation activities will not cause negative impacts on air quality and therefore citizens.	
Description of how this furthers the	From the Office of the Governor: "Water and the Environment."	
Governor's priorities:	Reduced emissions have a positive impact on air quality and climate change.	
Issue: 9	Upgrade ADEQ's Smoke Management Database	
Description of Issue:	ADEQ requests a one-time appropriation increase to expend existing revenue to upgrade the smoke management database. Prescribed burns on some federal and state lands are a critically important land management tool to protect against flooding, water contamination, property damage and potential loss of life associated with catastrophic wildfires. The smoke management database is used by federal and state land managers (FSLM) to plan for and minimize the air quality and public health impacts associated with prescribed burns. Specifically, the database is used to submit approximately 450 prescribed fire burn requests annually, collect data necessary to assess requests and communicate decisions to local land management agencies and the public. The database was created by ADEQ in 2015, and has become outdated. This poses security risks and is becoming increasingly difficult to update. This one-time request would allow the database to be updated using the current best practices, resulting in a more efficient, secure, and adaptable tool for ADEQ and FSLM to enhance forest health and reduce the risk of catastrophic wildfire through a robust prescribed fire program.	
Proposal:	ADEQ recommends that the database be rewritten in a new programming language that will be secure and adaptable to changes through the years. New developments and programming techniques used alongside today's available technology will bring many improvements and benefits to the agency's smoke management database. This type of upgrade will fix ongoing security issues, allow the database to be more adaptive to the mobile world, make it more streamlined to implement future improvements and updates, and remain faster and easier for agency scientists and stakeholders to use.	

Agency:		Department of Environmental Quality	
Issue:	9	Upgrade ADEQ's Smoke Management Database	
Alternatives Considered:		ADEQ has considered the following options to address this challenge:	
		Update current program (2020 software update to current program): This short-term solution will increase security risks described above.	
		Do nothing: If this option is chosen, the agency expects ongoing security issues and a slow database resulting in consistently poor user experience. Without the ability to update the program, critical security updates that protect the system and the data contained in the database, as well as required support for the database, will remain unavailable.	
		Upgrade database with new programming language (recommended option): Create a new program for the smoke management database that will be secure and adaptable to changes through the years. If this option is chosen, streamlining the code will make updates easier so that ADEQ can continue to make improvements for all users.	
Impact of Not Funding This Year:		The current database has become outdated and is no longer supported, which means that software updates and security patches cannot be applied. Without the ability to update the system with the most current software, including necessary security patches, the smoke management database will remain vulnerable to security breaches and experience ongoing performance-related issues. A security breach could create unrecoverable damage to the system and its data, disrupt continuity of operations, create substantial disruptions to the flow of information between the database and its users, and negatively impact the public's trust in the agency's ability to safeguard its systems.	
		Economic/business: High potential for system security issues.	
		Customer service: System will remain slow and cumbersome to use, ensuring consistently poor customer experience.	
Statutory Referen	ce:	A.R.S. §49-551	
Equipment to be Purchased (if applicable):		N/A	
Classification of N Positions:	lew	N/A	
Annualization(s):		N/A	
Alignment with Agency's Strategi Plan or Statutory Responsibilities:	c	ADEQ has multiple performance measures that are designed to ensure the agency is meeting its mission. The performance measures affected by upgrading ADEQ's smoke management database as recommended in this request are as follows:	
Responsibilities.		Overall speed and efficiency of the database will be improved (decrease in time spent submitting requests and decrease in number of steps to process requests, compared to current database).	
		Number of errors from users submitting forms (goal of zero).	
		Security patches not able to be installed (goal of zero).	
Impact on Historic Underserved, Marginalized, or Adversely Affecte Groups:	2	Prescribed burns improve forest health and reduce the risk of catastrophic wildfires. Upgrading the database will enhance the ability of ADEQ and federal/state land managers to effectively work together through the approval process for years to come. This will benefit all Arizonans as land managers continue to promote a healthy ecosystem and ADEQ works to protect and enhance public health and the environment.	
How has feedback been incorporated from groups direc impacted by proposal?:	b	Through structured mapping events, annual smoke meetings, near-daily communication, and most recently, a smoke rule revision with federal and state land managers, ADEQ has gained valuable feedback from customers. This feedback has been used to determine enhancements that are needed to the database to ensure the most effective method of submitting burn plans, requests, and accomplishments.	
Description of how	w	This issue incorporates the Governor's strategic initiative of Building a Resilient Arizona by:	
this furthers the Governor's priorit	ies:	Improving air quality for healthier, more resilient communities by reducing harmful pollutants that contribute to climate change.	

Agency:	Department of Environmental Quality	
Issue: 10	Emissions Inspection Fund Appropriation Increase to Cover Indirect Charge Increase	
Description of Issue:	ADEQ requests an ongoing appropriation increase to expend existing revenue in the Emissions Inspections Fund to cover the Indirect charge, as established by A.R.S. §49-115, applied to Professional and Outside Services expenses. This issue is intended to remedy the shortfall in appropriation for FY 2025 and beyond. This request does not affect the Emissions Control Contractor Special Line Item.	
Proposal:	ADEQ is requesting an ongoing appropriation increase for the Emissions Inspection Fund to allow coverage of the Indirect charge. Executive Budget Request #1 will lower the Professional and Outside Services Indirect charge for FY 2025 from 7% to 5%, this requested increase is calculated to be approximately \$1,300,000 with that reduction implemented. The increased appropriation will be used to cover the increased Indirect charge, no new expenses are being added. It is important to note that this amount is contingent upon issue #1, should Issue #1 not go forward this appropriation request will need to increase.	
Alternatives Considered:	The option to significantly increase the request for the General Fund to cover all indirect expenses is not feasible.	
	No other options are being considered at this time as the Indirect charge is necessary. ADEQ is continuing to evaluate the emissions inspections fee restructuring with consideration for ongoing contract negotiations with the service provisioning contractor. ADEQ has engaged a vendor to assist with modeling fee levels. ADEQ is currently reviewing various financial models for consideration prior to any rulemaking activity. If ADEQ finds it necessary, it is likely that the fee adjustment would occur during FY 2024. The fee adjustments will not reduce overall expenses therefore the appropriation increase will still be required.	
Impact of Not Funding This Year:	Not funding this request will cause ADEQ to request a mid-year appropriation adjustment to meet the statutorily-mandated requirements of the program.	
Statutory Reference:	A.R.S. §49-544	
Equipment to be Purchased (if applicable):	N/A	
Classification of New Positions:	N/A	
Annualization(s):	N/A	
Alignment with	ADEQ Strategic Plan Metrics for Issue:	
Agency's Strategic Plan or Statutory Responsibilities:	#2 Establish a long term funding strategy for the Agency - Percent of healthy funds through the next 5 years - Goal 100%.	
Impact on Historically Underserved, Marginalized, or Adversely Affected Groups:	As this request supports a program impacting 1.7M vehicles driven by Arizonans, it allows ADEQ to continue to fulfill its mission to protect human health and the environment of Arizona, including groups who may be disproportionately impacted by environmental issues. For FY 2024, ADEQ is significantly expanding its outreach program to engage with all Arizonans.	
How has feedback been incorporated from groups directly impacted by proposal?:	ADEQ consistently includes external voices and feedback in its decision-making processes. ADEQ also consistently obtains feedback from its stakeholders and customers to support their compliance with environmental regulations, protecting people and the environment of Arizona. We have already and will continue to engage with them to determine the best path forward for any fee adjustments.	
Description of how this furthers the Governor's priorities:	ADEQ's operations funded by Vehicle Emissions Fund are projected to contribute approximately \$24,000,000 to the Arizona economy through professional and outside services contracting, this would equate to employment for close to 400 Arizonans.	
Issue: 11	Hazardous Waste Management Fund Appropriation Increase to Expend New Fee Revenue	
Description of Issue:	ADEQ requests an ongoing appropriation increase to expend existing revenue in the Hazardous Waste Management Fund (HWMF). Fee increases authorized by NFRM 28 A.A.R. 3468 became effective in April, 2023. This request seeks to increase appropriations to allow ADEQ to expend the new revenues generated from this rule making.	

Agency:		Department of Environmental Quality	
Issue:	11	Hazardous Waste Management Fund Appropriation Increase to Expend New Fee Revenue	
Proposal:		HB2126, enacted during the 2022 Legislative Session, authorized ADEQ to increase fees for certain categories of hazardous waste handlers. Fee increases, which are deposited into the HWMF, took effect in April, 2023. As revenues increase using the Consumer Price Index (CPI) model built in the rulemaking from last year, ADEQ will need appropriations to keep pace with cost and revenues. Between the current appropriation of \$1,946,600 and increases in expenditures in the amount of \$184,582, this will bring the current appropriation needed to \$2,123,982. This increase will allow ADEQ to maintain current staffing to oversee and enforce the federal hazardous waste program in Arizona. ADEQ currently operates with 15 total full-time equivalent employees (FTEs).	
Alternatives Considered:		Increasing appropriations to match new revenues is the only option considered for this request.	
Impact of Not Funding This Ye	ar:	Failure to meet grant commitments could result in potential environmental harm and losing authorization from EPA for ADEQ to continue to administer the program in Arizona.	
Statutory Refere	nce:	A.R.S. §49-927	
Equipment to be Purchased (if applicable):		N/A	
Classification of Positions:	New	N/A	
Annualization(s)	nnualization(s): N/A		
Alignment with		ADEQ Strategic Plan Metrics for Issue:	
Agency's Strateg Plan or Statutory Responsibilities		#2 Establish a long term funding strategy for the Agency - Percent of healthy funds through the next 5 years - Goal 100%.	
Impact on Histor Underserved, Marginalized, or Adversely Affect Groups:	-	University of Michigan researchers found "a consistent pattern over a 30-year period of placing hazardous waste facilities in neighborhoods where poor people and people of color live." Racial discrimination in zoning and the housing market, along with siting decisions based on following the path of least resistance, may best explain present-day inequities, they concluded. Minority and low-income communities are seen as the path of least resistance because they typically have fewer resources and political clout to oppose the siting of unwanted facilities.	
How has feedbac been incorporate from groups dire impacted by proposal?:	ed	ADEQ consistently includes external voices and feedback in its decision-making processes. ADEQ also consistently obtains feedback from its stakeholders and customers to support their compliance with environmental regulations, protecting people and the environment of Arizona. We have already and will continue to engage with them to determine the best path forward for any fee adjustments or rule changes.	
Description of he this furthers the Governor's prior		This request supports the Governor's strategic initiative related to Building a Resilient Arizona by ensuring that hazardous waste is managed in a way that is protective of public health and the environment and by providing a regulatory structure that is consistent with current business practices and that promotes a circular economy in Arizona.	
Issue:	12	Continue AFFF Takeback Pilot and Improve Hazmat Response Capabilities for Arizona's First Responders	
Description of Is	sue:	ADEQ is requesting an ongoing appropriation increase of \$142,200 in the Emergency Response Fund (ERF) to fully utilize existing revenue to continue the AFFF Takeback and Replace Pilot program and to provide additional emergency response equipment to Arizona's first responders.	
Proposal:		ADEQ requests an increase in appropriation to fully utilize existing revenue to continue the AFFF Takeback and Replace Pilot program and to provide additional emergency response equipment to Arizona's first responders.	
Alternatives Considered:		An ongoing appropriation increase to the ERF beginning in FY 2025.	

Agency:		Department of Environmental Quality
Issue:	12	Continue AFFF Takeback Pilot and Improve Hazmat Response Capabilities for Arizona's First Responders
Impact of Not Funding This Ye	ar:	Without this ongoing ERF appropriation increase, ADEQ will be unable to remove additional AFFF from fire agencies' inventory, increasing the risk of PFAS contamination to soil, surface water and groundwater throughout the state. In addition, small fire fighting agencies around the state may not be properly equipped to handle hazardous materials incidents when they occur. These negative impacts will be magnified in rural and underserved communities where responding agencies are often staffed by volunteers with little to no operating budget.
Statutory Refere	nce:	A.R.S. §49-132
Equipment to be Purchased (if applicable):		N/A
Classification of Positions:	New	N/A
Annualization(s)	:	N/A
Alignment with Agency's Strateg Plan or Statutory	-	Though these initiatives do not have a direct measure on ADEQ's strategic plan, the outcomes support ADEQ's mission. The following supplemental measurements will be used to monitor the outcomes.
Responsibilities	:	Percentage fulfillment of the amount requested for fire departments receiving equipment through ERF.
		Number of fire departments participating in the program.
		Number of gallons of AFFF removed.
Impact on Histor Underserved, Marginalized, or Adversely Affect Groups:	-	As this request supports first responders statewide, particularly those in rural areas, the outcomes will benefit Arizonans living in those communities. Maximizing the use of existing funds will assist ADEQ in continuing to fulfill its mission to protect human health and the environment of Arizona, including underserved groups who may be negatively impacted by hazmat issues and PFAS contamination.
How has feedbac been incorporate from groups dire impacted by proposal?:	əd	ADEQ consistently includes external voices and feedback in its decision-making processes. ADEQ also consistently obtains feedback from its stakeholders and customers to support their compliance with environmental regulations, protecting people and the environment of Arizona.
Description of he this furthers the Governor's prior		Increasing the appropriation for ERF would support Governor Hobbs' strategic objective of building a resilient Arizona by equipping fire departments with the ability to replace potentially hazardous fire fighting foam and ensuring first responders have the vital tools to protect themselves when responding to emergencies.
Issue:	13	Administrative request - eliminate Special Line Item for Safe Drinking Water Fund
Description of Is	sue:	This administrative request is to remove the Special Line Item (SLI) appropriation for the Safe Drinking Water Program Fund (SDWF). The SDWF has no separation of uses requiring a special appropriation.
Proposal:		Remove the Special Line Item appropriation for the Safe Drinking Water Program Fund. There are no costs associated with this change.
Alternatives Considered:		There are no options associated with this request.
Impact of Not Funding This Ye	ar:	There are no costs associated with this change.
Statutory Refere	nce:	A.R.S. §49-360
Equipment to be Purchased (if applicable):		N/A
Classification of Positions:	New	N/A

Agency:		Department of Environmental Quality
Issue:	13	Administrative request - eliminate Special Line Item for Safe Drinking Water Fund
Annualization(s):		N/A
Alignment with Agency's Strategi Plan or Statutory Responsibilities:	с	There are no specific measures associated with this change.
Impact on Historic Underserved, Marginalized, or Adversely Affecte Groups:	2	This administrative request does not impact any groups.
How has feedback been incorporated from groups direc impacted by proposal?:	b	This administrative request does not impact any groups.
Description of how this furthers the Governor's priorities:		As this is an administrative request, the outcomes supported are administrative in nature.
Issue:	14	Continuation of Recycling Fund Grants Program
Description of Iss	ue:	ADEQ requests an ongoing appropriation increase to fully utilize existing funds to maximize the state-wide benefits of the Recycling Grants Program. To develop and grow businesses, the recycling end market and support a circular economy, ADEQ reinitiated the recycling grant program in FY 2024. This request will be used to implement the statutorily-mandated functions of the fund in FY 2025 and beyond.
Proposal:		An ongoing appropriation for the RF will allow ADEQ to fully utilize existing revenue to promote private and public development and growth of the recycling end market in Arizona and continue support for a circular economy program. The increased appropriation will be used for:
		1 FTE to support the program as well as interns for program growth.
		Expansion of the grant award program to grow end markets in Arizona focusing on the repurposing of tires, plastics, cardboard, and glass.
		Increase grants in subsequent years to draw support for larger projects. The prior program issued grants between 50K-200K. Future growth to include grants as high as 500K or more based on program success.
Alternatives Considered:		An ongoing appropriation increase to the RF beginning FY 2025 to allow for ongoing support of this statutorily- mandated program was the only option considered.

Agency:	Department of Environmental Quality
ssue: 14	Continuation of Recycling Fund Grants Program
mpact of Not Funding This Year:	Not receiving this funding has already had impacts on the recycling market. Without local vendors to purchase commodities, organizations were left with no choice but to transport outside of Arizona. Due to high transport cost some of the headlines over the years have been:
	Safford recycling program operation on life support.
	Curbside recycling suspended in Globe.
	Most city recyclables end up in a landfill116 to lose jobs in Bellemont paper factory closure
	Sierra Vista ends curbside recycling.
	When fewer companies are around to reuse and recycle our waste:
	Lifespan of local landfills decreases
	Other states benefit from our waste
	Rural jobs are lost to other states that are better at attracting recycling facilities!
Statutory Reference:	A.R.S. §49-837
Equipment to be Purchased (if applicable):	N/A
Classification of New Positions:	N/A
Annualization(s):	N/A
Alignment with Agency's Strategic Plan or Statutory	Though this initiative does not have a direct measure on ADEQ's strategic plan, the outcome supports ADEQ's mission. The following supplemental measurements will be used to monitor the outcome.
Responsibilities:	Percentage of tons recycled.
	Tonnage kept in state by end market options
mpact on Historically Jnderserved, Marginalized, or Adversely Affected Groups:	This request supports a healthy sustained program that will benefit all Arizonans by keeping recycling in our state, generating billions in sales and taxes while also creating jobs and billions in wages for Arizonans. Finally it will assist in allowing ADEQ to continue to fulfill its mission to protect human health and the environment of Arizona, including rural areas and groups who may be disproportionately impacted by environmental issues.
How has feedback been incorporated from groups directly mpacted by proposal?:	ADEQ consistently includes external voices and feedback in its decision-making processes. ADEQ also consistently obtains feedback from its stakeholders and customers to support their compliance with environmental regulations, protecting people and the environment of Arizona.
Description of how his furthers the Governor's priorities:	ADEQ's operations funded by the RF are projected to contribute approximately \$3,000,000 to the Arizona economy through grants for businesses, municipalities and non-profits. These grants have the potential to create employment for close to 50 Arizonans directly, and many more as a result of supporting or receiving business development.
ssue: 15	One Time General Fund Appropriation to Maintain Minimum Solid Waste Program Capacity
Description of Issue:	ADEQ requests a one time general fund appropriation to maintain critical program functions in FY 2025. Current fee revenues deposited into the Solid Waste Fee Fund (SWFF) are grossly insufficient to develop and maintain the statutorily mandated Solid Waste Program. A one- time general fund appropriation will allow ADEQ time to pursue statutory revisions necessary to increase fees in rule, while still maintaining minimum permit, inspection and compliance activities necessary to ensure that solid waste businesses can locate or expand in Arizona and that existing facilities operate safely.

Alternatives A one-time general fund appropriation for the SWFF will allow ADED to continue protecting human health Impact of Not ADEQ having to reduce the number of staff that can facilitate business development through permit issua Funding This Year: ADEQ having to reduce the number of staff that can facilitate business development through permit issua and compliance activities associated with existing facilities. ADEQ has hird the necessary technical exp maintain those staffing levels and would result in the Solid Waste Program not meeting state and federal obligations. Failure to meet program commitments could result in potential environmental harm via increased incidence illegal disposal, mismanagement of solid waste, and wildcat dumping, slowing of business development because permit review may take longer and many other related impacts. Examples of environmental hart could increase include line fires, compost fires, bandnond waste piles, awall as well as mismanaged transfer stations and landfills. Statutory Reference: A.R.S. §49-861 Equipment to be N/A Purchased (if application): N/A Alignment with Agency Strategic ADEQ tarting ice Plan Metric for this issue: Agency Strategic Plan or Statutory As this request supports healthy sustained program funds, it will assist in allowing ADEQ to continue to furt is mission to protect human health and the environment of Arizona, including groups who may be disproportionately impacted by environmental issues. Adversely Affected ADEQ consistently includes e	Agency:	Department of Environmental Quality	
the environment as explained above while the program begins the process to update Is Tees. Alternatives Considered: A one-line general fund appropriation for the SWFF will allow ADEQ to conline protecting human health Funding This Year: ADEC having to reduce the number of staff that can facilitate business development through permit issue aDEC having to reduce the number of staff that can facilitate business development through permit issue aDEC having to reduce the number of staff that can facilitate business development through permit issue aDEC having to reduce the number of staff that can facilitate business development through permit issue aDEC having to reduce the number of staff that can facilitate business development issue for general and vould result in the Solid Waste Program not meeting state and federal obligations. Failure to meet program commitments could result in potential environmental harm via increased incidence lilegal disposal, mismanged transfer stations and landfills. Statutory Reference: A.R.S. §49-881 Equipment to be Purchased (If applicable): N/A ADEQ Strategic Plan Metric for this issue: Agency's Strategic Plan or Statutory ADEQ Strategic Plan Metric for this issue: Agency's Strategic Plan or Statutory Adversed y Affected Groups: ADEQ Consistently includes external voices and feedback in its decision-making processes. ADEQ also consistently impacted by environmental issues. ADEQ Consistently includes external voices and feedback in its decision-making processes. ADEQ also consistently impacted by environmental issues. ADEQ Consistently includes external voices and feedback in its decision-making processes. ADEQ also consistently includes external voices and feedback in its decision-making processes. ADEQ also consistently includes external voices and feedback in its decision-making processes. ADEQ also consistently includes external voices and feedback in its decision-making processes. ADEQ also consistently obline feedback from fits is avaitable of publich at affecting from feyzs De	Issue: 15		
Considered: the environment as explained above while the program begins the process to update Is fees. Impact of Not Funding This Year: ADEQ having to reduce the number of staff that can facilitate business development through permit issue and compliance advice saturation in funding in FY 2025 would result in insettine at sufficient funds maintain those staffing levels and would result in the Solid Waste Program not meeting state and federal obligations. Failure to meet program commitments could result in potential environmental harm via increased incident illegal disposal, mismanagement of solid waste, and wildcat dumping, slowing of business development bacause permit review may take longer and many other related impacts. Examples of environmental har that could increase include tire fires, compost fires, abandoned waste piles, petroleum discharges that ca threaten groundwater, increased exposure to biomedical hazardous waste, windblown litter from unregul alles, as well as mismanaged transfer stations and landfills. Statutory Reference: A.R.S. §49-881 Equipment to be Purchased (if applicable): N/A Alignment with Agency's Strategic Plan or Statutory Responsibilities: N/A Alignment with Agency's Strategic Plan or Statutory Responsibilities: ADEQ Strategic Plan Metric for this issue: Zoal 100%. Annualization(s): N/A Alignment with Agency's Strategic Plan or Statutory Responsibilities: ADEQ Consistently unduces external voices and feedback in its decision-making processes. ADEQ to continue to fu its mission to protect human health and the environmenet of Arizona, including	Proposal:	A one-time general fund appropriation for the SWFF will allow ADEQ to continue protecting human health and the environment as explained above while the program begins the process to update its fees.	
Funding This Year: and compliance activities associated with existing facilities. ADEQ has hird the necessary technical expt to meet program markates. A reduction in funding in FY 2025 would result in insufficient tunks and index and house staffing levels and would result in the Solid Waste Program not meeting state and federal obligations. Failure to meet program commitments could result in potential environmental harm via increased incident illegal disposal, mismanagement of solid waste, and wildcat dumping, slowing of business development because permit review may take longer and many other related impacts. Exemples of environmental harm that could increase include tire fires, compost fires, abandoned waste piles, petroleum discharges that ca threaten groundwater, increased exposure to biomedical hazardous waste, windblown litter from unregul sites, as well as mismanaged transfer stations and landfills. Statutory Reference: A.R.S. §49-881 Equipment to be Purchased (if applicable): N/A Purchased (if applicable): N/A Ansaittory ADEQ Strategic Plan Metric for this issue: Agency - Percent of healthy funds through the next 5 yet Goal 100%. Impact on Historically As this request supports healthy sustained program funds, it will assist in allowing ADEQ to continue to fut its mission to protect human health and the environment of Arizona, including groups who may be Marginalized, or Adversely Affected Groups: Adversely Affected by proportionately inpacted by environmental and the environment of Arizona, including groups who may be solid waste is managed in a way that is protective of public health and the environment of Arizona. D		A one-time general fund appropriation for the SWFF will allow ADEQ to continue protecting human health and the environment as explained above while the program begins the process to update its fees.	
lilegal disposal, mismanagement of solid waste, and wildcat dumping, slowing of business development la han that could increase include tire fires, compost fires, abandoned waste piles, petroleum discharges that ca threaten groundwater, increased exposure to biomedical hazardous waste, windblown litter from unregul sites, as well as mismanaged transfer stations and landfills. Statutory Reference: A.R.S. §49-881 Equipment to be purplexed (if applicable): N/A Purchased (if applicable): N/A Annualization(s): N/A Alignment with Agency's Strategic Plan Metric for this issue: Agency's Strategic Plan OStatutory #22 Establish a long term funding strategy for the Agency - Percent of healthy funds through the next 5 yer Goal 100%. Agency's Strategic Plan of Historically As this request supports healthy sustained program funds, it will assist in allowing ADEQ to continue to funderserved, thread through the next 5 yer Goal 100%. Aversely Affected Groups: ADEQ consistently includes external voices and feedback in its decision-making processes. ADEQ also consistently obtains feedback from its stakeholders and customers to support the me bing compliant with environmental regulations, protecting people and the environment and by providing a forward of One-Time Funding from FY25. Proposal: Removal of One-Time Funding from FY25. Proposal: Removal of One-Time Funding from FY25. Autory of Not Removal of One-Time Funding from FY25. Funding This Yeer: Removal of One-Time Funding from FY25	•		
Equipment to be purchased (if applicable): N/A Classification of New Positions: N/A Annualization(s): N/A Alignment with ADEQ Strategic Plan Metric for this issue: Agency's Strategic Flan of Statutory Responsibilities: Goal 100%. Impact on Historically Underserved, arregion of Statutory for the Statutory are statutory for the Agency - Percent of healthy funds through the next 5 yet (Soal 100%.) Marginalized, or Adversely Affected Groups: Ab DEQ consistently includes external voices and feedback in its decision-making processes. ADEQ also consistently obtains feedback from its stakeholders and customers to support them being compliant with environment and regulations, protecting people and the environment of Arizona. We have already and will continue to engage with them to determine the best path forward to Faizona. We have already and will continue to engage with them to determine the best path forward to Faizona. We have already and will continue to engage with them to determine the best path forward to resolve the shortfalls from fees. Proposal?: Description of how this foructers the Governor's strategic initiative of Building a Resilent Arizona by ensuring the isolid waste is consistent with current business practices and that promotes a circular econom Arizona. Issue: 100 Removal of One-Time Funding from FY25. Proposal: Removal of One-Time Funding from FY25. Impact of Not Evence: Removal of One-Time Funding from FY25. Proposal: Remov		because permit review may take longer and many other related impacts. Examples of environmental harm that could increase include tire fires, compost fires, abandoned waste piles, petroleum discharges that can threaten groundwater, increased exposure to biomedical hazardous waste, windblown litter from unregulated	
Purchased (if applicable): Classification of New N/A Classification of New Positions: N/A Annualization(s): N/A Annualization(s): N/A Alignment with Agency's Strategic Plan Metric for this issue: Agency's Strategic Goal 100%. #2 Establish a long term funding strategy for the Agency - Percent of healthy funds through the next 5 year Goal 100%. Impact on Historically Underserved, Adversely Affected Groups: As this request supports healthy sustained program funds, it will assist in allowing ADEQ to continue to full its mission to protech tumm health and the environment of Arizona, including groups who may be disproportionately impacted by environmental issues. How has feedback been incorporated from groups directly includes external voices and feedback in its decision-making processes. ADEQ also consistently obtains feedback from its stakeholders and customers to support them being compliant with environment of Parizona. We have already and will continue to engage with them to determine the best path forward to resolve the shortfalls from fees. proposal?: Description of how this furthers the solid waste is managed in a way that is protective of public health and the environment and by providing a regulatory structure that is consistent with current business practices and that promotes a circular econom Arizona. Issue: 100 Removal of One-Time Funding from FY25. Proposal: Removal of One-Time Funding from FY25. Alternatives Considered: Removal of One-Time Funding from FY25. <t< td=""><td>Statutory Reference:</td><td>A.R.S. §49-881</td></t<>	Statutory Reference:	A.R.S. §49-881	
Positions: N/A Annualization(s): N/A Alignment with Agency's Strategic Plan or Statutory Responsibilities: ADEQ Strategic Plan Metric for this issue: #2 Establish a long term funding strategy for the Agency - Percent of healthy funds through the next 5 yet Goal 100%. Impact on Historically Underserved, Marginalized, or Adversely Affected Groups: As this request supports healthy sustained program funds, it will assist in allowing ADEQ to continue to fu its mission to protect human health and the environment of Arizona, including groups who may be disproportionately impacted by environmental issues. How has feedback been incorporated from groups directly iproposal?: ADEQ consistently includes external voices and feedback in its decision-making processes. ADEQ also consistently obtains feedback from its stakeholders and customers to support them being compliant with environmental regulations, protecting people and the environment of Arizona. We have already and will continue to engage with them to determine the best path forward to resolve the shortfalls from fees. proposal?: Description of how this furthers the Governor's priorities: This request incorporates the Governor's strategic initiative of Building a Resilient Arizona by ensuring the solid waste is managed in a way that is protective of public health and the environment and by providing a regulatory structure that is consistent with current business practices and that promotes a circular econom Arizona. Issue: 100 Removal of One-Time Funding from FY25. Proposal: Removal of One-Time Funding from FY25. Alternatives Considered:<	Purchased (if	N/A	
Alignment with Agency's Strategic Plan or Statutory ADEQ Strategic Plan Metric for this issue: Agency's Strategic Plan or Statutory #2 Establish a long term funding strategy for the Agency - Percent of healthy funds through the next 5 yer Goal 100%. Impact on Historically Underserved, Marginalized, or Adversely Affected Groups: As this request supports healthy sustained program funds, it will assist in allowing ADEQ to continue to fu its mission to protect human health and the environment of Arizona, including groups who may be disproportionately impacted by environmental issues. How has feedback been incorporated from groups directly impacted by proposal?: ADEQ consistently includes external voices and feedback in its decision-making processes. ADEQ also consistently obtains feedback from its stakeholders and customers to support them being compliant with environmental regulations, protecting people and the environment of Arizona. We have already and will continue to engage with them to determine the best path forward to resolve the shortfalls from fees. Description of how this furthers the Governor's priorities: This request incorporates the Governor's strategic initiative of Building a Resilient Arizona by ensuring the solid waste is managed in a way that is protective of public health and the environment and by providing a regulatory structure that is consistent with current business practices and that promotes a circular econon Arizona. Issue: 100 Removal of One-Time Funding from FY25. Proposal: Removal of One-Time Funding from FY25. Alternatives Considered: Removal of One-Time Funding from FY25. <td></td> <td>N/A</td>		N/A	
Agency's Strategic Plan or Statutory Responsibilities:#2 Establish a long term funding strategy for the Agency - Percent of healthy funds through the next 5 yes Goal 100%.Impact on Historically Underserved, Marginalized, or Adversely Affected Groups:As this request supports healthy sustained program funds, it will assist in allowing ADEQ to continue to fu its mission to protect human health and the environment of Arizona, including groups who may be disproportionately impacted by environmental issues.How has feedback been incorporated from groups directly impacted by proposal?:ADEQ consistently includes external voices and feedback in its decision-making processes. ADEQ also consistently obtains feedback from its stakeholders and customers to support them being compliant with environmental regulations, protecting people and the environment of Arizona. We have already and will continue to engage with them to determine the best path forward to resolve the shortfalls from fees.Description of how this furthers the Governor's priorities:This request incorporates the Governor's strategic initiative of Building a Resilient Arizona by ensuring the solid waste is managed in a way that is protective of public health and the environment and by providing a regulatory structure that is consistent with current business practices and that promotes a circular econon Arizona.Issue:100Removal of One-Time Funding from FY25.Proposal:Removal of One-Time Funding from FY25.Alternatives Considered:Removal of One-Time Funding from FY25.Impact of Not Funding This Year:Removal of One-Time Funding from FY25.	Annualization(s):	N/A	
Plan or Statutory #2 Establish a long term funding strategy for the Agency - Percent of healthy funds through the next 5 years Goal 100%. Impact on Historically Marginalized, or Adversely Affected Groups: How has feedback been incorporated from groups directly impacted by environmental issues. ADEQ consistently includes external voices and feedback in its decision-making processes. ADEQ also consistently obtains feedback from its stakeholders and customers to support them being compliant with environmental regulations, protecting people and the environment of Arizona. We have already and will continue to engage with them to determine the best path forward to resolve the shortfalls from fees. Description of how this furthers the Governor's priorities: This request incorporates the Governor's strategic initiative of Building a Resilient Arizona by ensuring the solid waste is managed in a way that is protective of public health and the environment and by providing a regulatory structure that is consistent with current business practices and that promotes a circular econor Arizona. Issue: 100 Removal of One-Time Funding from FY25. Proposal: Removal of One-Time Funding from FY25. Alternatives Considered: Removal of One-Time Funding from FY25. Impact of Not Funding This Year: Removal of One-Time Funding from FY25.	Alignment with	ADEQ Strategic Plan Metric for this issue:	
Underserved, its mission to protect human health and the environment of Arizona, including groups who may be disproportionately impacted by environmental issues. Adversely Affected ADEQ consistently includes external voices and feedback in its decision-making processes. ADEQ also consistently obtains feedback from its stakeholders and customers to support them being compliant with environmental regulations, protecting people and the environment of Arizona. We have already and will continue to engage with them to determine the best path forward to resolve the shortfalls from fees. Poscription of how This request incorporates the Governor's strategic initiative of Building a Resilient Arizona by ensuring the solid waste is managed in a way that is protective of public health and the environment and by providing a regulatory structure that is consistent with current business practices and that promotes a circular econon Arizona. Issue: 100 Removal of One-Time Funding from FY25. Proposal: Removal of One-Time Funding from FY25. Alternatives Removal of One-Time Funding from FY25. Considered: Removal of One-Time Funding from FY25. Impact of Not Removal of One-Time Funding from FY25. Funding This Year: Removal of One-Time Funding from FY25.	Plan or Statutory	#2 Establish a long term funding strategy for the Agency - Percent of healthy funds through the next 5 years - Goal 100%.	
been incorporated from groups directly impacted by proposal?:consistently obtains feedback from its stakeholders and customers to support them being compliant with environmental regulations, protecting people and the environment of Arizona. We have already and will continue to engage with them to determine the best path forward to resolve the shortfalls from fees.Description of how this furthers the Governor's priorities:This request incorporates the Governor's strategic initiative of Building a Resilient Arizona by ensuring the solid waste is managed in a way that is protective of public health and the environment and by providing a regulatory structure that is consistent with current business practices and that promotes a circular econon Arizona.Issue:100Removal of One-Time Funding from FY25.Proposal:Removal of One-Time Funding from FY25.Alternatives Considered:Removal of One-Time Funding from FY25.Impact of Not Funding This Year:Removal of One-Time Funding from FY25.	Underserved, Marginalized, or Adversely Affected		
this furthers the Governor's priorities:solid waste is managed in a way that is protective of public health and the environment and by providing a regulatory structure that is consistent with current business practices and that promotes a circular econon Arizona.Issue:100Removal of One-Time Funding from FY25Description of Issue:Removal of One-Time Funding from FY25.Proposal:Removal of One-Time Funding from FY25.Alternatives Considered:Removal of One-Time Funding from FY25.Impact of Not Funding This Year:Removal of One-Time Funding from FY25.	been incorporated from groups directly impacted by	consistently obtains feedback from its stakeholders and customers to support them being compliant with environmental regulations, protecting people and the environment of Arizona. We have already and will	
Description of Issue: Removal of One-Time Funding from FY25. Proposal: Removal of One-Time Funding from FY25. Alternatives Removal of One-Time Funding from FY25. Considered: Removal of One-Time Funding from FY25. Impact of Not Removal of One-Time Funding from FY25. Funding This Year: Removal of One-Time Funding from FY25.	this furthers the	This request incorporates the Governor's strategic initiative of Building a Resilient Arizona by ensuring that solid waste is managed in a way that is protective of public health and the environment and by providing a regulatory structure that is consistent with current business practices and that promotes a circular economy in Arizona.	
Proposal: Removal of One-Time Funding from FY25. Alternatives Removal of One-Time Funding from FY25. Considered: Impact of Not Impact of Not Removal of One-Time Funding from FY25. Funding This Year: Removal of One-Time Funding from FY25.	Issue: 100	Removal of One-Time Funding from FY25	
Alternatives Removal of One-Time Funding from FY25. Considered: Impact of Not Removal of One-Time Funding from FY25. Funding This Year:	Description of Issue:	Removal of One-Time Funding from FY25.	
Considered: Impact of Not Removal of One-Time Funding from FY25. Funding This Year:	Proposal:	Removal of One-Time Funding from FY25.	
Funding This Year:		Removal of One-Time Funding from FY25.	
Statutory Reference: Removal of One-Time Funding from FY25.	-	Removal of One-Time Funding from FY25.	
	Statutory Reference:	Removal of One-Time Funding from FY25.	

Agency:	Department of Environmental Quality
Issue: 100	Removal of One-Time Funding from FY25
Equipment to be Purchased (if applicable):	Removal of One-Time Funding from FY25.
Classification of New Positions:	Removal of One-Time Funding from FY25.
Annualization(s):	Removal of One-Time Funding from FY25.
Alignment with Agency's Strategic Plan or Statutory Responsibilities:	Removal of One-Time Funding from FY25.
Impact on Historically Underserved, Marginalized, or Adversely Affected Groups:	Removal of One-Time Funding from FY25.
How has feedback been incorporated from groups directly impacted by proposal?:	Removal of One-Time Funding from FY25.
Description of how this furthers the Governor's priorities:	Removal of One-Time Funding from FY25.

Title: Program Fund Revenue Shortfalls Exacerbated by Indirect Charges

Issue Number: #1

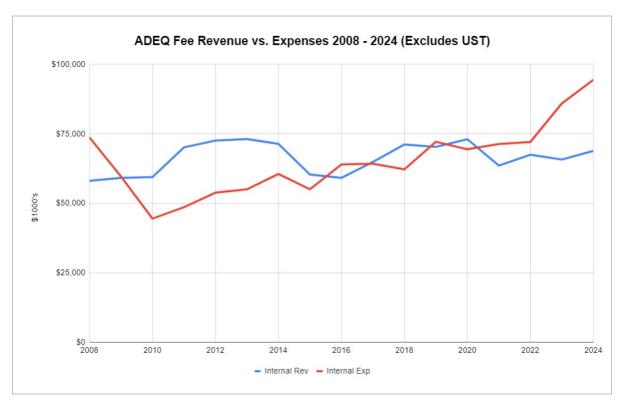
COST:	
General Fund Ongoing Appropriation	\$14,500,000
Indirect Cost Fund Ongoing Appropriation	\$14,500,000
TOTAL	\$14,500,000

SUMMARY:

Because costs related to personnel, supplies, IT infrastructure and other general government functions have increased over time, ADEQ is requesting a \$14.5M ongoing appropriation of the General Fund transferred into the ADEQ Indirect Fund. This ongoing appropriation will reduce administrative personnel and overhead (support) costs applied to the program funds. All direct program funds, such as the Safe Drinking Water program and Solid Waste Program, are internally charged, pursuant to A.R.S. §49-115, a fixed percentage to fund indirect supporting expenses such as IT, Accounting, HR, etc. Supplementing the Indirect Fund will allow it to cover those increased support expenses and reduce the burden on revenue-challenged programmatic funds.

BACKGROUND:

ADEQ's operational programs, those performing the direct mission work of protecting and enhancing public health and the environment of Arizona, are primarily self-funded via individual fees and taxes such as the Arizona Pollutant Discharge Elimination System (AZPDES) permit fee. The revenue from these fees is placed into the applicable program fund. In the example of the AZPDES fee, the revenue goes to the Water Quality Fee Fund. Many of these fees have not been adjusted since 2011 until this year, limiting revenues while expenses continue to increase and program scope expands. In addition, numerous operational program functions were never granted authority to collect fees or provided another source of revenue. Examples of expenses for which fees are insufficient or for which no authority or revenue stream exists, include statutorily-mandated response to appeals, the FY 2023 10% salary increase, and the recent required migration to the cloud. As shown in the chart below, ADEQ's overall mission scope and expenses continue to increase while revenues remain flat.

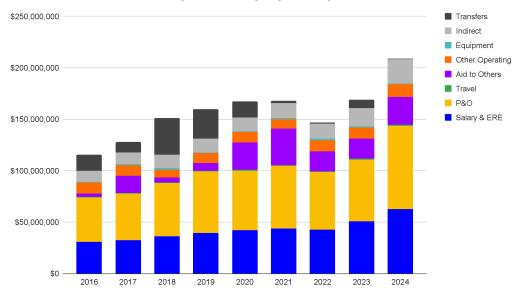


ADEQ's scope has expanded in recent years. Additions to existing mandates include: Voluntary Environmental Stewardship Program, Voluntary Vehicle Repair Program (taken over from Maricopa and Pima County), Underground Injection Control program, Direct Potable Reuse/Advanced Water Purification program, Coal Combustion Residuals program, Az Surface Water Protection Program, Reestablishment of Recycling grant program, Underground Storage Tank installation inspections (previously conducted by fire departments), air monitoring in Mexico, Oil and Gas Conservation Commission support.

Included in this budget request package are individual programmatic funding issues that in conjunction with this request will assist in stabilizing multiple primary programs cash flows. Countermeasures are in process to address the program fee revenue shortfalls for the Water and Waste programs, though the Water fee increases will not be sufficient for all statutorily- mandated activities. As shown in the chart below, all but one primary program fund has a steadily declining cash balance as projected out over the next 5 years. The projections shown in the chart include the recent fee increases for the Water Quality Fee Fund and the Haz Waste Management Fund.

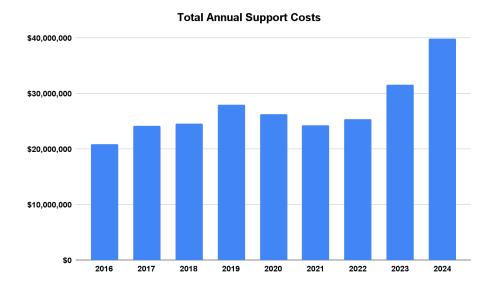


All direct program funds are internally charged a fixed percentage to fund indirect supporting expenses such as IT, Accounting, HR, etc. Each year, ADEQ negotiates the indirect percentages with its primary Federal agency, the EPA. The current FY 2024 charge is 7% on Professional and Outside Services and 37% on Personal Services and ERE. The use of an Indirect funding mechanism greatly simplifies the effort needed to comply with each fund's allowable use restrictions. The more complex and labor-intensive alternative is to "split" the support costs, where allowable, by allocating those expenses directly to the program funds. For example, some support staff are split across multiple funds if the work they perform is in direct support of the specific programs. As shown in the chart below, the continually increasing overall ADEQ costs are distributed across all expense types and not one specific increase. Fiscal year 2024 is projected based upon the annual budget for this data. Prior years are actuals.



ADEQ Expense Trend by Object Group 2016-2024

Support costs account for approximately 20% of ADEQ's overall expenses and exhibit the same increasing trend as State systems and salary costs rise. As mentioned, the two methods of covering support costs are through the Indirect fund and by allocating across program funds. Currently ADEQ's support expenses are structured to have about half covered by the Indirect Fund and half covered by allocating into program funds. As shown in the chart below, the increasing trend for support costs paces overall costs when compared to the chart above.



PROPOSED SOLUTION TO RESOLVE THE ISSUE:

ADEQ is requesting an ongoing \$14.5M infusion of the General Fund into the Indirect Fund to cover support costs. This will reduce the Indirect charge rate and remove support split funding from the program funds. By shifting a portion of the support expenses to the General Fund it will allow ADEQ program funds to sustain sufficient cash balances to cover mission costs long enough to evaluate longer term funding solutions, including the legislative and stakeholder activities necessary for potential future fee increases. The funding will be used for:

- \$9,369,691 to transfer support PS&E expenses off direct programmatic funds for 88 Support FTEs currently split funded.
- \$3,279,392 to cover lost Indirect charges on PS&E for support FTEs removed from direct funds.
- \$1,850,918 to transfer temporary support personnel (contractors) off direct programmatic funds.

This request is intended to support all ADEQ programmatic funds, but it is also in support of issues #2,3 and 4 which are intended to provide funding for, and to remove expenses from, the overburdened Water Quality Fee Fund (WQFF). See table below for a list of supporting requests for WQFF.

Issue #	Request	Receiving Fund	Source	Amount	WQFF Impact
#1	Cash infusion	Indirect (GF)	General Fund	\$14,500,000	\$3,522,544
#2	Cash infusion	WQFF	General Fund	\$9,500,000	\$9,500,000
#3	Remove Notwithstanding Clause	WQARF	General Fund	\$1,400,000	(NA - SDWF)
#4	Remove Municipal Tax Cap	SDWF	WQARF	\$600,000	\$600,000

OPTIONS CONSIDERED:

- Individual requests for General Fund dollars for multiple programmatic funds, with the exception of the Water Quality Fee Fund (WQFF) which is included in this budget request package, coupled with increasing the Indirect charge rate.
- Significant fee increases across multiple programs. Although ADEQ is pursuing moderate fee increases over time, the amount necessary in the short term would likely receive significant stakeholder resistance. Additionally, some mandated programs do not have fee authority. This solution would also require increasing the Indirect charge rate.
- Cash infusion from Lottery funding, coupled with increasing the Indirect charge rate.

WHY IS THE RECOMMENDED OPTION THE BEST OPTION?

ADEQ's self-funded fee-for-service model has failed to keep up with rising expenses and has structural defects that have not been corrected since implementation in 2011. As shown in the data above, many program funds do not have sufficient revenue to sustain operations over the

next 5 years. The cleanest and most cost-effective solution for this issue is to reduce the overhead burden on these funds. Shifting a portion of the support expenses to the General Fund will allow ADEQ program funds to sustain sufficient cash balances long enough to evaluate long term funding solutions including the legislative and stakeholder activities necessary for potential future fee increases or new fees.

IMPACT OF NOT FUNDING:

As this request ties to many programmatic funds, and the infrastructure and staff supporting them, the impact of not funding this request would be to increase the Indirect charge for FY 2025 and beyond, thereby reducing the available program funding. This would require ADEQ to begin reducing expenses by cutting back on mandated programs and support activities. Long term impacts would require staffing reductions by freezing hiring across all agency activities.

It is important to note that if this request is rejected and ADEQ is forced to increase the Indirect charge percentages, that would require increasing the appropriation requests on Issues #2, 5, 6, 7, 8, 10, 11 and 15.

FEDERAL FUNDING AVAILABILITY:

ADEQ has performed a thorough review of the Infrastructure Investment and Jobs Act (IIJA), American Rescue Plan Act (ARPA) and Inflation Reduction Act (IRA), along with the Environmental Protection Agency and other Federal Agencies funding programs to identify potential funding. No federal funding for this issue is available. ADEQ continues to monitor and pursue all applicable federal funding opportunities.

PROMOTING EQUITABLE OUTCOMES:

As this request supports maximizing availability of the program funds, it will help allow ADEQ to continue to fulfill its mission to protect human health and the environment of Arizona, including groups who may be disproportionately impacted by environmental issues. For FY 2024, ADEQ is significantly expanding its outreach program to engage with all Arizonans. This initiative is funded primarily by the Indirect fund.

ADEQ consistently includes external voices and feedback in its decision-making processes. ADEQ also consistently obtains feedback from stakeholders and customers to support their compliance with environmental regulations, protecting people and the environment of Arizona. We will continue to engage with them to determine the best path forward to resolve fee revenue shortfalls.

OUTCOMES SUPPORTED:

ADEQ's annual operations are projected to contribute approximately \$80,000,000 to the Arizona economy just through professional and outside services contracting. This would equate to employment for close to 1,400 Arizonans. Significantly more economic benefit is realized through facilitating business development by issuing fast, environmentally protective permits.

This issue incorporates the Governor's strategic initiative of Building a Resilient Arizona and Securing Our Water Future.

- This funding will lessen the burden on the funds supporting our water programs which are mandated with:
 - Protecting Arizona's drinking water, surface water, and groundwater for future use.
 - Monitoring, protecting, and cleaning up Arizona's waters to ensure availability for the future.

PERFORMANCE MEASURES TO QUANTIFY SUCCESS OF THE SOLUTION:

ADEQ Strategic Plan Metric for this issue:

#2 Establish a long-term funding strategy for the Agency - Percent of healthy funds through the next 5 years - Goal 100%.

Title: Ongoing General Fund Appropriation to Mitigate Water Quality Fee Fund (WQFF) Structural Deficit

Issue Number: # 2

COST:

General Fund Ongoing Appropriation	\$9,500,000
Water Quality Fee Fund Ongoing Appropriation	\$9,500,000
TOTAL	\$9,500,000

SUMMARY:

ADEQ requests an ongoing \$9.5M general fund appropriation transferred into the ADEQ Water Quality Fee Fund (WQFF). Current revenues deposited into the WQFF have been grossly insufficient to develop and maintain state and federally mandated programs that protect Arizona water resources. An ongoing appropriation would be used to implement statutorily mandated programs and functions that are essential to protect water quality and assure safe drinking water for all Arizonans.

BACKGROUND:

Between 2008-2011, many ADEQ programs transitioned from being largely general-funded to largely fee-funded, with varying results. Since transitioning to fees, revenues deposited into the WQFF have been grossly insufficient to develop and maintain state and federally mandated programs designed to protect the quality of Arizona's drinking water, groundwater and surface water. After numerous attempts to address WQFF revenue insufficiency, ADEQ was successful in 2022 in obtaining a one-time general fund appropriation to restart critical programs, and received authority to increase existing fees to support all programs funded by WQFF.

After the 2022 legislation took effect, ADEQ immediately undertook a robust WQFF rule stakeholder engagement process, with an expectation of obtaining full fee authority in rule by the end of FY 2023. New revenue would be used to implement statutorily-mandated programs and functions including the Arizona Aquifer Protection Program, portions of the federally-delegated Safe Drinking Water Program, the Water Reuse Program, Drinking Water and Wastewater Operator Certification Programs, pesticide regulation and monitoring, portions of the federally-mandated Clean Water Act programs, the Arizona Surface Water Protection Program and rule writing, administrative appeals response and other necessary government functions.

Although stakeholders agreed that full funding is reasonable and necessary to secure Arizona's water future, strong opposition to the fee rule developed because the level of increase necessary to mitigate the funding shortfall was too significant. As a result of these discussions, stakeholders supported an FY 2024 general fund appropriation to WQFF and a fee increase limited to inflationary increases only.

This ongoing appropriation request is to also accommodate the inflation limited fee increase, which took effect on 8/4/23, and permanently provide sufficient funding for WQFF.

PROPOSED SOLUTION TO RESOLVE THE ISSUE:

An ongoing general fund appropriation to the WQFF will allow ADEQ to continue protecting Arizona's waters as explained above.

OPTIONS CONSIDERED:

ADEQ considered several alternatives, including:

- Covering all WQFF expenditure needs through increased or newly established fees. As discussed above, this approach was not supported by stakeholders.
- ADEQ also considered alternative sources of funding, such as Senate Bill 1391 (2023 first regular session) that proposed using the Lottery Fund as a permanent source of funding for the WQFF and reducing or eliminating sweeps from other ADEQ funds.

WHY IS THE RECOMMENDED OPTION THE BEST OPTION?

ADEQ is recommending the proposed solution for the following reasons:

- Stakeholders are most likely to support this option, because it offsets a portion of the fees incurred by permittees.
- Demand on other ADEQ funds, from internal and external fund sweeps and from increased programs scope and cost, has eliminated ongoing internal transfers as a viable long-term strategy.

6000 - Personal Services	\$3,786,478
6100 - Employee Related Expenditures	\$1,351,209
6200 - Professional-Outside Services	\$2,230,513
6500 - Travel-In-State	\$50,712
6600 - Travel-Out-of-State	\$25,333
6800 - Aid to Organizations-Individuals	\$1,131
7000 - Other Operating Expenditures	\$98,386
8400 - Capital Equipment	\$45,238
8500 - Non-Capital Equipment	\$6,324
9000 - Cost Allocation-Indirect Costs	\$1,904,656
Total Expenditures	\$9,499,980

Water Quality Fee Fund \$9.5M Cash Infusion FY24 Budget

IMPACT OF NOT FUNDING:

Not receiving this funding will result in:

- ADEQ needing to reduce the number of staff conducting the above-mentioned work. Prior general fund appropriations allowed ADEQ to hire the necessary technical expertise to meet statutory, audit and environmental responsibilities. A reduction in funding in FY 2025 will result in ADEQ having insufficient funds to maintain those staffing levels and would result in the Water Quality Division not meeting state and federal statutory or delegation mandates.
- The number of Arizona residents consuming drinking water that does not meet federal health standards will increase. ADEQ will be unable to adequately respond to new federal drinking water standards.
- ADEQ will be unable to fully respond to the 2021 Auditor General Findings (bring known contaminated surface waters back into compliance with federal safe standards; monitor groundwater for pesticides and other contaminants; establish water quality standards in rule; and other activities that have been delayed because of budget shortfalls).
- Inspections of mines, wastewater treatment plants, discharging industrial facilities and other activities regulated under federally-delegated programs or state law will decrease, increasing the risk of undetected releases of environmental contaminants.
- ADEQ is the lead agency for the State-wide Water Emergency Team (WET), which
 responds to emergency drinking water contamination and outage situations. In this role,
 ADEQ coordinates and mobilizes the resources of the State (WIFA, DEMA, ADWR, etc.)
 to restore clean and safe drinking water when a regulated drinking water system is
 technically or financially incapable of doing so. ADEQ is the most appropriate agency to
 coordinate and lead WET, but funding shortfalls will diminish ADEQ's ability to hire and
 retain technical experts critical to this function.

FEDERAL FUNDING AVAILABILITY:

ADEQ's Water Quality Division has performed a thorough review of the Infrastructure Investment and Jobs Act (IIJA), American Rescue Plan Act (ARPA) and Inflation Reduction Act (IRA), along with the Environmental Protection Agency and other Federal Agencies funding programs to fund this issue, and is already leveraging all available federal funding.

PROMOTING EQUITABLE OUTCOMES:

As this request supports healthy sustained program funds, it will assist in allowing ADEQ to continue to fulfill its mission to protect human health and the environment of Arizona, including groups who may be disproportionately impacted by environmental issues.

ADEQ consistently includes external voices and feedback in its decision-making processes. ADEQ also consistently obtains feedback from its stakeholders and customers to support their compliance with environmental regulations, protecting people and the environment of Arizona. ADEQ has already engaged in a robust stakeholder effort related to this issue, and this option was identified as the most viable and supported by stakeholders and the legislature.

OUTCOMES SUPPORTED:

ADEQ's operations funded by WQFF are projected to contribute approximately \$5,000,000 to the Arizona economy through professional and outside services contracting; this would equate to employment for close to 80 Arizonans.

This issue incorporates the governor's strategic initiative Building a Resilient Arizona and Securing Our Water Future:

- The Water Quality Division is charged with protecting Arizona's drinking water, surface water, and groundwater for future use.
- Having sufficient funding to monitor, protect, and clean up Arizona's waters ensures availability for the future.

PERFORMANCE MEASURES TO QUANTIFY SUCCESS OF THE SOLUTION:

ADEQ Strategic Plan Metric for this issue:

#2 Establish a long-term funding strategy for the Agency - Percent of healthy funds through the next 5 years.

#4 Develop and Implement a State vision to address PFAS contamination.

#7 Assume primacy for UIC and CCR Programs.

#8 Address Known, Ongoing, Unauthorized Impacts to human health and the environment.

Title: Fund Water Quality Assurance Revolving Fund (WQARF) At Statutorily Mandated Level Issue Number: #3 COST:

General Fund Ongoing Appropriation Per Statute

\$1,400,000

SUMMARY:

ADEQ requests removal of the "Notwithstanding" line item from the annual Budget Reconciliation Bill (BRB) for the "appropriation limit; water quality assurance revolving fund". This request corresponds with Issue #4 which moves all Municipal Water Tax revenues from WQARF to the Safe Drinking Water Fund. As described below, these requests will support removal of expenses from the revenue-challenged Water Quality Fee Fund (WQFF) as described in Issue #2 and will provide critical funding for the operation of the Safe Drinking Water program including identification and assessment of new sources of contamination and partially fund the anticipated significant new cost of PFAS mitigation. The funding amount is approximate, it will vary slightly each year and is dependent upon the other revenue received by WQARF. The WQARF fund is a non-appropriated fund controlled directly by statute.

BACKGROUND:

A.R.S. §49-282 requires that WQARF shall be assured of an annual funding amount of \$18,000,000. At the beginning of each fiscal year, the state treasurer transfers the sum of \$15,000,000 to the WQARF Fund from the corporate income tax as collected pursuant to A.R.S. §43-1111. At the end of each fiscal year, the director is to certify to the governor, the state treasurer, the president of the senate and the speaker of the house of representatives the amount of monies deposited into WQARF. At the end of the fiscal year the state treasurer shall adjust the \$15,000,000 transfer of corporate income tax so that, when combined with monies deposited in the fund during that fiscal year, the fund receives \$18,000,000 each fiscal year. Currently, WQARF receives approximately \$2,200,000 from other revenues annually, including approximately \$600,000 from the Municipal Water Tax. The intent is to pair this request with Issue #4 to allow redirection of Municipal Tax revenues from WQARF to the Safe Drinking Water Fund, and use the full statutorily-defined amount of the General Fund to meet the WQARF funding requirement.

Each year the Budget Reconciliation Bill has added the line item, which ADEQ now requests to be removed. The BRB has read as follows: "Notwithstanding section 49-282, Arizona Revised Statutes, the appropriation from the state general fund to the water quality

assurance revolving fund established by section 49-282, Arizona Revised Statutes, for FY 2023-2024 may not exceed \$15,000,000."

PROPOSED SOLUTION TO RESOLVE THE ISSUE:

This request provides an approximate \$1,400,000 to the WQARF Fund while the request in Issue #4 removes an approximate \$600,000 of additional revenue to be deposited into the Safe Drinking Water Fund, instead of WQARF. The intent is to reduce the Safe Drinking Water program's dependency on partial funding from the revenue-deficient WQFF and to fund WQARF at the statutorily-mandated level to meet critical mission needs described above. This budget package includes a request for WQFF in Issue #2 to continue the funding provided in FY 2024 from the General Fund. See table below for a list of supporting requests in this budget package for WQFF.

Issue #	Request	Receiving Fund	Source	Amount	WQFF Impact
#1	Cash infusion	Indirect (GF)	General Fund	\$14,500,000	\$3,522,544
#2	Cash infusion	WQFF	General Fund	\$9,500,000	\$9,500,000
#3	Remove Notwithstanding Clause	WQARF	General Fund	\$1,400,000	(NA - SDWF)
#4	Remove Municipal Tax Cap	SDWF	WQARF	\$600,000	\$600,000

The funding will be used for:

 Funding will provide critical resources to maintain operation of critical funding for the operation of the Safe Drinking Water program including identification and assessment of new sources of contamination and partially fund the anticipated significant new cost of PFAS mitigation.

OPTIONS CONSIDERED:

This request supports, in combination with Issue #4, reduction of expenses from the WQFF.

- A considered and pursued option was to significantly increase fees, although ADEQ experienced strong opposition to the fee rule developed because the level of increase necessary to mitigate the funding shortfall was too significant.
- No other options have been identified to fully fund WQARF.

WHY IS THE RECOMMENDED OPTION THE BEST OPTION?

This request corresponds with issue #4 "Reduce Expenses On Overburdened Water Quality Fee Fund by Removing Municipal Water Tax Cap For Safe Drinking Water Fund" and is intended to offset the loss of revenues to WQARF that it will cause. This request has minimal additional cost impact on the funding source.

IMPACT OF NOT FUNDING:

As this request ties to the revenue-challenged WQFF, the impact of not funding this request would be to begin reducing expenses by cutting back on mandated program activities within the Water Quality Division and WQARF. Long term impacts would require staffing reductions by freezing hiring across impacted agency activities and also would hinder ADEQ's efforts to address emerging PFAS contamination across the state.

FEDERAL FUNDING AVAILABILITY:

ADEQ has performed a thorough review of the Infrastructure Investment and Jobs Act (IIJA), American Rescue Plan Act (ARPA), and Inflation Reduction Act (IRA), along with the Environmental Protection Agency and other Federal Agencies funding programs to fund this issue; no federal funding for this issue is available. ADEQ continues to monitor and pursue all applicable federal funding opportunities.

PROMOTING EQUITABLE OUTCOMES:

As this request supports healthy sustained program funds, it will assist in allowing ADEQ to continue to fulfill its mission to protect human health and the environment of Arizona, including groups who may be disproportionately impacted by environmental issues.

ADEQ consistently includes external voices and feedback in its decision-making processes. ADEQ also consistently obtains feedback from its stakeholders and customers to support their compliance with environmental regulations, protecting people and the environment of Arizona. We will continue to engage with them to determine the best path forward to resolve the shortfalls from fees and known and anticipated ongoing shortfalls in WQARF.

OUTCOMES SUPPORTED:

This issue incorporates the governor's strategic initiative Building a Resilient Arizona and Securing Our Water Future:

- This issue supports the funding for the Water Quality Division which is charged with protecting Arizona's drinking water, surface water, and groundwater for future use.
- Having sufficient funding to monitor, protect, and clean up Arizona's waters ensures availability for the future.

PERFORMANCE MEASURES TO QUANTIFY SUCCESS OF THE SOLUTION:

ADEQ Strategic Plan Metric for this issue:

#2 Establish a long-term funding strategy for the Agency - Percent of healthy funds through the next 5 years - Goal 100%.

#4 Develop and Implement a State vision to address PFAS contamination

#7 Assume primacy for UIC and CCR Programs

#8 Address Known, Ongoing, Unauthorized Impacts to human health and the environment.

Title: Redirect All Municipal Water Tax to the Safe Drinking Water Fund

Issue Number: #4

COST:

Safe Drinking Water Fund Ongoing Appropriation increase

\$600,000

SUMMARY:

This request is for removal of the \$1,800,000 limit in A.R.S §42-5304, Disposition of Revenues, to allow deposit of all Municipal Water Tax revenue into the Safe Drinking Water Fund (SDWF). This request also includes an ongoing appropriation increase for the SDWF. This request corresponds with Issue #3 which removes the Budget Reconciliation Bill "Notwithstanding" limit from the Water Quality Assurance Revolving Fund (WQARF). As described below, these requests will support removal of expenses from the revenuechallenged Water Quality Fee Fund (WQFF).

BACKGROUND:

A.R.S. § 42-5304 limits the amount of net revenues collected under this article to the first \$1,800,000 for the SDWF, established pursuant to A.R.S. §49-360, placing the remaining net revenues into WQARF, pursuant to A.R.S. §49-282. The Safe Drinking Water program currently uses approximately \$2,600,000 of the WQFF for operational expenses. The WQFF, as shown in issue #2, is significantly revenue-challenged and the additional expenses paid for by the WQFF for the Safe Drinking Water program contribute to this revenue shortfall. Current revenues deposited into the WQFF have been grossly insufficient to develop and maintain state and federally mandated programs designed to protect the quality of Arizona's drinking water, groundwater and surface water. Details of the Safe Drinking Water program FY 2024 budgeted expenses paid out of the WQFF are shown in the table below.

6000 - Personal Services	\$963,163	
6100 - Employee Related Expenditures	\$311,915	
6200 - Professional-Outside Services	\$796,829	
7000 - Other Operating Expenditures	\$4,000	
9000 - Cost Allocation-Indirect Costs	\$527,557	
Total Expenditures	\$2,603,464	

Safe Drinking Water WQFF FY24 Budget

PROPOSED SOLUTION TO RESOLVE THE ISSUE:

This request for the Safe Drinking Water Fund (SDWF) is partnered with issue #3 and is intended to reduce use of the challenged WQFF by the Safe Drinking Water program. This solution provides an approximate \$600,000 in revenue to the Safe Drinking Water Fund from the Municipal Water Tax by removing the limit set by A.R.S §42-5304. Currently surplus revenue from the Tax goes to the Water Quality Assurance Revolving Fund (WQARF). See table below for a list of supporting requests for WQFF.

Issue #	Request	Receiving Fund	Source	Amount	WQFF Impact
#1	Cash infusion	Indirect (GF)	General Fund	\$14,500,000	\$3,522,544
#2	Cash infusion	WQFF	General Fund	\$9,500,000	\$9,500,000
#3	Remove Notwithstanding Clause	WQARF	General Fund	\$1,400,000	(NA - SDWF)
#4	Remove Municipal Tax Cap	SDWF	WQARF	\$600,000	\$600,000

The increase in revenue and appropriation will be used for existing program expenses currently funded by WQFF, no new expenses are added. A legislative action will accompany this budget request for a statutory change to remove the Municipal Water Tax cap from A.R.S §42-5304.

OPTIONS CONSIDERED:

This request supports reduction of expenses of the WQFF.

- A considered and pursued option was to significantly increase fees. ADEQ experienced strong opposition to the fee rule developed because the level of increase necessary to mitigate the funding shortfall was too significant.
- Another option would be to increase the amount of the General Fund request for that fund.

WHY IS THE RECOMMENDED OPTION THE BEST OPTION?

This request is partnered with issue #3 "Reduce Expenses On Overburdened Water Quality Fee Fund by Removing Municipal Water Tax Cap For Safe Drinking Water Fund" and is intended to offset the loss of revenues to WQARF that it will cause. This request has no additional cost or fee impact on the funding source, it moves it from one program to another.

IMPACT OF NOT FUNDING:

As this request ties to many programmatic funds, the impact of not funding this request would be to begin reducing expenses by cutting back on mandated programs and support activities. Long term impacts would require staffing reductions by freezing hiring across impacted agency activities.

FEDERAL FUNDING AVAILABILITY:

ADEQ Safe Drinking Water Program is currently utilizing the maximum available Infrastructure Investment and Jobs Act (IIJA) grant programs through WIFA on the setasides and emerging contaminants grants. The American Rescue Plan Act (ARPA) and Inflation Reduction Act (IRA), along with the Environmental Protection Agency and other Federal Agencies funding programs have been researched for opportunities to fund this issue; no other federal funding for this issue is available. ADEQ continues to monitor and pursue all applicable federal funding opportunities.

PROMOTING EQUITABLE OUTCOMES:

As this request supports healthy sustained program funds, it will help allow ADEQ to continue to fulfill its mission to protect human health and the environment of Arizona, including groups who may be disproportionately impacted by environmental issues. Particularly, this request will support healthy drinking water for all Arizonans, including small water systems in disadvantaged communities.

ADEQ consistently includes external voices and feedback in its decision-making processes. ADEQ also consistently obtains feedback from stakeholders and customers to support their compliance with environmental regulations, protecting people and the environment of Arizona.

OUTCOMES SUPPORTED:

This issue incorporates the governor's strategic initiative Building a Resilient Arizona and Securing Our Water Future:

- The Water Quality Division is charged with protecting Arizona's drinking water, surface water, and groundwater for future use.
- Having sufficient funding to monitor, protect, and clean up Arizona's waters ensures availability for the future
- Ensuring water providers have sufficient technical, managerial, and financial capabilities provides resiliency as water challenges, including quality and quantity, arise.

PERFORMANCE MEASURES TO QUANTIFY SUCCESS OF THE SOLUTION:

ADEQ Strategic Plan Metric for this issue:

#2 Establish a long-term funding strategy for the Agency - Percent of healthy funds through the next 5 years - Goal 100%.

Title: Continuation of Successful Voluntary Vehicle Repair and Retrofit Program

Issue Number: #5

COST:

Air Quality Fee Fund Ongoing Appropriation Increase

\$2,900,000

SUMMARY:

ADEQ requests an ongoing appropriation increase of \$2,900,000 in order to use existing revenue to offer the highly successful and popular Voluntary Vehicle Repair Program (VVRP) to all eligible Arizonans. The program is currently operating under a first-come first-served basis, as funding permits, limiting the number of residents who are able to take advantage of the program. This ongoing appropriations request will also result in a substantial reduction in air pollutants.

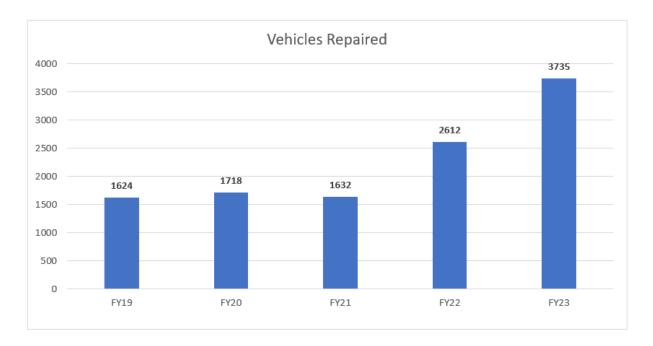
BACKGROUND:

ADEQ's statutorily-mandated VVRP¹ is designed to expedite reduction of emissions from vehicles that have failed an emissions test by helping vehicle owners offset the cost of emissions equipment repair. This program is available to residents in Maricopa, Pima and Pinal counties who are required to emissions test their vehicle for registration purposes.

Since 2017, VVRP has assisted with repair of over 11,000 vehicles, resulting in elimination of over 1,250 tons of air contaminants. The demand for this program has soared as more residents are participating, resulting in a substantial reduction in air pollutants.

Since statutory enhancements were made in 2021, VVRP has seen a record number of participants. In fact, FY 2023 saw the largest number of participants since the program was relaunched by ADEQ in late 2017. In FY 2023 alone, VVRP achieved the following results:

- 3,735 vehicles were repaired
- \$2.89M provided for customer vehicle repair costs
- 258 tons of emissions reduced



Previously, a balance in the VVRP fund provided all customers with eligible vehicles the opportunity to participate in the program. However, the balance has been greatly reduced—almost to zero – due to increased participation. In July 2023, ADEQ began operating the program on a first-come, first-served basis, limiting the number of customers who can participate by approximately half of FY 2023 levels.

An increase in demand is depleting the program's funds, and the only source of replenishment is a \$10.00 diesel fee.² and the need to limit the program to a first-come, first-served basis.

People living in Maricopa County and other areas of the state are routinely exposed to unhealthy levels of contamination caused by internal combustion engine vehicles including ground level ozone and other hazardous air pollutants. These pollutants are known to cause more frequent or worsening occurrences of asthma, emphysema, bronchitis and other lung related ailments.³ In fact, the American Lung Association named the city of Phoenix as one of the "top 5 worst cities in the nation for ozone pollution."⁴

In addition to health and quality of life impacts, the prolonged nonattainment of the federal standards has cost Arizona an estimated \$107 million dollars annually.⁵ That impact could

⁵ "Impacts of Ozone Nonattainment," Maricopa Association of Governments, <u>https://azmag.gov/Programs/Environmental/How-Ozone-Impacts-the-Maricopa-Region</u> (date accessed: 6/28/2023).

² <u>https://www.azleg.gov/viewdocument/?docName=https://www.azleg.gov/ars/49/00551.htm</u>

³ "Health Effects of Ozone Pollution", U.S. Env'tl Prot. Agency, <u>https://www.epa.gov/ground-level-ozone-pollution/health-effects-ozone-pollution</u> (date accessed: 6/28/2023); "Health and Environmental Effects of Hazardous Air Pollutants," U.S. Env'tl Prot. Agency, <u>https://www.epa.gov/haps/health-and-environmental-effects-hazardous-air-pollutants</u> (date accessed: 6/28/2003)

⁴ "Phoenix Ranked 5th in Nation for Ozone Pollution; Report Reveals Nationwide Disparities for People of Color," American Lung Association, April 18, 2023, <u>https://www.lung.org/media/press-releases/az-sota-we</u> (date accessed: 6/28/2023).

reach more than \$250 million dollars annually if ozone levels are not brought back into compliance with federal standards as soon as possible. Furthermore, if ozone levels are not reduced, Arizona could be placed under a Federal Implementation Plan (FIP) and thus be regulated by the federal government for ozone. In Arizona, motor vehicles are one of the most significant contributors to the ozone problem.⁶

PROPOSED SOLUTION TO RESOLVE THE ISSUE:

To continue this effective program to meet the public demand, ADEQ seeks authority to permanently use existing revenue from the Air Quality Fee Fund (AQFF) to fund VVRP. Specifically, ADEQ requests an ongoing annual appropriation of \$2,900,000, from AQFF to VVRP in order to allow all residents with eligible vehicles the opportunity to participate. This level of ongoing funding would allow ADEQ to facilitate the removal of an additional (approx.) 197 tons of vehicle-related air contaminants annually.

The funds will be used for vehicle repairs (up to \$900 per vehicle) and a small administrative fee paid to the contractor for processing (\$20/vehicle).

OPTIONS CONSIDERED:

- Increase VVRP fund revenue by increasing the heavy-duty diesel vehicle registration air quality fee from \$10 to \$28 per vehicle. This choice passes along a vehicle fee increase to residents who register their heavy-duty diesel vehicles in the state.
- Continue administering the program on a first-come, first-served basis, allowing a limited number of residents with eligible vehicles to participate each month.

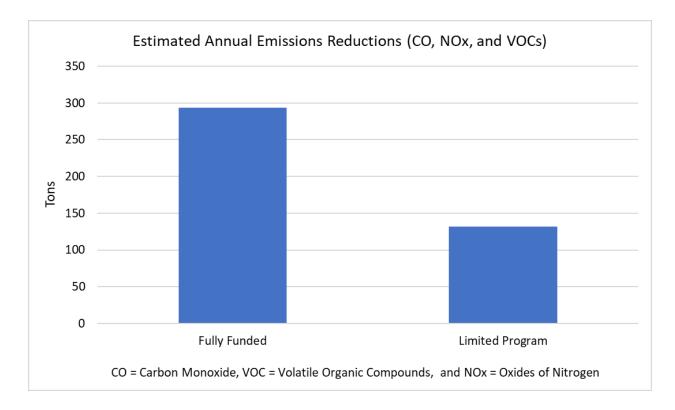
WHY IS THE RECOMMENDED OPTION THE BEST OPTION?

ADEQ's recommended option is an ongoing increase in appropriation from the Air Quality Fee Fund. Existing Air Quality Fee Fund revenues will support this increase, without having to increase the heavy-duty diesel fee, which would apply a disproportionate fiscal burden on this small segment of registered vehicles.

IMPACT OF NOT FUNDING:

Without additional funding, ADEQ must administer a limited version of VVRP that does not provide maximum public and environmental benefit. Operating VVRP on a first-come, firstserved basis will exclude residents and prevent them from participating in this program and benefitting from repair cost savings, and reduce the state's ability to deliver substantial, proven and quantifiable emissions reductions for cleaner air. There is a noticeable negative impact to air quality by not operating VVRP at its full capacity.

⁶ State Tier 1 CAPS Trends (xlsx). Criteria Pollutants State Tier 1 for 1990-2022., Air Pollutant Emission Trends Data. Env'tl. Prot. Agency. https://www.epa.gov/system/files/other-files/2023-04/state_tier1_caps_05Apr2023_Ktons.xlsx (Last accessed Jun. 1, 2023).



FEDERAL FUNDING AVAILABILITY:

ADEQ Vehicle Emissions Control has performed a thorough review of the Infrastructure Investment and Jobs Act (IIJA), American Rescue Plan Act (ARPA) and Inflation Reduction Act (IRA), along with the Environmental Protection Agency and other Federal Agencies funding programs to fund this issue, and determined that no federal funding for this issue is available.

PROMOTING EQUITABLE OUTCOMES:

ADEQ's VVRP program has extensive knowledge and experience using communications strategies to improve the customer experience. Continuation of funding will allow ADEQ to comprehensively promote VVRP to all of the community and most importantly to underserved and marginalized groups. Continuation of funding will:

- Improve customers' access to applying for the program
- Enhance customers' ability to locate an approved repair facility quickly
- Continue improvements to online communications
- Enhance specific communications based on demographic profiles at emissions testing stations that are located in underserved and marginalized communities
- Enhance outreach tactics and strategies that are more compatible to target marginalized communities, such as collaboration with non-profit organizations to increase participation in those communities

ADEQ has conducted research and used a combination of methodologies to build a customer profile and use the feedback in the decision-making process to inform program improvements and changes. The changes implemented as a result of this user feedback and analysis led to record-breaking participation in VVRP. These activities included but were not limited to:

- Online surveys: Distributed to both customers who used the program and those that did not.
- Telephone interviews: Voice of customer that included both customers who used the program and those that did not.
- Focus Groups with repair facilities that are a part of ADEQ's VVRP.
- Analysis of program data related to the groups of population that completed the program and the groups that did not utilize the program after signing up.

OUTCOMES SUPPORTED:

This issue incorporates the Governor's strategic initiative of Building a Resilient Arizona by:

• Improving air quality for healthier, more resilient communities by reducing harmful pollutants that contribute to climate change.

This issue incorporates two of ADEQ's strategic initiatives:

- Provide Arizonans enhanced community engagement by providing the opportunity for over 1.8M vehicle owners who must register their vehicles in Areas A or B to engage with the Agency through this popular program.
- Secure sustainable program funding by securing funding sources to allow the program to continue at its maximum potential.

PERFORMANCE MEASURES TO QUANTIFY THE SUCCESS OF THE SOLUTION:

ADEQ has multiple performance measures that are designed to ensure the agency is meeting its mission. The performance measures affected by VVRP are as follows:

- VVRP FY 2024 goal of 1,900 vehicles that pass emissions and associated tons per year emission reductions.
- Repair cost savings to vehicle owners who fail emissions and participate in VVRP.

Title: Avoid Unilateral Federal Action Against Arizona for Clean Air Act Violation

Issue Number: #6

COST:

Air Quality Fee Fund (AQFF) Ongoing Appropriation Increase

\$ 298,500

SUMMARY:

ADEQ is requesting an ongoing increase in AQFF appropriations to hire two additional Air Quality Division employees. These staff members would assist in drafting and submitting backlogged state implementation plans (SIPs) as well as assist with planning tasks associated with anticipated federal air quality standard and rule changes. Completing this work is critical to expediting air quality improvements and preventing unilateral federal government action against Arizona, potentially including sanctions and issuance of federal implementation plans (FIPs).

BACKGROUND:

ADEQ is mandated by state statute and the federal Clean Air Act (CAA) to develop SIPs to implement, maintain and enforce the National Ambient Air Quality Standards (NAAQS). The creation of SIPs involves substantial technical work such as creation of emission inventories and modeling, as well as substantial planning work and legal analysis to help put enforceable control measures in place to reduce air pollution. This process is mandated by federal law and generally takes 12-24 months.

Existing resource shortages are further exacerbated by proposed reductions to the NAAQS for particulate matter with a diameter of 2.5 micrometers or less ($PM_{2.5}$) and ozone (O_3), anticipated federal rule changes for regional haze and power plants, and drought and extreme heat conditions currently being experienced in Arizona.

If planning efforts are not accelerated to manage air pollutant concentrations, the U.S. Environmental Protection Agency (EPA) is mandated to do it for us — at a very high cost to Arizona residents and the environment.

ADEQ currently has seven (7) SIPs that are backlogged:

- Four (4) particulate matter with a diameter of 10 micrometers or less (PM₁₀) nonattainment area SIPs.
- Two (2) sulfur dioxide (SO₂) nonattainment area SIPs.
- One (1) lead (Pb) nonattainment area SIP.

In addition to these SIPs, ADEQ is currently working on five (5) other non-backlogged SIPs for Yuma ozone, Yuma PM₁₀, regional haze, and state rule amendments for ethanol in fuels and smoke management. Additionally, it is anticipated that additional SIPs will need to be developed for amended NAAQS and federal rules in FY 2025.

This has extended ADEQ's current capacity to the limit. Additional staff will provide ADEQ with the ability to finalize and submit the required SIPs in a timely manner to avoid the repercussions of non-compliance.

PROPOSED SOLUTION TO RESOLVE THE ISSUE:

This request is for an appropriation increase, using existing revenue, from the AQFF which will allow ADEQ to hire additional staff to support SIP development. The staff are needed to address the critical mission work described above.

OPTIONS CONSIDERED:

ADEQ has considered the following alternative options to address this challenge:

- Reprioritization of AQFF allocation from other programs.
- Use of other ADEQ program funds.

WHY IS THE RECOMMENDED OPTION THE BEST OPTION?

ADEQ is recommending the proposed solution for the following reasons:

- Revenues from AQFF are sufficient to support the ongoing increased appropriation. Federal grants to support this activity are not available.
- Current air quality division staff do not have the capacity to take on this additional work
- Other ADEQ funds are either fully utilized for program mandates or the allowable use prevents funding transfers.
- Use of AQFF is consistent with the larger purpose of the fund.
- The additional appropriation will be used to hire two (2) additional full-time employees (FTE) at \$298,500 (salary, employee-related expenses, and indirect costs) to support SIP development for Arizona.

IMPACT OF NOT FUNDING:

<u>Health impacts</u>: Concentrations of air pollutants above the NAAQS contribute to a wide variety of adverse health effects, including:

- Lead (Pb) can affect development of the central nervous system in young children, resulting in neurodevelopmental effects such as lowered IQ and behavioral problems.
- Nitrogen oxide (NO₂) and sulfur dioxide (SO₂) have been associated with respiratory symptoms and respiratory-related emergency department visits.
- Particulate matter, both in the form of PM₁₀ and PM_{2.5}, are classes of inhalable particles so small that it can move deep into lungs and the bloodstream, and can cause or exacerbate heart or lung diseases such as asthma or chronic obstructive pulmonary disease (COPD).
- Ozone (O₃) can cause a variety of respiratory health effects, including inflammation of the lining of the lungs, reduced lung function, and respiratory symptoms such as cough, wheezing, chest pain, burning in the chest, and shortness of breath.

The regulations included in the SIPs reduce pollution in areas not meeting the NAAQS. Therefore, without adequate resources to develop the necessary SIPs, Arizonans in the state's nonattainment areas are exposed to air pollution that is not protective of public health.

<u>Economic Impacts</u>: The biggest economic threat of failing to submit required SIPs is the risk that EPA will use its authority under the Clean Air Act (Section 179) to impose sanctions against the state for failing to submit the required SIPs. The following are examples of sanctions EPA may impose if SIPs are not submitted on time or are not approved by EPA:

- Highway sanctions: Arizona could lose federal highway funding for infrastructure projects in nonattainment areas if EPA uses its authority to impose sanctions against the state for failing to submit the required SIPs. EPA has already taken this type of action in Arizona. Beginning December 7, 2022, federal highway funding became unavailable for projects in the Hayden (AZ) nonattainment area because a SIP aimed at correcting previous deficiencies (sulfur dioxide) has not yet been submitted for that area. If EPA chose to take similar action in more populated areas such as Maricopa County, the impact on road construction and maintenance could be catastrophic.
- Offset sanctions: Companies doing business in nonattainment area will be subjected to the "2-for-1" offset sanction if EPA finds that a state failed to submit a SIP. This means that a company in the state's nonattainment areas⁷ would be required to offset any increase in emissions with costly controls or reduced production at a ratio of emission reductions to increased emissions of 2 to 1. Offset sanctions for the Hayden area (for sulfur dioxide) were also triggered on June 7, 2022 as a SIP correcting previous deficiencies has not yet been submitted.

Additionally, if the state fails to submit and/or obtain EPA approval for a SIP, EPA has the legal obligation to unilaterally promulgate Federal Implementation Plans (FIPs) to take the place of Arizona's missing or inadequate SIPs within two years of the finding. This outcome is not in the state's best interest because FIPs almost always require businesses and individuals to spend more money and time on additional control measures to reduce air pollution than a SIP would require.

In these cases, the EPA would likely impose more stringent controls on the biggest air pollutant generators, even minor sources, including home builders, commercial building construction companies, road construction, and sand and gravel companies. This happened following the EPA's partial disapproval of ADEQ's regional haze SIP in 2012 where cost-prohibitive control technologies and unreasonably low emissions limits were imposed on Cholla Generating Station and three coal-fired generating stations across Arizona⁸.

In light of Arizona's continued nonattainment status in multiple areas and ADEQ's limited resources to process the backlog of required SIPs, companies hoping to expand within or

 $^{^{7}}$ PM₁₀, PM_{2.5}, O₃ or SO₂ nonattainment areas.

⁸ Following aggressive negotiations with EPA and plant operators, Arizona was able to identify measures that resulted in equal or better environmental outcomes and also saved businesses \$533 Million.

relocate to the state will experience increased operating costs, imposition of more stringent regulations, and a limited ability to grow their businesses in these non-attainment areas--or decide to forgo Arizona altogether.

FEDERAL FUNDING AVAILABILITY:

ADEQ Air Quality Division has performed a thorough review of the IIJA, IRA and American Rescue Plan Act (ARPA), along with the Environmental Protection Agency and other Federal Agencies funding programs to fund this issue, and determined that no federal funding for this issue is available.

PROMOTING EQUITABLE OUTCOMES:

This funding request, if granted, will allow for SIPs to be developed for nonattainment areas across Arizona in a timelier manner and positively impact historically underserved, marginalized and adversely affected groups. These plans help to ensure that an area has adequate and enforceable control measures in place to limit air emissions from local sources, protecting the local community including the groups mentioned above from unhealthy air quality. These plans also allow for all Arizonans, but especially those adversely affected by poor air quality in a nonattainment area, to engage with and provide input into how air emissions from significant sources are controlled.

Public engagement and working collaboratively with interested stakeholders is a core part of developing a state implementation plan. Ensuring that all stakeholders, including historically underserved, marginalized or adversely affected groups, are able share their opinions and preferences, ask questions, review pertinent technical information and participate in the decision-making process, particularly on which control measures are appropriate to be implemented, will be included in SIP development plans and timelines and then conducted as planned. The information provided by all stakeholders is vital to developing a robust and approvable plan for improving an area's air quality.

OUTCOMES SUPPORTED:

This issue aligns with the Governor's strategic initiative, <u>Water and the Environment</u>. Increasing our capacity to complete backlogged SIPs and ensure the timely submission of new SIPs required by NAAQS amendments will:

- Reduce air pollution and protect human health and the environment for all Arizonans, especially those in nonattainment areas and historically underserved communities.
- Strengthen and expand community engagement practices, transparency, and stakeholder cooperation, especially in historically underserved communities and nonattainment areas, by giving stakeholders a seat at the table throughout the SIP development process.

• Ensure that stakeholders in affected areas are able share their opinions and preferences, ask questions, review pertinent technical information and participate in the decision-making process, especially when considering air pollution control measures that may impact their communities.

PERFORMANCE MEASURES TO QUANTIFY SUCCESS OF THE SOLUTION:

ADEQ has multiple performance measures that are designed to ensure the agency is meeting its mission. The performance measure affected by backlogged SIPs described in this request is as follows:

• Reduce the number of SIPs that are overdue for submission to the EPA--a targeted reduction of SIPs currently in backlog by three (3) in FY 2025, with an additional reduction of one (1) in FY 2026.

Title: Strengthen Community Engagement for Air Quality Division Programs

Issue Number: #7 COST:

Air Quality Fee Fund (AQFF) Ongoing Appropriation Increase

\$462,000

SUMMARY:

ADEQ requests an ongoing increase in the AQFF appropriation to hire three additional air quality division employees. New staff would conduct community outreach and engagement associated with air quality permits, state implementation plans (SIPs), and voluntary air quality programs and provide air quality education for the public and regulated community. This request would allow ADEQ to more fully utilize existing revenue to comply with new federal requirements and provide Arizonans more opportunity to understand and engage in air quality issues affecting their community.

BACKGROUND:

3.2% of Arizonans routinely breath air that doesn't meet federal clean air standards. Providing these Arizonans a meaningful opportunity to learn about and participate in ADEQ decisions related to air quality improvement matters is essential to ADEQ's mission and will positively impact communities across Arizona. To ensure the best outcomes for our customers in the short- and long-term, ongoing outreach practices designed to engage and encourage participation among individuals, businesses and communities across Arizona must be integrated across the agency's entire air quality division.

ADEQ's air quality division has a shortage of resources with this type of expertise to carry out ongoing community engagement and outreach, beyond the current minimum required. This shortage, if not addressed, will prevent the agency from meeting certain federal air quality requirements, providing timely air quality permitting services to facilities and business customers, and offering air quality voluntary programs that positively impact the health and wellbeing of Arizona's communities.

Changes in public engagement requirements for State Implementation Plans (SIPs):

In December, 2022, the Environmental Protection Agency (EPA) proposed a rule that would increase the level of public engagement required to be performed by air planning agencies beyond public hearing requirements (the current minimum required).⁹. The rule will require agencies to provide comprehensive reports substantiating engagement activities, such as lists of stakeholders and summaries of engagement activities and stakeholder input.

⁹ "However, robust and meaningful public involvement in the development of a plan should sometimes go beyond the minimum requirement to hold a public hearing depending on who is most affected by and vulnerable to the impacts being addressed by the plan. The CAA section 111(d) program addresses existing facilities; however, communities may not have had a voice when the source was originally constructed, or previous outreach may have focused largely on engaging the sources and the industry itself." (https://www.federalregister.gov/documents/2022/12/23/2022-27557/adoption-and-submittal-of-state-plans-for-designated-facilities-implementing-regulations-under-clean#h-22).

Agencies will be expected to have staff with the expertise on board to facilitate these engagements and reporting requirements. Failure to meet the EPA's new requirements will result in ADEQ's SIPs being found to be incomplete and ultimately disapproved.¹⁰.

Ongoing meaningful community outreach efforts will become increasingly important as planning requirements under the Clean Air Act (CAA) increase over time.

Public engagement associated with air quality permits:

ADEQ air quality permit engineers have noted an increase in the number of air quality permits issued over the years.¹¹ and an increase in the time required to process permit applications, from 1.5 days to 2.3 days for general permits, and from 36.7 days to 89.6 days for individual permits. This increase in processing time, particularly for individual permits, can be partially attributed to increased interest from local communities and environmental groups whose goals are to ensure the permits being issued will not negatively impact air quality in adjacent communities, reflective of recent federal environmental justice requirements. Staff are also seeing a significant increase in permit-related questions from stakeholders.

While these inquiries are reducing the amount of time engineers can dedicate to processing permit applications (as per the required public notice, comment period and public hearing timelines), the uptick in inquiries also indicates that proactive, meaningful public engagement is missing from the permitting process. Proactively facilitating meaningful public engagement and participation throughout the permitting process will provide ADEQ with complete information, facilitate a clear understanding of the issues and available options, encourage implementable and timely solutions, and increase the acceptance of mutually-beneficial decisions among the public.

Voluntary Air Quality Improvement Programs:

ADEQ develops and manages a number of non-regulatory air quality improvement programs that support local neighborhoods, communities, schools and businesses such as the Idle Reduction Program, Air Quality Flag Program and the Travel Reduction Toolkit. ADEQ also leads projects and programs that respond to the Inflation Reduction Act (IRA) and the Bipartisan Infrastructure Law (BIL) through coordinating the agency's public comments, exploring opportunities for grant funding, writing and applying for IRA grants,

¹⁰ The EPA highlighted the importance of public engagement as part of its proposed disapproval of the San Joaquin PM2.5 SIP (California) on October 5, 2022 by stating that any required SIP revisions provide "an important opportunity for CARB [California Air Resources Board] and the District to identify potential adverse disparate impacts on the basis of race, color, or national origin from its revised Serious area plan for the 2012 annual PM2.5 [National Ambient Air Quality Standards] NAAQS and address them as appropriate".

2023: So far this year, 36 permits have been issued.

As permit workload increases, the number of inquiries and public engagement requirements will also increase.

¹¹ 2018: 13 permits were issued.

^{2019: 27} permits were issued.

^{2020: 28} permits were issued.

^{2021: 55} permits were issued.

^{2022: 68} permits were issued.

and designing and managing grant-funded IRA and BIL projects to benefit Arizona's communities, many with federal environmental justice components. All of these projects and programs are non-regulatory in nature, provide a significant benefit to the public and require community engagement leadership and expertise in order to be successful.

Through its voluntary programs, ADEQ creates the conditions for measurable reduction in regulated criteria air pollutants in nonattainment and near-nonattainment areas across Arizona, with emphasis on Ozone, NOx and VOC, and reductions in greenhouse gas emissions in line with the IRA and BIL. ADEQ reaches these goals through programs that create new opportunities for Arizona's communities to learn, participate, and make new choices that support a healthy local environment and contribute to improved air quality for all. This is why dedicated community engagement practices are so important.

PROPOSED SOLUTION TO RESOLVE THE ISSUE:

The appropriation increase would be used to hire three community engagement staff and supporting costs to strengthen community engagement activities within ADEQ's air quality programs.

Expenses would include:

- Three FTE's: \$407,025
 - This includes salary, ERE, and indirect costs for three environmental science specialists level 3 (grade 22).
- Travel expenses: \$38,000
 - This includes costs for lodging and meals associated with in-state travel.
- Supporting equipment and uniforms: \$1,575
 - This includes costs for cellphones and ADEQ logo shirts.
- Supporting outreach materials: \$15,400
 - This includes costs associated with creating educational materials, hosting inperson meetings, attending events, and producing promotional materials. The additional three (3 FTE) community engagement staff would be dedicated to the following activities:
- <u>State Implementation Plans (SIPs)</u>: Develop and deploy stakeholder engagement plans for the communities impacted by the development of the agency's SIPs, and any finalized amendments to federal law impacting Arizona.
- <u>Air quality permitting</u>: Develop and deploy stakeholder engagement plans for targeted, high-profile permitting actions including educational materials to help promote effective collaboration and communication between ADEQ, permittees and the community.
- <u>Voluntary programs</u>: Engage with stakeholders and local communities to promote, strengthen, expand and participate in ADEQ's current voluntary air quality improvement programs.
- <u>Air quality forecasts</u>: Develop and deploy stakeholder engagement plans to promote and educate the community about ADEQ-generated air quality forecasts and how air quality can impact human health.

- <u>Air quality customer service/inquiries</u>: Engage with county and city officials, stakeholders and community members regarding air quality complaints, compliance and enforcement issues.
- <u>Coalition building</u>: Investigate opportunities to collaborate with other state agencies, counties, cities and metropolitan planning associations to promote air quality improvements in Arizona.
- <u>General communications</u>: Assist with developing responses to air quality related media inquiries.

OPTIONS CONSIDERED:

ADEQ considered the following options:

- Through an additional appropriation, hire three community engagement practitioners (3 FTE) to strengthen community engagement for ADEQ's air quality programs (proposed solution).
- Reprioritization of AQFF allocation from other programs.
- Use of other ADEQ program funds.
- Adding engagement activities to the workload of existing employees.

WHY IS THE RECOMMENDED OPTION THE BEST OPTION?

ADEQ is recommending the proposed solution for the following reasons:

- Revenues from the AQFF are sufficient to support the ongoing increased appropriation. Federal grants to support these activities are not available.
- The existing appropriation is being fully utilized for critical program functions and should not be deprioritized to fund this effort.
- Other ADEQ funds are either fully utilized for program mandates or the allowable use prevents funding transfers.
- Current air quality division staff do not have the capacity or expertise to add engagement activities to their current workloads.

IMPACT OF NOT FUNDING:

When the community can become ADEQ's long-term partner in reducing air pollution, the solutions the agency and its communities co-design are more effective, longer-lasting, and reach more of Arizona's residents over time. When individuals, communities, schools and businesses commit to learning about air quality, participate in identifying air quality issues, transform their learning into organizational policy and local actions, and develop their own voluntary programs to benefit their communities and organizations, everyone benefits.

Failing to prioritize meaningful engagement by not funding community engagement staff will have immediate and long-term effects on the air quality division's ability to achieve positive results. Community engagement is a critical way for ADEQ to ensure transparency, inclusion and fair treatment in its processes, strengthen decision making, improve public notification and participation processes, comply with federal requirements, and complete work in a timelier manner. All of these benefits may be left unrealized if expert resources for meaningful engagement are inadequate or absent.

FEDERAL FUNDING AVAILABILITY:

The ADEQ Air Quality Division has performed a thorough review of the Infrastructure Investment and Jobs Act (IIJA), American Rescue Plan Act (ARPA) and Inflation Reduction Act (IRA), along with the Environmental Protection Agency and other Federal Agencies funding programs to fund this issue, and determined that no federal funding for this issue is available.

PROMOTING EQUITABLE OUTCOMES:

This request, if funded, will positively impact existing equity gaps for historically underserved, marginalized or adversely affected groups by ensuring that dedicated community engagement professionals with the necessary training, local connections and expertise are in place across all sections of the air quality division to carry out culturallyappropriate engagement planning and deployment activities for all affected communities, including historically underserved communities, on every project, initiative or program.

Public participation and engagement will be central to all air quality projects and programs, including state implementation planning, air quality permit processing, and non-regulatory voluntary programs. Community engagement and participation will be included in all project planning and communications efforts to ensure that all communities potentially affected by the agency's decisions and actions, including historically underserved, marginalized or adversely affected groups, can voice their opinions and preferences, share their experiences, ask questions (and expect clear answers), participate in decision-making processes, and co-create mutually-beneficial outcomes for all projects and programs that impact their communities.

The air quality division has routinely used public participation strategies to learn what is important to communities regarding state implementation planning, air quality permit processes, and non-regulatory voluntary programs. However, we believe our efforts (the minimum required) are not sufficient, and we are determined to do more. Past engagement with customers and other coalitions and concerned organizations have provided important actionable information we plan to use to significantly upgrade outreach and engagement practices, weaving them into all air quality improvement efforts, so that projects and programs--especially the processes we use to arrive at results--always reflect these important insights.

OUTCOMES SUPPORTED:

This issue aligns with the Governor's strategic initiative, Water and the Environment. Strengthening community engagement for ADEQ's air quality division programs will:

 Provide stakeholders with meaningful opportunities to learn about and participate in ADEQ's decisions related to air quality improvement matters. This learning and participation will ensure the most collaborative, transparent and thoughtful decisionmaking processes, leading to the best outcomes, especially for historically underserved, marginalized or adversely affected communities.

- Ensure that the agency will be able to meet all federal air quality requirements (SIPs), provide timely and efficient air quality permitting services to facilities and business customers, and continue to offer air quality voluntary programs that positively impact the health and wellbeing of Arizona's communities.
- Improve air quality for healthier, more resilient communities by reducing harmful pollutants that contribute to climate change, aligning with Governor Hobbs' efforts to "make a just, prosperous, and resilient Arizona for everyone by acting with integrity, engaging communities, and making government a force for opportunity and growth."

Increasing the air quality division's capacity to facilitate improved and expanded community engagement practices supports ADEQ's five-year strategic goal to "enhance existing tools to provide Arizonans with both increased access to information and more ways to engage in ADEQ's decisions and actions." Additionally, improved and expanded community engagement practices will serve ADEQ's FY 2024 annual initiative to "reinstate volunteer programs and outreach on air quality."

PERFORMANCE MEASURES TO QUANTIFY SUCCESS OF THE SOLUTION:

ADEQ Performance measures affected by this request are:

- Reduce the number of SIPs that are overdue for submission to the EPA, a targeted reduction of SIPs currently in backlog by three (3) in FY 2025, with an additional reduction of one (1) in FY 2026.
- Reduce overall air quality permit lead time and increase the number of air quality permits in compliance at time of inspection.
- Increase new voluntary program development, promotion, deployment and community participation; increase the number of existing voluntary programs that are expanded; increase the public/community adoption rate for current and new programs.

Title: Increase Air Quality Fee Fund Appropriation to Allow Increases in Supplemental Funding for Other Governmental Air Programs Supporting ADEQ

Issue Number: #8

COST:

Air Quality Fee Fund Ongoing Appropriation increase

\$443,600

SUMMARY:

ADEQ is requesting to fully utilize existing revenue through an ongoing Air Quality Fee Fund (AQFF) appropriation increase to supplement local government Travel Reduction, Voluntary No Drive Day and Conformity Analysis programs. These programs are required by state and federal law through State Implementation Plans (SIPs) and are designed to improve air quality and protect public health. ADEQ is focused on accelerating air quality improvements and human health risk mitigation because 3.2% of Arizonans routinely breathe air that exceeds federal clean air standards. In fact, according to America's Health Rankings by the United Health Foundation, Arizona was recently ranked 49th out of 50 states for average exposure of the general public to particulate matter of 2.5 microns or less. Additionally, the American Lung Association has ranked the Phoenix-Mesa metropolitan area for annual particle pollution, and the 13th worst for 24-hour (short-term) particle pollution.

BACKGROUND:

ADEQ has provided funding to enhance implementation of local government Travel Reduction, Voluntary No Drive Day programs in Area A and Area B.¹², and Conformity Analysis. Local agencies that receive this funding are:

- Maricopa County Air Quality Department -- Travel Reduction Program
- Pima County Department of Environmental Quality -- Voluntary No Drive Day Program
- Pima Association of Governments -- Conformity Analysis
- Pima Association of Governments -- Travel Reduction Program
- Yuma Metropolitan Planning Organization -- Conformity Analysis
- Pinal County Air Quality -- Travel Reduction Program

Although Arizona's population has grown by 524,642 people (7.1%) over the past six years, ADEQ has not increased baseline funding for these programs during that time. Three of the local government agencies (Maricopa County Air Quality Department, Pima County Department of Environmental Quality and Pima Association of Governments) have requested additional supplemental funding for a total of \$443,600. A cost breakdown is noted in Table 1.

PROPOSED SOLUTION TO RESOLVE ISSUE:

Provide supplemental funds. With additional funding, local governments will be equipped to:

- Hire and sustain key program personnel necessary to comply with state and federal mandates.
- Purchase needed equipment, software and supplies.
- Expand compliance assistance and training programs. Ensuring that businesses are complying with air quality program mandates using existing local government staffing levels is no longer feasible, due to the explosive economic growth in Arizona over the past six years.

Breakdown of Supplemental Request	Supplemental Funds Requested
Personnel	\$121,349
Reimbursable expenses	\$108,650
Overhead/Admin	\$128,601
Subcontractor Work	\$75,000
Conformity Activities	\$10,000
TOTAL	\$443,600

TABLE 1 - Expense Breakdown for Other Government Entities

OPTIONS CONSIDERED:

- Keep current baseline funding without a supplemental increase.
- Increase AQFF appropriation.

WHY IS THE RECOMMENDED OPTION THE BEST OPTION?

Due to the fact that ADEQ has not provided an increase in funding in over six years and that overall costs have increased, this option would provide the ability to sustain key programs and activities.

IMPACT OF NOT FUNDING

- Local governments may be unable to comply with conformity requirements prescribed by the federal Clean Air Act.
- Local governments may be unable to comply with federally mandated SIPs.
- Development and maintenance of resources and training required pursuant to A.R.S. § 49-584 may be insufficient to improve air quality.
- Promotion and creation of resources for high pollution and voluntary no drive days as required by A.R.S. § 49-506 will not be as robust.

- Clean Air Campaign advertising will not be as robust, thus fewer citizens will receive the Clean Air Campaign message.
- Portions of staffing and services provided by subcontractors will not be as robust so there will be fewer external resources available for the program.

FEDERAL FUNDING AVAILABILITY:

ADEQ Vehicle Emissions Control has performed a thorough review of the Infrastructure Investment and Jobs Act (IIJA), American Rescue Plan Act (ARPA) and Inflation Reduction Act (IRA), along with the Environmental Protection Agency and other Federal Agencies funding programs to fund this issue, and determined that no federal funding for this issue is available.

PROMOTING EQUITABLE OUTCOMES:

The principal goal of the programs/projects associated with this request aim to increase public awareness of air quality issues and associated health impacts and options for reducing impacts to air quality. This message is communicated via a variety of outreach outlets, including but not limited to hosting and sponsoring community-wide events, developing and delivering presentations, maintaining websites and collaborating with many other agencies and programs with these shared goals. Surveys are used to help ensure awareness and effectiveness of the various programs. Transportation conformity is required by the Clean Air Act to ensure that transportation activities will not cause negative impacts on air quality and therefore citizens.

OUTCOMES SUPPORTED:

From ADEQ's FY 2024 strategic plan: "Develop and implement an enhanced community engagement strategy."

- These funds will allow MCAQD to increase efforts to research, identify, and incorporate new major employers that are legally required to participate in TRP. In addition, nearly 70% of Maricopa County includes environmental justice areas that are considered marginalized, underserved, and overburdened by pollution, where there are opportunities to address gaps in transportation infrastructure and public services. This additional funding will enhance the work to promote the program to businesses in underserved communities by providing resources to their employees to commute to and from work, and helping businesses attract and retain employees through incentives such as 50%-100% subsidized monthly public transit passes, car/vanpool subsidies and matching services, alternative and telework schedules, and Guaranteed Ride Home programs.
- PDEQ's VNDD reaches thousands of Pima County residents through over 30 annual community events, in addition to their vast messaging in news stories and alerts regarding Air Quality Alert Days, providing ADEQ a ready-made platform for enhanced community engagement. This additional funding will enhance the Youth for Blue Skies program, which is a clean air program that works exclusively with underserved students to engage with the natural world and be stewards of the environment.
- Part of the conformity process requires interagency consultation providing ADEQ a platform to engage with local agencies on important transportation projects.

From the Office of the Governor: "Water and the Environment."

• Reduced emissions have a positive impact on air quality and climate change.

PERFORMANCE MEASURES TO QUANTIFY SUCCESS OF THE SOLUTION

Performance will be based on the required elements of the terms and conditions of the contracts with ADEQ. Examples include but are not limited to:

- Total emissions saved in pounds or tons of CO, VOC, PM10, PM2.5, NOx, and will be compared to previous years.
- A summary of changes in single occupancy vehicle rates, employee/student survey response rates, and alternative mode participation rates for the program
- Minimum of 4 No-Drive Days focused events
- Minimum of 50 presentations at schools, community groups, businesses, and the media.
- Track trends and emission reductions of the Travel Reduction Program and Voluntary No-Drive Days/Clean Air Programs

Title: Upgrade ADEQ's Smoke Management Database

Issue Number: #9

COST:

Air Quality Fee Fund (AQFF) One-time Appropriation increase

\$ 200,000

SUMMARY:

ADEQ requests a one-time appropriation increase to expend existing revenue to upgrade the smoke management database. Prescribed burns on some federal and state lands are a critically important land management tool to protect against flooding, water contamination, property damage and potential loss of life associated with catastrophic wildfires. The smoke management database is used by federal and state land managers (FSLM) to plan for and minimize the air quality and public health impacts associated with prescribed burns. Specifically, the database is used to submit approximately 450 prescribed fire burn requests annually, collect data necessary to assess requests and communicate decisions to local land management agencies and the public. The database was created by ADEQ in 2015, and has become outdated. This poses security risks and is becoming increasingly difficult to update. This one-time request would allow the database to be updated using the current best practices, resulting in a more efficient, secure, and adaptable tool for ADEQ and FSLM to enhance forest health and reduce the risk of catastrophic wildfire through a robust prescribed fire program.

BACKGROUND:

ADEQ's smoke management database allows the agency to efficiently and accurately display, track and report data for prescribed fires across Arizona. It is the agency's only method of gathering prescribed fire burn plans, communicating decisions and collecting accomplishments from federal and state land managers. ADEQ's smoke management database ensures that ADEQ and federal and state land managers comply with Arizona Administrative Code, Title 18, Chapter 2, Article 15. Data collected by the agency's smoke management database is used to calculate prescribed fire smoke emissions used internally by agency air quality scientists and engineers, and externally by the Environmental Protection Agency (EPA). By accessing the agency's smoke management database, the public can view data for all approved prescribed fires across Arizona to stay informed about possible smoke impacts in their local communities.

ADEQ's primary issue with its smoke management database is the lack of security. The database was originally developed in 2015 and is no longer supported by security patches. Adding new features and ad hoc bug fixes to the outdated program over the years has resulted in the database becoming permanently slow, inefficient, and extremely difficult for developers to update. Without the ability to update the program, critical security updates and required support for the database will continue to be unavailable.

PROPOSED SOLUTION TO RESOLVE THE ISSUE:

ADEQ recommends that the database be rewritten in a new programming language that will be secure and adaptable to changes through the years. New developments and programming techniques used alongside today's available technology will bring many improvements and benefits to the agency's smoke management database. This type of upgrade will fix ongoing security issues, allow the database to be more adaptive to the mobile world, make it more streamlined to implement future improvements and updates, and remain faster and easier for agency scientists and stakeholders to use.

OPTIONS CONSIDERED:

ADEQ has considered the following options to address this challenge:

- Update current program (2020 software update to current program): This short-term solution will increase security risks described above.
- Do nothing: If this option is chosen, the agency expects ongoing security issues and a slow database resulting in consistently poor user experience. Without the ability to update the program, critical security updates that protect the system and the data contained in the database, as well as required support for the database, will remain unavailable.
- Upgrade database with new programming language (recommended option): Create a new program for the smoke management database that will be secure and adaptable to changes through the years. If this option is chosen, streamlining the code will make updates easier so that ADEQ can continue to make improvements for all users.

WHY IS THE RECOMMENDED OPTION THE BEST OPTION?

ADEQ is recommending the proposed solution for the following reasons:

- Revenues from the AQFF are sufficient to support the one-time increased appropriation. Federal grants to support this activity are not available.
- Other ADEQ funds are either fully utilized for program mandates or the allowable use prevents funding transfers.

IMPACT OF NOT FUNDING:

The current database has become outdated and is no longer supported, which means that software updates and security patches cannot be applied. Without the ability to update the system with the most current software, including necessary security patches, the smoke management database will remain vulnerable to security breaches and experience ongoing performance-related issues. A security breach could create unrecoverable damage to the system and its data, disrupt continuity of operations, create substantial disruptions to the flow of information between the database and its users, and negatively impact the public's trust in the agency's ability to safeguard its systems.

- Economic/business: High potential for system security issues.
- Customer service: System will remain slow and cumbersome to use, ensuring consistently poor customer experience.

FEDERAL FUNDING AVAILABILITY:

ADEQ has performed a thorough review of the Infrastructure Investment and Jobs Act (IIJA), American Rescue Plan Act (ARPA) and Inflation Reduction Act (IRA), along with the Environmental Protection Agency and other Federal Agencies funding programs to fund this issue, and determined that no federal funding for this issue is available.

PROMOTING EQUITABLE OUTCOMES:

Prescribed burns improve forest health and reduce the risk of catastrophic wildfires. Upgrading the database will enhance the ability of ADEQ and federal/state land managers to effectively work together through the approval process for years to come. This will benefit all Arizonans as land managers continue to promote a healthy ecosystem and ADEQ works to protect and enhance public health and the environment.

Through structured mapping events, annual smoke meetings, near-daily communication, and most recently, a smoke rule revision with federal and state land managers, ADEQ has gained valuable feedback from customers. This feedback has been used to determine enhancements that are needed to the database to ensure the most effective method of submitting burn plans, requests, and accomplishments.

OUTCOMES SUPPORTED:

This issue incorporates the Governor's strategic initiative of Building a Resilient Arizona by:

• Improving air quality for healthier, more resilient communities by reducing harmful pollutants that contribute to climate change.

PERFORMANCE MEASURES TO QUANTIFY SUCCESS OF THE SOLUTION:

ADEQ has multiple performance measures that are designed to ensure the agency is meeting its mission. The performance measures affected by upgrading ADEQ's smoke management database as recommended in this request are as follows:

- Overall speed and efficiency of the database will be improved (decrease in time spent submitting requests and decrease in number of steps to process requests, compared to current database).
- Number of errors from users submitting forms (goal of zero).
- Security patches not able to be installed (goal of zero).

Title: Emissions Inspection Fund Appropriation Increase to Cover Indirect Charge Increase

Issue Number: #10

COST:

Emissions Inspection Fund Ongoing Appropriation increase \$1,310,000

SUMMARY:

ADEQ requests an ongoing appropriation increase to expend existing revenue in the Emissions Inspections Fund to cover the Indirect charge, as established by A.R.S. §49-115, applied to Professional and Outside Services expenses. This issue is intended to remedy the shortfall in appropriation for FY 2025 and beyond. This request does not affect the Emissions Control Contractor Special Line Item.

BACKGROUND:

Vehicle emissions contribute to increased levels of air pollution like man-made ozone and particulate matter (smoke and dust). And, for the millions of Arizonans who choose to own and operate motor vehicles, each plays an important role in maintaining and improving Arizona's air quality by simply testing vehicle emissions to ensure they meet health-based standards.

All ADEQ direct program funds are internally charged a fixed percentage to fund indirect supporting expenses such as IT, Accounting, HR, etc., including the fund for the Vehicle Emissions Inspection program. Each year, ADEQ negotiates the indirect percentages with its primary Federal agency the EPA. The current FY 2024 charge is 7% on Professional and Outside Services and 37% on Personal Services and ERE. The addition of Professional and Outside Services charge is new for FY 2024. The use of an Indirect funding mechanism greatly simplifies the effort needed to comply with each fund's allowable use restrictions and allows the use of Federal funding to cover support costs for grant funded program activities. Due to the change in expense types charged, the Emissions Inspections Fund appropriation is no longer sufficient to cover all expenses.

PROPOSED SOLUTION TO RESOLVE THE ISSUE:

ADEQ is requesting an ongoing appropriation increase for the Emissions Inspection Fund to allow coverage of the Indirect charge. Executive Budget Request #1 will lower the Professional and Outside Services Indirect charge for FY 2025 from 7% to 5%, this requested increase is calculated to be approximately \$1,300,000 with that reduction implemented. The increased appropriation will be used to cover the increased Indirect charge, no new expenses are being added. It is important to note that this amount is contingent upon issue #1, should Issue #1 not go forward this appropriation request will need to increase.

OPTIONS CONSIDERED:

- The option to significantly increase the request for the General Fund to cover all indirect expenses is not feasible.
- No other options are being considered at this time as the Indirect charge is necessary. ADEQ is continuing to evaluate the emissions inspections fee restructuring with consideration for ongoing contract negotiations with the service provisioning contractor. ADEQ has engaged a vendor to assist with modeling fee levels. ADEQ is currently reviewing various financial models for consideration prior to any rulemaking activity. If ADEQ finds it necessary, it is likely that the fee adjustment would occur during FY 2024. The fee adjustments will not reduce overall expenses therefore the appropriation increase will still be required.

WHY IS THE RECOMMENDED OPTION THE BEST OPTION?

Projected revenues, along with planned fee modifications, will support the increase in appropriation. The amount of vehicles tested under this program continues to increase. As the revenues generated by the increased demand mostly match the program expenses, revenue will be available, consistent with the requested appropriation increase. Projections for a reduced amount due to migration to electric vehicles are still some years off and are not relevant to this request.

IMPACT OF NOT FUNDING:

Not funding this request will cause ADEQ to request a mid-year appropriation adjustment to meet the statutorily-mandated requirements of the program.

FEDERAL FUNDING AVAILABILITY:

ADEQ Vehicle Emissions Inspection program has performed a thorough review of the Infrastructure Investment and Jobs Act (IIJA), American Rescue Plan Act (ARPA) and Inflation Reduction Act (IRA), along with the Environmental Protection Agency and other Federal Agencies funding programs to fund this issue, no federal funding for this issue is available. ADEQ continues to monitor and pursue all applicable federal funding opportunities.

PROMOTING EQUITABLE OUTCOMES:

As this request supports a program impacting 1.7M vehicles driven by Arizonans, it allows ADEQ to continue to fulfill its mission to protect human health and the environment of Arizona, including groups who may be disproportionately impacted by environmental issues. For FY 2024, ADEQ is significantly expanding its outreach program to engage with all Arizonans. This initiative is funded primarily through the Indirect fund, which this issue supports. ADEQ consistently includes external voices and feedback in its decision-making processes. ADEQ also consistently obtains feedback from its stakeholders and customers to support their compliance with environmental regulations, protecting people and the environment of Arizona. We have already and will continue to engage with them to determine the best path forward for any fee adjustments.

OUTCOMES SUPPORTED:

ADEQ's operations funded by Vehicle Emissions Fund are projected to contribute approximately \$24,000,000 to the Arizona economy through professional and outside services contracting, this would equate to employment for close to 400 Arizonans.

PERFORMANCE MEASURES TO QUANTIFY SUCCESS OF THE SOLUTION:

ADEQ Strategic Plan Metrics for Issue:

• #2 Establish a long-term funding strategy for the Agency - Percent of healthy funds through the next 5 years - Goal 100%.

Title: Hazardous Waste Management Fund Appropriation Increase to Expend New Fee Revenue

Issue Number: #11

COST:

Hazardous Waste Management Fund Ongoing Appropriation Increase \$184,600

SUMMARY:

ADEQ requests an ongoing appropriation increase to expend existing revenue in the Hazardous Waste Management Fund (HWMF). Fee increases authorized by NFRM 28 A.A.R. 3468 became effective in April, 2023. This request seeks to increase appropriations to allow ADEQ to expend the new revenues generated from this rule making.

BACKGROUND:

The Arizona Hazardous Waste Program is mandated by A.R.S. § 49-922, and includes permitting, inspections and compliance functions. Like many other environmental programs, federal law calls for states to adopt and implement certain federal regulations. Arizona has obtained "authorization" to implement the federal hazardous waste regulations in Arizona "in lieu of" the U.S. Environmental Protection Agency.

ADEQ receives annual State and Tribal Assistance Grants (STAG) from EPA to implement the Hazardous Waste Program in Arizona. These grants are conditioned on certain work plan requirements which affect how those funds may be spent. The grant has contributed roughly one third of the annual funding needs for the hazardous waste program but the amount of the grant has been trending downward for the past decade and has always been insufficient to fully fund statutorily-mandated functions.

Current projections for expenditures for FY 2024 are expected to increase to \$1,939,394 by the end of the FY, a net increase of \$102,194. In FY 2025, we are forecasting expenditures to continue to increase to the amount of \$2,092,552. This will result in a net increase of \$153,159 from FY 2024. We are expecting in FY 2026 for costs to start to stabilize. We expect expenditures to only increase by \$31,423 from FY 2025 expenditures.

PROPOSED SOLUTION TO RESOLVE THE ISSUE:

HB2126, enacted during the 2022 Legislative Session, authorized ADEQ to increase fees for certain categories of hazardous waste handlers. Fee increases, which are deposited into the HWMF, took effect in April, 2023. As revenues increase using the Consumer Price Index (CPI) model built in the rulemaking from last year, ADEQ will need appropriations to keep pace with cost and revenues. Between the current appropriation of \$1,946,600 and

increases in expenditures in the amount of \$184,582, this will bring the current appropriation needed to \$2,123,982. This increase will allow ADEQ to maintain current staffing to oversee and enforce the federal hazardous waste program in Arizona. ADEQ currently operates with 15 total full-time equivalent employees (FTEs).

OPTIONS CONSIDERED:

Increasing appropriations to match new revenues is the only option considered for this request.

WHY IS THE RECOMMENDED OPTION THE BEST OPTION?

Increasing the appropriation to accommodate the increase in fees allows ADEQ to fully use existing revenue to meet statutory mandates and maintains the integrity of the program by funding permitting, inspections and compliance activities. As program costs increase due to inflation, the new fees are designed to increase and decrease with the CPI. This will enable the department to maintain pace with inflation through FY 2026. After that time, ADEQ will have to evaluate revenues and expenditures to determine if future requests are needed. Without the appropriation increase, ADEQ will be forced to reduce FTEs to match current appropriation as expenditures increase, which will reduce the number of inspections conducted and will reduce the amount of compliance assistance the agency can conduct. This kind of loss would have a direct impact on ADEQ's authorization and could result in revocation of EPA's delegation of this program to ADEQ.

IMPACT OF NOT FUNDING:

Failure to meet grant commitments could result in potential environmental harm and losing authorization from EPA for ADEQ to continue to administer the program in Arizona.

FEDERAL FUNDING AVAILABILITY:

ADEQ already receives annual State and Tribal Assistance Grants (STAG) from EPA to offset a portion of the cost to administer the Hazardous Waste Program. Additional funding from the STAG grant is highly unlikely because grant funds allocated to states for this purpose have been decreasing 2% per year for the past decade. No other federal grants are currently available for this purpose.

PROMOTING EQUITABLE OUTCOMES:

University of Michigan researchers found "a consistent pattern over a 30-year period of placing hazardous waste facilities in neighborhoods where poor people and people of color live." Racial discrimination in zoning and the housing market, along with siting decisions based on following the path of least resistance, may best explain present-day inequities, they concluded. Minority and low-income communities are seen as the path of least

resistance because they typically have fewer resources and political clout to oppose the siting of unwanted facilities.

Failure to fully fund the Hazardous Waste Program, including oversight of permitted facilities and adherence to community engagement mandates, is likely to result in unpermitted activity in communities across the state, including those communities that may be experiencing other environmental risk factors. As the local responder for hazardous waste complaints, ADEQ is equipped to provide Arizona with a balanced program for both residents and businesses.

OUTCOMES SUPPORTED:

This request supports the Governor's strategic initiative related to Building a Resilient Arizona by ensuring that hazardous waste is managed in a way that is protective of public health and the environment and by providing a regulatory structure that is consistent with current business practices and that promotes a circular economy in Arizona.

PERFORMANCE MEASURES TO QUANTIFY SUCCESS OF THE SOLUTION:

ADEQ Strategic Plan Metrics for Issue:

• #2 Establish a long-term funding strategy for the Agency - Percent of healthy funds through the next 5 years - Goal 100%.

Title: Continue AFFF Takeback Pilot and Improve Hazmat Response Capabilities for Arizona's First Responders

Issue Number: #12

COST:

Emergency Response Fund Ongoing Appropriation increase \$142,200

SUMMARY:

ADEQ is requesting an ongoing appropriation increase of \$142,200 in the Emergency Response Fund (ERF) to fully utilize existing revenue to continue the AFFF Takeback and Replace Pilot program and to provide additional emergency response equipment to Arizona's first responders.

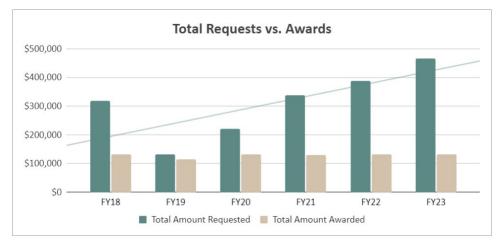
BACKGROUND:

In FY 2023, ADEQ received a one-time ERF appropriation increase to deploy a pilot program to collect PFAS-containing firefighting foam from fire departments and replace it with non-PFAS containing foam. This program is known as the AFFF Takeback and Replace Pilot Program. Under the program, ADEQ removed nearly 10,000 gallons of firefighting foam that contained PFAS from 52 fire agencies around the state. ADEQ is requesting an ongoing appropriation to fully utilize the ERF to expand the AFFF Takeback and Replace program to other eligible fire departments.

One drop of PFAS, contained in AFFF, can contaminate 18 million gallons of drinking water. Fire districts and municipalities throughout the state are currently storing over 2,890 gallons of AFFF. In many cases, disposal of AFFF and replacement with firefighting foam that does not contain PFAS is cost prohibitive to local municipalities and fire districts. Without the ability to replace this stockpile, fire agencies will continue to use the material when the need arises, potentially contributing to the current issues with groundwater contamination. Any portion of the appropriation increase not used for the AFFF Takeback and Replace Program would be used to enhance the existing ERF grant program, authorized pursuant to A.R.S. §49-132, which provides critical life safety equipment to fire departments across the state. There are currently 240 fire departments registered in the state of Arizona. ADEQ receives requests for life safety equipment funding from an average of 65 of these departments each year. Due to funding limitations, ADEQ is only able to fulfill 25% of the total fire department requests. Requested equipment costs continue to exceed available funding, leading to gaps in hazmat response capabilities for first responders around the state.

Year after year, the buying power of the ERF is diminished due to rising costs and inflation.

Since ADEQ took over responsibility for managing this fund in 2015, the appropriation has not seen an increase. As shown in the chart below, the demand far outpaces the awarded amount.



Lack of appropriate hazmat equipment will have negative impacts to human health, both immediately to the first responders arriving at the scene as well as to the health of the surrounding community if the public is exposed to a hazmat incident that is not contained. Negative economic impacts could include further damage to property and increased cleanup costs. Without proper equipment, responding agencies are unable to secure a scene or prevent an incident from escalating in magnitude. Further negative environmental impacts could persist if responding agencies cannot quickly mitigate a situation, such as a hazmat spill entering into a storm drain, waterway, or environmentally-sensitive site due to lack of intervention.

PROPOSED SOLUTION TO RESOLVE THE ISSUE:

ADEQ requests an increase in appropriation to fully utilize existing revenue to continue the AFFF Takeback and Replace Pilot program and to provide additional emergency response equipment to Arizona's first responders.

OPTIONS CONSIDERED:

ADEQ considered the following options:

• An ongoing appropriation increase to the ERF beginning in FY 2025.

WHY IS THE RECOMMENDED OPTION THE BEST OPTION?

- The recommended option does not require any new revenue and would allow ADEQ to fully utilize existing revenue for high-priority mission needs.
- ADEQ has no other funding source that can be used for these purposes because the fund balances and allowable uses in statute are inconsistent with this use.

IMPACT OF NOT FUNDING:

Without this ongoing ERF appropriation increase, ADEQ will be unable to remove additional AFFF from fire agencies' inventory, increasing the risk of PFAS contamination to soil, surface water and groundwater throughout the state. In addition, small firefighting agencies around the state may not be properly equipped to handle hazardous materials incidents when they occur. These negative impacts will be magnified in rural and underserved communities where responding agencies are often staffed by volunteers with little to no operating budget.

FEDERAL FUNDING AVAILABILITY:

The ADEQ Emergency Response Unit has performed a thorough review of the Infrastructure Investment and Jobs Act (IIJA), American Rescue Plan Act (ARPA) and Inflation Reduction Act (IRA), along with the Environmental Protection Agency and other Federal Agencies funding programs to fund this issue; no federal funding for this issue is available.

PROMOTING EQUITABLE OUTCOMES:

As this request supports first responders statewide, particularly those in rural areas, the outcomes will benefit Arizonans living in those communities. Maximizing the use of existing funds will assist ADEQ in continuing to fulfill its mission to protect human health and the environment of Arizona, including underserved groups who may be negatively impacted by hazmat issues and PFAS contamination.

OUTCOMES SUPPORTED:

Increasing the appropriation for ERF would support Governor Hobbs' strategic objective of building a resilient Arizona by equipping fire departments with the ability to replace potentially hazardous firefighting foam and ensuring first responders have the vital tools to protect themselves when responding to emergencies.

PERFORMANCE MEASURES TO QUANTIFY SUCCESS OF THE SOLUTION:

Though these initiatives do not have a direct measure on ADEQ's strategic plan, the outcomes support ADEQ's mission. The following supplemental measurements will be used to monitor the outcomes.

- Percentage fulfillment of the amount requested for fire departments receiving equipment through ERF.
- Number of fire departments participating in the program.
- Number of gallons of AFFF removed.

Title: Administrative request - eliminate Special Line Item for Safe Drinking Water Fund

Issue Number: #13

COST:

Safe Drinking Water Program (SLI)	-\$ 1,991,8	300
Safe Drinking Water Program Fund (No baseline change)	\$ <u>1,991,8</u>	<u>300</u>
Total	\$	0

SUMMARY:

This administrative request is to remove the Special Line Item (SLI) appropriation for the Safe Drinking Water Program Fund (SDWF). The SDWF has no separation of uses requiring a special appropriation.

BACKGROUND:

A.R.S. §49-360(H) establishes the Safe Drinking Water Fund consisting of monies deposited in the fund pursuant to A.R.S. §42-5304, to be administered by ADEQ. Subject to legislative appropriation, monies in the fund shall be used to pay for the costs of programs required by this article incurred by the department. Monies in the fund are exempt from the provisions of A.R.S. §35-190 relating to lapsing of appropriations.

PROPOSED SOLUTION TO RESOLVE THE ISSUE:

Remove the Special Line Item appropriation for the Safe Drinking Water Program Fund. There are no costs associated with this change.

OPTIONS CONSIDERED:

There are no options associated with this request.

WHY IS THE RECOMMENDED OPTION THE BEST OPTION?

The process of adjusting the Safe Drinking Water Fund to tie back to an outdated SLI is wasteful, causing an administrative burden each year associated with maintaining an unused appropriation, loading budgets and annual reporting.

IMPACT OF NOT FUNDING:

There are no costs associated with this change.

FEDERAL FUNDING AVAILABILITY:

Federal Funding does not apply to this administrative request.

PROMOTING EQUITABLE OUTCOMES:

This administrative request does not produce any outcomes.

OUTCOMES SUPPORTED:

As this is an administrative request, the outcomes supported are administrative in nature.

PERFORMANCE MEASURES TO QUANTIFY SUCCESS OF THE SOLUTION:

There are no specific measures associated with this change.

Title: Continuation of Recycling Fund Grants Program

Issue Number: #14

COST:

Recycling Fund (RF) Ongoing Appropriation

\$3,000,000

SUMMARY:

ADEQ requests an ongoing appropriation increase to fully utilize existing funds to maximize the state-wide benefits of the Recycling Grants Program. To develop and grow businesses, the recycling end market and support a circular economy, ADEQ reinitiated the recycling grant program in FY 2024. This request will be used to implement the statutorily-mandated functions of the fund in FY 2025 and beyond.

BACKGROUND:

Pursuant to A.R.S. §49-832, ADEQ administers the Arizona Recycling Program. The program is designed to facilitate development of a circular economy that will decrease the volume of solid waste being produced, reduce the toxicity of the waste stream, aid in conservation and recovery of resources, conserve energy, and increase the supply of reusable raw materials available to businesses throughout the state. These goals are pursued through administration of a grant program focused on incentivizing businesses, municipalities and non-profits to conduct research, implement demonstration projects, pilot new technologies, conduct market development and source reduction studies and provide public education and technical assistance necessary to engage all Arizonans in accelerating economic growth through circular economy development and protection of public health and the environment.

After over a decade of fund sweeps, mandated internal fund transfers and significantly reduced appropriations, ADEQ was successful in obtaining a one-time \$3,000,000 appropriation increase for FY 2024 to restart Arizona Recycling Grants. ADEQ is aggressively pursuing redevelopment of all the program elements necessary to announce the availability of grants later this calendar year, including reappointment of the Arizona Recycling Advisory Committee. This ongoing appropriation increase request will facilitate continued development of a robust program to accelerate development of a circular economy. Prior to the forced elimination of the Recycling Grant Program in 2009, ADEQ funded various municipal, private and non-profit recycling projects in excess of \$17,000,000.

PROPOSED SOLUTION TO RESOLVE THE ISSUE:

An ongoing appropriation for the RF will allow ADEQ to fully utilize existing revenue to promote private and public development and growth of the recycling end market in Arizona and continue support for a circular economy program.

The increased appropriation will be used for:

- 1 FTE to support the program as well as interns for program growth.
- Expansion of the grant award program to grow end markets in Arizona focusing on the repurposing of tires, plastics, cardboard, and glass.
- Increase grants in subsequent years to draw support for larger projects. The prior program issued grants between 50K-200K. Future growth to include grants as high as 500K or more based on program success.

OPTIONS CONSIDERED:

ADEQ considered the following options:

• An ongoing appropriation increase to the RF beginning FY 2025 to allow for ongoing support of this statutorily-mandated program was the only option considered.

WHY IS THE RECOMMENDED OPTION THE BEST OPTION?

ADEQ is recommending the proposed solution for the following reasons:

- When the recycling grant program ceased in 2009, Arizona saw an increase of 36% over the last decade of material being landfilled. In 2020, when the export ban to China began, most municipalities lost their recycling market. Over 20 cities/ towns/ municipalities terminated or reduced their recycling programs.
- Revenue projections for this fund indicate that it can sustain the expanded program.
- This appropriation increase will allow ADEQ to leverage partnerships with the Arizona Commerce Authority to attract and develop businesses in Arizona that support a circular economy.

IMPACT OF NOT FUNDING:

Not receiving this funding has already had impacts on the recycling market. Without local vendors to purchase commodities, organizations were left with no choice but to transport outside of Arizona. Due to high transport cost some of the headlines over the years have been:

- Safford recycling program operation on life support.
- Curbside recycling suspended in Globe.
- Most city recyclables end up in a landfill.
- 116 to lose jobs in Bellemont paper factory closure.
- Sierra Vista ends curbside recycling.

When fewer companies are around to reuse and recycle our waste:

- Lifespan of local landfills decreases.
- Other states benefit from our waste.
- Rural jobs are lost to other states that are better at attracting recycling facilities!

Pennsylvania has successfully used recycling to boost its economy to the tune of:



- \$22.6 billion in tax revenue
- \$30 billion in annual sales from recycling business

h

j(

- 66,041 recycling-related jobs created
- \$4.8 billion in wages

FEDERAL FUNDING AVAILABILITY:

ADEQ received a Solid Waste Infrastructure for Recycling (SWIFR) grant from EPA last year. That grant is being used to bring the Solid Waste & Materials Management Plan up to date. The original plan was drafted and issued over 4 decades ago. This grant will bring that manual current and serve as a comprehensive guide for managing solid waste while promoting recycling in Arizona. There are no other grants specific to recycling at this time but ADEQ actively searches every opportunity.

PROMOTING EQUITABLE OUTCOMES:

This request supports a healthy sustained program that will benefit all Arizonans by keeping recycling in our state, generating billions in sales and taxes while also creating jobs and billions in wages for Arizonans. Finally, it will assist in allowing ADEQ to continue to fulfill its mission to protect human health and the environment of Arizona, including rural areas and groups who may be disproportionately impacted by environmental issues.

OUTCOMES SUPPORTED:

ADEQ's operations funded by the RF are projected to contribute approximately \$3,000,000 to the Arizona economy through grants for businesses, municipalities and non-profits. These grants have the potential to create employment for close to 50 Arizonans directly, and many more as a result of supporting or receiving business development.

PERFORMANCE MEASURES TO QUANTIFY SUCCESS OF THE SOLUTION:

Though this initiative does not have a direct measure on ADEQ's strategic plan, the outcome supports ADEQ's mission. The following supplemental measurements will be used to monitor the outcome.

- Percentage of tons recycled
- Tonnage kept in state by end market options

Title: One Time General Fund Appropriation to Maintain Minimum Solid Waste Program Capacity Issue Number: #15

COST:

General Fund One-Time Appropriation

\$1,105,400

SUMMARY:

ADEQ requests a one-time general fund appropriation to maintain critical program functions in FY 2025. Current fee revenues deposited into the Solid Waste Fee Fund (SWFF) are grossly insufficient to develop and maintain the statutorily mandated Solid Waste Program. A one- time general fund appropriation will allow ADEQ time to pursue statutory revisions necessary to increase fees in rule, while still maintaining minimum permit, inspection and compliance activities necessary to ensure that solid waste businesses can locate or expand in Arizona and that existing facilities operate safely.

BACKGROUND:

In 2011, ADEQ obtained statutory authority to establish fees in rule to reimburse the department for the cost of managing some, but not all, statutorily-mandated solid waste regulatory functions such as issuance of landfill permits, biohazardous medical waste transporters licenses, transfer stations permits and other activities related to the generation, transport and disposal of solid waste. However, the statute limited the fee authority to a one-time rulemaking and, as a result, fees have not been increased since 2012 and numerous unfunded mandates remain.

ADEQ is required to regulate the following facility types, without any corresponding authority to collect fees:

- 1. Used Oil Generators, Transporters, Transfer, Processors, Refiners, Marketers, and Burners (A.R.S. §49-801)
- 2. Composting Facilities (A.R.S. §49-761)
- 3. Lead Acid Battery Collectors (A.R.S. §44-1321)
- 4. Generators and Transporters of Special Waste (A.R.S. §49-852)
- 5. Generators, Storage, and Treatment and transporters of Biomedical Waste (A.R.S. §49-761)
- 6. Recycling Facilities (A.R.S. §49-761)
- 7. Solid Waste Treatment for non-Landfill (A.R.S. §49-761)
- 8. Solid Waste Facilities subject to BMPs (A.R.S.§49-761)

PROPOSED SOLUTION TO RESOLVE THE ISSUE:

A one-time general fund appropriation for the SWFF will allow ADEQ to continue protecting human health and the environment as explained above while the program begins the process to update its fees.

OPTIONS CONSIDERED:

ADEQ considered the following options:

• A one-time appropriation of the general fund for FY 2025 to provide necessary funding to sustain this statutorily-mandated program was the only option considered.

WHY IS THE RECOMMENDED OPTION THE BEST OPTION?

ADEQ is recommending the proposed solution for the following reasons:

• Other ADEQ funds are fully utilized for program mandates, so fund balances are not available for transfer.

IMPACT OF NOT FUNDING:

Not receiving this funding will result in:

- ADEQ having to reduce the number of staff that can facilitate business development through permit issuance and compliance activities associated with existing facilities. ADEQ has hired the necessary technical expertise to meet program mandates. A reduction in funding in FY 2025 would result in insufficient sufficient funds to maintain those staffing levels and would result in the Solid Waste Program not meeting state and federal obligations.
- Failure to meet program commitments could result in potential environmental harm via increased incidence of illegal disposal, mismanagement of solid waste, and wildcat dumping, slowing of business development because permit review may take longer and many other related impacts. Examples of environmental harm that could increase include tire fires, compost fires, abandoned waste piles, petroleum discharges that can threaten groundwater, increased exposure to biomedical hazardous waste, windblown litter from unregulated sites, as well as mismanaged transfer stations and landfills. The photo below shows an example of an abandoned tire site found in 2023.



FEDERAL FUNDING AVAILABILITY:

ADEQ already received a Solid Waste Infrastructure for Recycling (SWIFR) grant. That grant is being used to update the Solid Waste & Materials Management Plan. The original plan was drafted and issued over 4 decades ago. This grant will bring that manual current and serve as a comprehensive guide for managing solid waste while promoting recycling in Arizona. There are no other federal solid waste grants at this time but ADEQ actively searches every opportunity.

PROMOTING EQUITABLE OUTCOMES:

As this request supports healthy sustained program funds, it will assist in allowing ADEQ to continue to fulfill its mission to protect human health and the environment of Arizona, including groups who may be disproportionately impacted by environmental issues. ADEQ consistently includes external voices and feedback in its decision-making processes. ADEQ also consistently obtains feedback from its stakeholders and customers to support them being compliant with environmental regulations, protecting people and the environment of Arizona. We have already and will continue to engage with them to determine the best path forward to resolve the shortfalls from fees.

OUTCOMES SUPPORTED:

This request incorporates the Governor's strategic initiative of Building a Resilient Arizona by ensuring that solid waste is managed in a way that is protective of public health and the environment and by providing a regulatory structure that is consistent with current business practices and that promotes a circular economy in Arizona.

PERFORMANCE MEASURES TO QUANTIFY SUCCESS OF THE SOLUTION:

ADEQ Strategic Plan Metric for this issue:

#2 Establish a long-term funding strategy for the Agency - Percent of healthy funds through the next 5 years - Goal 100%.

Agency:

Department of Environmental Quality

Appro	opriated Funds	FY 2023 Actuals	FY 2024 Expenditure Plan	FY 2025 Funding Issue	FY 2025 Total Request
Program	Program:				
EVA-1-0	Support	22,444.1	26,883.4	30,002.5	56,885.9
EVA-2-0	Air Quality	35,507.7	40,195.9	5,614.1	45,810.0
EVA-3-0	Waste Programs	5,385.7	23,429.9	2,832.2	26,262.1
EVA-4-0	Water Quality	19,398.7	42,062.6	(6,902.5)	35,160.1
	Appropriated Funds Total:	82,736.1	132,571.8	31,546.3	164,118.1
	Expenditure Categories				
	FTE	355.7	355.7	-	355.7
	Personal Services	22,545.6	28,634.2	8,992.9	37,627.1
	Employee Related Expenditures	8,115.3	10,221.9	3,463.8	13,685.7
	Subtotal Personal Services and ERE	30,660.9	38,856.1	12,456.7	51,312.8
	Professional & Outside Services	28,190.2	36,675.4	(233.1)	36,442.3
	Travel In-State	494.7	997.5	39.2	1,036.7
	Travel Out-Of-State	108.1	215.5	(19.4)	196.1
	Aid To Organizations & Individuals	1,434.8	2,977.8	2,443.6	5,421.4
	Other Operating Expenditures	7,549.2	15,607.2	186.0	15,793.2
	Capital Equipment	168.9	349.0	-	349.0
	Non-Capital Equipment	95.2	91.9	-	91.9
	Cost Allocation & Indirect Costs	6,238.2	11,995.9	773.3	12,769.2
	Transfers-Out	7,795.8	24,805.5	15,900.0	40,705.5
	Expenditure Categories Total:	82,736.1	132,571.8	31,546.3	164,118.1

Agency:

Department of Environmental Quality

Non-A	ppropriated	FY 2023 Actuals	FY 2024 Expenditure Plan	FY 2025 Funding Issue	FY 2025 Total Request
Program					
EVA-1-0	Support	8,360.7	37,244.7	(25,000.0)	12,244.7
EVA-2-0	Air Quality	7,829.9	16,652.0	-	16,652.0
EVA-3-0	Waste Programs	51,724.9	69,525.0	-	69,525.0
EVA-4-0	Water Quality	14,917.6	10,789.1	-	10,789.1
	Non-Appropriated Total:	82,833.1	134,210.8	(25,000.0)	109,210.8
	Expenditure Categories				
	FTE	230.0	230.0	-	230.0
	Personal Services	14,864.6	17,434.5	-	17,434.5
	Employee Related Expenditures	5,509.4	6,524.3	-	6,524.3
	Subtotal Personal Services and ERE	20,373.9	23,958.8	-	23,958.8
	Professional & Outside Services	29,685.8	42,215.1	(100.0)	42,115.1
	Travel In-State	244.8	76.8	-	76.8
	Travel Out-Of-State	47.3	117.7	-	117.7
	Aid To Organizations & Individuals	17,056.8	48,614.7	(24,900.0)	23,714.7
	Other Operating Expenditures	2,829.1	7,016.4	-	7,016.4
	Capital Equipment	566.8	222.7	-	222.7
	Non-Capital Equipment	397.4	100.3	-	100.3
	Cost Allocation & Indirect Costs	11,271.1	11,428.3	-	11,428.3
	Transfers-Out	360.2	460.0	-	460.0
	Expenditure Categories Total:	82,833.1	134,210.8	(25,000.0)	109,210.8
De	epartment of Environmental Quality Total for All Funds:	165,569.3	266,782.6	6,546.3	273,328.9

Appro	priated and Non-Appropriated	FY 2023 Actuals	FY 2024 Expenditure	FY 2024 Funding	FY 2025 Total
	_	Actuals	Plan	Issue	Request
EVA-1-0	Support	30,804.8	64,128.1	5,002.5	69,130.6
EVA-2-0	Air Quality	43,337.6	56,847.9	5,614.1	62,462.0
EVA-3-0	Waste Programs	57,110.6	92,954.9	2,832.2	95,787.1
EVA-4-0	Water Quality	34,316.3	52,851.7	(6,902.5)	45,949.2
De	epartment of Environmental Quality Total for All Funds:	165,569.3	266,782.6	6,546.3	273,328.9

Agency:

Department of Environmental Quality

Fund: AA1000 General Fund (Appropriated)

		FY 2023 Actuals	FY 2024 Expenditure Plan	FY 2025 Funding Issue	FY 2025 Total Request
Program	ı:				
EVA-1-0	Support	(0.0)	-	14,500.0	14,500.0
EVA-3-0	Waste Programs	-	15,000.0	2,505.4	17,505.4
EVA-4-0	Water Quality	7,498.4	16,000.0	(6,500.0)	9,500.0
G	General Fund (Appropriated) Summary Total:	7,498.4	31,000.0	10,505.4	41,505.4
	Expenditure Categories				
	FTE	4.0	5.0	-	5.0
	Personal Services	255.0	403.1	280.1	683.2
	Employee Related Expenditures	96.7	154.4	79.5	233.9
	Subtotal Personal Services and ERE	351.7	557.5	359.6	917.1
	Professional & Outside Services	494.7	5,327.9	(5,220.2)	107.7
	Travel In-State	-	6.0	0.8	6.8
	Travel Out-Of-State	6.9	25.0	(20.2)	4.8
	Aid To Organizations & Individuals	83.2	-	-	-
	Other Operating Expenditures	3.6	4.4	23.0	27.4
	Capital Equipment	-	-	-	-
	Non-Capital Equipment	-	-	-	-
	Cost Allocation & Indirect Costs	158.3	579.2	(537.6)	41.6
	Transfers-Out	6,400.0	24,500.0	15,900.0	40,400.0
	Expenditure Categories Total:	7,498.4	31,000.0	10,505.4	41,505.4

Agency	Agency: Department of Environmental Quality					
Fund:	EV2000 Federal Grants Fund (Non-Ap	propriated)				
		FY 2023 Actuals	FY 2024 Expenditure Plan	FY 2025 Funding Issue	FY 2025 Tota Request	
Program						
EVA-1-0	Support	1,055.9	998.4	-	998.4	
EVA-2-0	Air Quality	5,115.5	15,020.8	-	15,020.8	
EVA-3-0	Waste Programs	6,282.3	11,978.1	-	11,978.1	
EVA-4-0	Water Quality	6,171.9	7,459.3	-	7,459.3	
	Federal Grants Fund (Non-Appropriated) Summary Total:	18,625.6	35,456.6	-	35,456.6	
	Expenditure Categories					
	FTE	87.6	96.9	-	96.9	
	Personal Services	5,797.2	7,707.0	-	7,707.0	
	Employee Related Expenditures	2,154.6	2,949.8	-	2,949.8	
	Subtotal Personal Services and ERE	7,951.8	10,656.8	-	10,656.8	
	Professional & Outside Services	5,331.5	17,591.6	-	17,591.6	
	Travel In-State	115.1	50.6	-	50.6	
	Travel Out-Of-State	26.4	64.2	-	64.2	
	Aid To Organizations & Individuals	1,034.7	2,014.7	-	2,014.7	
	Other Operating Expenditures	344.8	479.6	-	479.6	
	Capital Equipment	44.3	222.7	-	222.7	
	Non-Capital Equipment	32.8	12.3	-	12.3	
	Cost Allocation & Indirect Costs	3,578.3	4,196.1	-	4,196.1	
	Transfers-Out	165.8	168.0	-	168.0	
	Expenditure Categories Total:	18,625.6	35,456.6	-	35,456.6	

Department of Environmental Quality

Fund: EV2082 DEQ Emissions Inspection Fund (Appropriated)							
		FY 2023 Actuals	FY 2024 Expenditure Plan	FY 2025 Funding Issue	FY 2025 Total Request		
Program	1:						
EVA-1-0	Support	59.0	777.3	-	777.3		
EVA-2-0	Air Quality	27,238.5	29,701.5	1,310.0	31,011.5		
DE	Q Emissions Inspection Fund (Appropriated) Summary Total:	27,297.4	30,478.8	1,310.0	31,788.8		
	Expenditure Categories						
	FTE	19.4	22.0	-	22.0		
	Personal Services	1,285.2	1,725.2	-	1,725.2		
	Employee Related Expenditures	510.1	704.4	-	704.4		
	Subtotal Personal Services and ERE	1,795.3	2,429.6	-	2,429.6		
	Professional & Outside Services	23,389.0	23,889.6	-	23,889.6		
	Travel In-State	24.6	2.0	-	2.0		
	Travel Out-Of-State	3.2	12.0	-	12.0		
	Aid To Organizations & Individuals	1,234.6	1,512.1	-	1,512.1		
	Other Operating Expenditures	42.2	61.3	-	61.3		
	Capital Equipment	-	-	-	-		
	Non-Capital Equipment	0.7	1.0	-	1.0		
	Cost Allocation & Indirect Costs	807.9	2,571.2	1,310.0	3,881.2		
	Transfers-Out	-	-	-	-		
	Expenditure Categories Total:	27,297.4	30,478.8	1,310.0	31,788.8		

Agency:

Agency	Department of Environmental	Quality			
Fund:	EV2178 Hazardous Waste Managemen	t Fund (Appro	priated)		
		FY 2023 Actuals	FY 2024 Expenditure Plan	FY 2025 Funding Issue	FY 2025 Total Request
Program					
EVA-1-0	Support	468.6	662.3	-	662.3
EVA-3-0	Waste Programs	1,137.9	1,277.1	184.6	1,461.7
	Hazardous Waste Management Fund (Appropriated) Summary Total:	1,606.6	1,939.4	184.6	2,124.0
	Expenditure Categories				
	FTE	10.1	10.6	-	10.6
	Personal Services	676.4	848.2	70.5	918.7
	Employee Related Expenditures	262.7	325.4	28.5	353.9
	Subtotal Personal Services and ERE	939.1	1,173.6	99.0	1,272.6
	Professional & Outside Services	180.0	374.8	55.4	430.2
	Travel In-State	15.0	3.6	0.4	4.0
	Travel Out-Of-State	1.4	5.1	0.8	5.9
	Aid To Organizations & Individuals	-	-	-	-
	Other Operating Expenditures	96.7	19.4	2.9	22.3
	Capital Equipment	-	-	-	-
	Non-Capital Equipment	1.5	-	-	-
	Cost Allocation & Indirect Costs	290.0	362.9	26.1	389.0
	Transfers-Out	82.9	-	-	-
	Expenditure Categories Total:	1,606.6	1,939.4	184.6	2,124.0

Agency: Department of Environmental Quality							
Fund:	EV2221 Water Quality Assurance Revolving Fund (Non-Appropriated)						
		FY 2023 Actuals	FY 2024 Expenditure Plan	FY 2025 Funding Issue	FY 2025 Total Request		
Program							
EVA-1-0	Support	702.0	1,061.3	-	1,061.3		
EVA-3-0	Waste Programs	14,133.0	16,257.1	-	16,257.1		
EVA-4-0	Water Quality	1,435.3	1,930.2	-	1,930.2		
Wa	ter Quality Assurance Revolving Fund (Non- Appropriated) Summary Total:	16,270.3	19,248.6	-	19,248.6		
	Expenditure Categories						
	FTE	50.8	50.9	-	50.9		
	Personal Services	3,168.9	3,655.1	-	3,655.1		
	Employee Related Expenditures	1,101.5	1,235.0	-	1,235.0		
	Subtotal Personal Services and ERE	4,270.4	4,890.1	-	4,890.1		
	Professional & Outside Services	9,456.0	11,549.9	-	11,549.9		
	Travel In-State	15.2	10.8	-	10.8		
	Travel Out-Of-State	2.9	4.7	-	4.7		
	Aid To Organizations & Individuals	-	-	-	-		
	Other Operating Expenditures	49.0	33.8	-	33.8		
	Capital Equipment	414.3	-	-	-		
	Non-Capital Equipment	0.9	1.5	-	1.5		
	Cost Allocation & Indirect Costs	1,921.7	2,617.8	-	2,617.8		
	Transfers-Out	140.0	140.0	-	140.0		
	Expenditure Categories Total:	16,270.3	19,248.6		19,248.6		

Agency:		Department of Environmental Quality
Fund:	EV2226	Air Quality Fund (Appropriated)

		FY 2023 Actuals	FY 2024 Expenditure Plan	FY 2025 Funding Issue	FY 2025 Total Request
Program	ı:				
EVA-1-0	Support	663.8	1,031.3	-	1,031.3
EVA-2-0	Air Quality	4,015.1	4,637.0	4,304.1	8,941.1
EVA-3-0	Waste Programs	108.6	170.3	-	170.3
Air	Quality Fund (Appropriated) Summary Total:	4,787.5	5,838.6	4,304.1	10,142.7
	Expenditure Categories				
	FTE	33.7	32.9	-	32.9
	Personal Services	2,095.5	2,675.1	370.5	3,045.6
	Employee Related Expenditures	760.0	949.2	144.5	1,093.7
	Subtotal Personal Services and ERE	2,855.5	3,624.3	515.0	4,139.3
	Professional & Outside Services	226.5	186.7	2,897.2	3,083.9
	Travel In-State	80.9	22.2	38.0	60.2
	Travel Out-Of-State	11.4	21.5	-	21.5
	Aid To Organizations & Individuals	70.5	463.2	443.6	906.8
	Other Operating Expenditures	174.9	124.2	17.0	141.2
	Capital Equipment	77.3	35.0	-	35.0
	Non-Capital Equipment	5.3	7.5	-	7.5
	Cost Allocation & Indirect Costs	1,285.0	1,354.0	393.3	1,747.3
	Transfers-Out	-	-	-	-
	Expenditure Categories Total:	4,787.5	5,838.6	4,304.1	10,142.7

Agency	Agency: Department of Environmental Quality						
Fund:	EV2271 Underground Storage Tank Revolving Fund (Non-Appropriated)						
		FY 2023 Actuals	FY 2024 Expenditure Plan	FY 2025 Funding Issue	FY 2025 Total Request		
Progran							
EVA-1-0	Support	6,085.3	9,721.4	-	9,721.4		
EVA-3-0	Waste Programs	30,583.4	39,882.8	-	39,882.8		
EVA-4-0	Water Quality	2,551.5	462.2	-	462.2		
	Underground Storage Tank Revolving Fund (Non-Appropriated) Summary Total:	39,220.2	50,066.4	-	50,066.4		
	Expenditure Categories						
	FTE	65.4	76.2	-	76.2		
	Personal Services	4,140.2	5,730.3	-	5,730.3		
	Employee Related Expenditures	1,596.7	2,199.6	-	2,199.6		
	Subtotal Personal Services and ERE	5,736.9	7,929.9	-	7,929.9		
	Professional & Outside Services	9,692.7	9,563.7	-	9,563.7		
	Travel In-State	84.6	14.9	-	14.9		
	Travel Out-Of-State	2.5	1.7	-	1.7		
	Aid To Organizations & Individuals	15,997.9	21,600.0	-	21,600.0		
	Other Operating Expenditures	2,415.1	6,484.8	-	6,484.8		
	Capital Equipment	108.2	-	-	-		
	Non-Capital Equipment	360.5	86.5	-	86.5		
	Cost Allocation & Indirect Costs	4,797.3	4,262.9	-	4,262.9		
	Transfers-Out	24.4	122.0	-	122.0		
	Expenditure Categories Total:	39,220.2	50,066.4	<u> </u>	50,066.4		

Agency	Department of Environmental	Quality			
Fund:	EV2289 Recycling Fund (Appropriated	i)			
		FY 2023 Actuals	FY 2024 Expenditure Plan	FY 2025 Funding Issue	FY 2025 Total Request
Program	n:				
EVA-1-0	Support	102.6	224.4	-	224.4
EVA-3-0	Waste Programs	2,166.3	4,291.5	(0.0)	4,291.5
Rec	cycling Fund (Appropriated) Summary Total:	2,268.8	4,515.9	(0.0)	4,515.9
	Expenditure Categories				
	FTE	9.4	17.5	-	17.5
	Personal Services	612.2	1,346.5	(1,050.3)	296.2
	Employee Related Expenditures	249.6	549.1	(409.6)	139.5
	Subtotal Personal Services and ERE	861.9	1,895.6	(1,459.9)	435.7
	Professional & Outside Services	18.7	45.8	-	45.8
	Travel In-State	0.1	0.3	-	0.3
	Travel Out-Of-State	-	-	-	-
	Aid To Organizations & Individuals	-	1,000.0	2,000.0	3,000.0
	Other Operating Expenditures	0.3	869.6	-	869.6
	Capital Equipment	-	-	-	-
	Non-Capital Equipment	-	-	-	-
	Cost Allocation & Indirect Costs	387.8	704.6	(540.1)	164.5
	Transfers-Out	1,000.0	-	-	-
	Expenditure Categories Total:	2,268.8	4,515.9		4,515.9

Agency	: Department of Environmental	Quality					
Fund:	EV2308 Monitoring Assistance Fund (I	EV2308 Monitoring Assistance Fund (Non-Appropriated)					
		FY 2023 Actuals	FY 2024 Expenditure Plan	FY 2025 Funding Issue	FY 2025 Total Request		
Program							
EVA-1-0	Support	35.5	21.3	-	21.3		
EVA-4-0	Water Quality	458.1	837.4	-	837.4		
Mon	itoring Assistance Fund (Non-Appropriated) Summary Total:	493.5	858.7	-	858.7		
	Expenditure Categories						
	FTE	0.8	0.4	-	0.4		
	Personal Services	52.7	34.4	-	34.4		
	Employee Related Expenditures	20.5	14.5	-	14.5		
	Subtotal Personal Services and ERE	73.2	48.9	-	48.9		
	Professional & Outside Services	387.4	740.0	-	740.0		
	Travel In-State	-	-	-	-		
	Travel Out-Of-State	-	-	-	-		
	Aid To Organizations & Individuals	-	-	-	-		
	Other Operating Expenditures	-	-	-	-		
	Capital Equipment	-	-	-	-		
	Non-Capital Equipment	-	-	-	-		
	Cost Allocation & Indirect Costs	32.9	69.8	-	69.8		
	Transfers-Out	-	-	-	-		
	Expenditure Categories Total:	493.5	858.7	-	858.7		

Agency	Department of Environmental	Quality			
Fund:	EV2328 Permit Administration Fund (A	ppropriated)			
		FY 2023 Actuals	FY 2024 Expenditure Plan	FY 2025 Funding Issue	FY 2025 Total Request
Program	ı:				
EVA-1-0	Support	103.2	1,280.3	-	1,280.3
EVA-2-0	Air Quality	4,254.1	5,857.4	-	5,857.4
EVA-3-0	Waste Programs	81.6	119.1	-	119.1
	Permit Administration Fund (Appropriated) Summary Total:	4,439.0	7,256.8	-	7,256.8
	Expenditure Categories				
	FTE	30.2	37.1	-	37.1
	Personal Services	2,041.7	3,050.4	-	3,050.4
	Employee Related Expenditures	756.2	1,152.6	-	1,152.6
	Subtotal Personal Services and ERE	2,797.9	4,203.0	-	4,203.0
	Professional & Outside Services	118.7	308.5	-	308.5
	Travel In-State	89.5	71.7	-	71.7
	Travel Out-Of-State	10.9	25.0	-	25.0
	Aid To Organizations & Individuals	-	-	-	-
	Other Operating Expenditures	155.3	1,038.5	-	1,038.5
	Capital Equipment	3.0	14.0	-	14.0
	Non-Capital Equipment	4.6	19.4	-	19.4
	Cost Allocation & Indirect Costs	1,259.1	1,576.7	-	1,576.7
	Transfers-Out	-	-	-	-
	Expenditure Categories Total:	4,439.0	7,256.8		7,256.8

Agency: Department of Environmental	Quality					
Fund: EV2365 Voluntary Vehicle Repair & Re	EV2365 Voluntary Vehicle Repair & Retrofit Program Fund (Non-Appropriated)					
	FY 2023 Actuals	FY 2024 Expenditure Plan	FY 2025 Funding Issue	FY 2025 Total Request		
Program:						
EVA-2-0 Air Quality	2,714.5	1,631.2	-	1,631.2		
Voluntary Vehicle Repair & Retrofit Program Fund (Non-Appropriated) Summary Total:	2,714.5	1,631.2	-	1,631.2		
Expenditure Categories						
FTE	-	-	-	-		
Personal Services	-	-	-	-		
Employee Related Expenditures	-	-	-	-		
Subtotal Personal Services and ERE	-	-	-	-		
Professional & Outside Services	2,714.5	1,524.5	-	1,524.5		
Travel In-State	-	-	-	-		
Travel Out-Of-State	-	-	-	-		
Aid To Organizations & Individuals	-	-	-	-		
Other Operating Expenditures	-	-	-	-		
Capital Equipment	-	-	-	-		
Non-Capital Equipment	-	-	-	-		
Cost Allocation & Indirect Costs	-	106.7	-	106.7		
Transfers-Out	-	-	-	-		
Expenditure Categories Total:	2,714.5	1,631.2	-	1,631.2		

Fund:	EV2449 Employee Recognition Fund (Non-Appropriated)						
		FY 2023 Actuals	FY 2024 Expenditure Plan	FY 2025 Funding Issue	FY 2025 Total Request		
Program							
EVA-1-0	Support	1.3	1.4	-	1.4		
Emp	loyee Recognition Fund (Non-Appropriated) Summary Total:	1.3	1.4	-	1.4		
	Expenditure Categories						
	FTE	-	-	-	-		
	Personal Services	-	-	-	-		
	Employee Related Expenditures	-	-	-	-		
	Subtotal Personal Services and ERE	-	-	-			
	Professional & Outside Services	-	-	-	-		
	Travel In-State	-	-	-	-		
	Travel Out-Of-State	-	-	-	-		
	Aid To Organizations & Individuals	-	-	-	-		
	Other Operating Expenditures	1.3	1.4	-	1.4		
	Capital Equipment	-	-	-	-		
	Non-Capital Equipment	-	-	-	-		
	Cost Allocation & Indirect Costs	-	-	-	-		
	Transfers-Out	-	-	-	-		
	Expenditure Categories Total:	1.3	1.4		1.4		

Т

Agency:		Department of Environmental Quality
Fund:	EV2500	IGA and ISA Fund (Non-Appropriated)

		FY 2023 Actuals	FY 2024 Expenditure Plan	FY 2025 Funding Issue	FY 2025 Total Request
Program	ı:				
EVA-1-0	Support	480.8	440.9	-	440.9
EVA-3-0	Waste Programs	331.7	1,043.7	-	1,043.7
EVA-4-0	Water Quality	4,300.8	100.0	-	100.0
IGA	and ISA Fund (Non-Appropriated) Summary Total:	5,113.3	1,584.6	-	1,584.6
	Expenditure Categories				
	FTE	23.9	4.0	-	4.0
	Personal Services	1,574.7	185.3	-	185.3
	Employee Related Expenditures	585.0	72.8	-	72.8
	Subtotal Personal Services and ERE	2,159.7	258.1	-	258.1
	Professional & Outside Services	1,973.5	1,030.4	-	1,030.4
	Travel In-State	29.6	-	-	-
	Travel Out-Of-State	15.6	47.1	-	47.1
	Aid To Organizations & Individuals	24.2	100.0	-	100.0
	Other Operating Expenditures	18.7	16.8	-	16.8
	Capital Equipment	-	-	-	-
	Non-Capital Equipment	3.2	-	-	-
	Cost Allocation & Indirect Costs	858.9	102.2	-	102.2
	Transfers-Out	30.0	30.0	-	30.0
	Expenditure Categories Total:	5,113.3	1,584.6	-	1,584.6

Agency: Department of Environmental	Quality					
Fund: EV2563 Institutional & Engineering Co	EV2563 Institutional & Engineering Control Fund (Non-Appropriated)					
	FY 2023 Actuals	FY 2024 Expenditure Plan	FY 2025 Funding Issue	FY 2029 Tota Reques		
Program:						
EVA-3-0 Waste Programs	14.9	-	-			
Institutional & Engineering Control Fund (Non- Appropriated) Summary Total:	14.9	-	-			
Expenditure Categories						
FTE	0.1	-	-			
Personal Services	7.3	-	-			
Employee Related Expenditures	2.9	-	-			
Subtotal Personal Services and ERE	10.2	-	-			
Professional & Outside Services	-	-	-			
Travel In-State	-	-	-			
Travel Out-Of-State	-	-	-			
Aid To Organizations & Individuals	-	-	-			
Other Operating Expenditures	-	-	-			
Capital Equipment	-	-	-			
Non-Capital Equipment	-	-	-			
Cost Allocation & Indirect Costs	4.6	-	-			
Transfers-Out	-	-	-			
Expenditure Categories Total:	14.9					

Fund:	EV2564 Voluntary Remediation Fund (Non-Appropriated)						
		FY 2023 Actuals	FY 2024 Expenditure Plan	FY 2025 Funding Issue	FY 2025 Tota Request		
Program							
EVA-3-0	Waste Programs	379.4	363.3	-	363.3		
	Voluntary Remediation Fund (Non- Appropriated) Summary Total:	379.4	363.3	-	363.3		
	Expenditure Categories						
	FTE	1.4	1.6	-	1.6		
	Personal Services	123.6	122.4	-	122.4		
	Employee Related Expenditures	48.3	52.6	-	52.6		
	Subtotal Personal Services and ERE	171.8	175.0	-	175.0		
	Professional & Outside Services	130.0	115.0	-	115.0		
	Travel In-State	0.3	0.5	-	0.5		
	Travel Out-Of-State	-	-	-			
	Aid To Organizations & Individuals	-	-	-			
	Other Operating Expenditures	-	-	-			
	Capital Equipment	-	-	-			
	Non-Capital Equipment	-	-	-			
	Cost Allocation & Indirect Costs	77.3	72.8	-	72.8		
	Transfers-Out	-	-	-			
	Expenditure Categories Total:	379.4	363.3	-	363.3		

Т

Agency: Department of Environmental	Quality					
Fund: EV2985 Coronavirus State and Local F	EV2985 Coronavirus State and Local Fiscal Recovery Fund (Non-Appropriated)					
	FY 2023 Actuals	FY 2024 Expenditure Plan	FY 2025 Funding Issue	FY 2025 Tota Reques		
Program:						
EVA-1-0 Support	-	25,000.0	(25,000.0)			
Coronavirus State and Local Fiscal Recovery Fund (Non-Appropriated) Summary Total:	-	25,000.0	(25,000.0)			
Expenditure Categories						
FTE	-	-	-			
Personal Services	-	-	-			
Employee Related Expenditures	-	-	-			
Subtotal Personal Services and ERE	-	-	-			
Professional & Outside Services	-	100.0	(100.0)			
Travel In-State	-	-	-			
Travel Out-Of-State	-	-	-			
Aid To Organizations & Individuals	-	24,900.0	(24,900.0)			
Other Operating Expenditures	-	-	-			
Capital Equipment	-	-	-			
Non-Capital Equipment	-	-	-			
Cost Allocation & Indirect Costs	-	-	-			
Transfers-Out	-	-	-			
Expenditure Categories Total:	-	25,000.0	(25,000.0)			

Agency	: Department of Environmental	Quality				
Fund:	EV3006 Specific Site Judgment Fund (Non-Appropriated)					
		FY 2023 Actuals	FY 2024 Expenditure Plan	FY 2025 Funding Issue	FY 2025 Tota Request	
Program	:					
EVA-3-0	Waste Programs	0.2	-	-	-	
	Specific Site Judgment Fund (Non- Appropriated) Summary Total:	0.2	-	-		
	Expenditure Categories					
	FTE	-	-	-	-	
	Personal Services	-	-	-	-	
	Employee Related Expenditures	-	-	-	-	
	Subtotal Personal Services and ERE	-	-	-		
	Professional & Outside Services	0.2	-	-	-	
	Travel In-State	-	-	-	-	
	Travel Out-Of-State	-	-	-	-	
	Aid To Organizations & Individuals	-	-	-	-	
	Other Operating Expenditures	-	-	-	-	
	Capital Equipment	-	-	-	-	
	Non-Capital Equipment	-	-	-	-	
	Cost Allocation & Indirect Costs	-	-	-	-	
	Transfers-Out	-	-	-	-	
	Expenditure Categories Total:	0.2	-		-	

Agency	Department of Environmental	Quality				
Fund:	EV3031 Emergency Response Fund (Appropriated)					
		FY 2023 Actuals	FY 2024 Expenditure Plan	FY 2025 Funding Issue	FY 2025 Total Request	
Program	1:					
EVA-3-0	Waste Programs	475.7	132.8	142.2	275.0	
	Emergency Response Fund (Appropriated) Summary Total:	475.7	132.8	142.2	275.0	
	Expenditure Categories					
	FTE	-	-	-	-	
	Personal Services	-	-	-	-	
	Employee Related Expenditures	-	-	-	-	
	Subtotal Personal Services and ERE	-	-	-	-	
	Professional & Outside Services	39.7	-	-	-	
	Travel In-State	-	-	-	-	
	Travel Out-Of-State	-	-	-	-	
	Aid To Organizations & Individuals	(0.0)	-	-	-	
	Other Operating Expenditures	436.0	132.8	142.2	275.0	
	Capital Equipment	-	-	-	-	
	Non-Capital Equipment	-	-	-	-	
	Cost Allocation & Indirect Costs	-	-	-	-	
	Transfers-Out	-	-	-	-	
	Expenditure Categories Total:	475.7	132.8	142.2	275.0	

Agency	Department of Environmental	Quality			
Fund:	EV3110 Solid Waste Fee Fund (Appropriated)				
		FY 2023 Actuals	FY 2024 Expenditure Plan	FY 2025 Funding Issue	FY 2025 Tota Request
Program	n:				
EVA-1-0	Support	559.1	375.1	-	375.1
EVA-3-0	Waste Programs	1,370.0	2,209.8	-	2,209.8
Solid Waste Fee Fund (Appropriated) Summary Total:		1,929.1	2,584.9	-	2,584.9
	Expenditure Categories				
	FTE	13.0	8.5	-	8.5
	Personal Services	828.1	704.5	-	704.5
	Employee Related Expenditures	299.0	242.9	-	242.9
	Subtotal Personal Services and ERE	1,127.0	947.4	-	947.4
	Professional & Outside Services	59.1	80.5	-	80.5
	Travel In-State	34.7	5.6	-	5.6
	Travel Out-Of-State	0.1	3.6	-	3.6
	Aid To Organizations & Individuals	-	-	-	-
	Other Operating Expenditures	199.5	1,416.6	-	1,416.6
	Capital Equipment	-	-	-	-
	Non-Capital Equipment	1.5	-	-	-
	Cost Allocation & Indirect Costs	507.2	131.2	-	131.2
	Transfers-Out	-	-	-	-
	Expenditure Categories Total:	1,929.1	2,584.9		2,584.9

Agency: Department of Environmental Quality						
Fund:	EV4100 Water Quality Fee Fund (Appropriated)					
		FY 2023 Actuals	FY 2024 Expenditure Plan	FY 2025 Funding Issue	FY 2025 Total Request	
Program						
EVA-1-0	Support	1,763.4	3,606.2	-	3,606.2	
EVA-3-0	Waste Programs	26.3	176.2	-	176.2	
EVA-4-0	Water Quality	10,594.6	24,070.8	(0.0)	24,070.8	
	Water Quality Fee Fund (Appropriated) Summary Total:	12,384.4	27,853.2	(0.0)	27,853.2	
	Expenditure Categories					
	FTE	84.2	103.2	-	103.2	
	Personal Services	5,428.0	8,370.1	(0.0)	8,370.1	
	Employee Related Expenditures	1,925.1	2,986.9	0.0	2,986.9	
	Subtotal Personal Services and ERE	7,353.1	11,357.0	(0.0)	11,357.0	
	Professional & Outside Services	2,853.7	4,930.6	0.0	4,930.6	
	Travel In-State	152.9	112.1	-	112.1	
	Travel Out-Of-State	40.9	56.0	-	56.0	
	Aid To Organizations & Individuals	46.6	2.5	-	2.5	
	Other Operating Expenditures	612.8	7,070.7	-	7,070.7	
	Capital Equipment	85.0	100.0	-	100.0	
	Non-Capital Equipment	13.6	14.0	-	14.0	
	Cost Allocation & Indirect Costs	1,225.8	4,210.3	-	4,210.3	
	Transfers-Out	-	-	-	-	
	Expenditure Categories Total:	12,384.4	27,853.2	(0.0)	27,853.2	

Department of Environmental Quality

		FY 2023 Actuals	FY 2024 Expenditure Plan	FY 2025 Funding Issue	FY 2025 Total Request
Program					
EVA-1-0	Support	(0.0)	-	1,002.5	1,002.5
EVA-4-0	Water Quality	1,305.7	1,991.8	(402.5)	1,589.3
	Safe Drinking Water Program Fund (Appropriated) Summary Total:	1,305.7	1,991.8	600.0	2,591.8
	Expenditure Categories				
	FTE	7.5	11.5	-	11.5
	Personal Services	514.3	993.7	222.0	1,215.7
	Employee Related Expenditures	190.8	356.3	71.9	428.2
	Subtotal Personal Services and ERE	705.0	1,350.0	293.9	1,643.9
	Professional & Outside Services	94.6	90.9	183.6	274.5
	Travel In-State	28.2	4.1	0.0	4.1
	Travel Out-Of-State	4.6	13.4	-	13.4
	Aid To Organizations & Individuals	-	-	-	-
	Other Operating Expenditures	155.9	27.6	0.9	28.5
	Capital Equipment	-	-	-	-
	Non-Capital Equipment	-	-	-	-
	Cost Allocation & Indirect Costs	317.3	505.8	121.6	627.4
	Transfers-Out	-	-	-	-
	Expenditure Categories Total:	1,305.7	1,991.8	600.0	2,591.8

Agency:

Agency: Department of Environmental	Quality					
Fund: EV9000 Indirect Cost Recovery Fund (EV9000 Indirect Cost Recovery Fund (Appropriated)					
	FY 2023 Actuals	FY 2024 Expenditure Plan	FY 2025 Funding Issue	FY 2025 Total Request		
Program:						
EVA-1-0 Support	18,724.4	18,926.5	14,500.0	33,426.5		
EVA-3-0 Waste Programs	19.3	53.1	-	53.1		
Indirect Cost Recovery Fund (Appropriated) Summary Total:	18,743.7	18,979.6	14,500.0	33,479.6		
Expenditure Categories						
FTE	144.2	107.4	-	107.4		
Personal Services	8,809.2	8,517.4	9,100.1	17,617.5		
Employee Related Expenditures	3,065.1	2,800.7	3,549.0	6,349.7		
Subtotal Personal Services and ERE	11,874.3	11,318.1	12,649.1	23,967.2		
Professional & Outside Services	715.4	1,440.1	1,850.9	3,291.0		
Travel In-State	68.8	769.9	-	769.9		
Travel Out-Of-State	28.8	53.9	-	53.9		
Aid To Organizations & Individuals	-	-	-	-		
Other Operating Expenditures	5,671.9	4,842.1	-	4,842.1		
Capital Equipment	3.6	200.0	-	200.0		
Non-Capital Equipment	67.9	50.0	-	50.0		
Cost Allocation & Indirect Costs	-	-	-	-		
Transfers-Out	312.9	305.5	-	305.5		
Expenditure Categories Total:	18,743.7	18,979.6	14,500.0	33,479.6		

Agency:

	FY 2023 Actuals	FY 2024 Expenditure Plan	FY 2025 Funding Issue	FY 2025 Total Request
Program: EVA-1-0 Support				
Expenditure Categories				
FTE	196.4	193.1	-	193.1
Personal Services	12,181.6	15,350.4	9,643.9	24,994.3
Employee Related Expenditures	4,290.6	5,305.2	3,734.8	9,040.0
Subtotal Personal Services and ERE	16,472.3	20,655.6	13,378.7	34,034.3
Professional & Outside Services	2,401.3	1,861.5	1,751.7	3,613.2
Travel In-State	76.5	782.4	2.1	784.5
Travel Out-Of-State	44.4	103.6	-	103.6
Aid To Organizations & Individuals	-	24,900.0	(24,900.0)	-
Other Operating Expenditures	8,939.2	11,743.6	-	11,743.6
Capital Equipment	111.9	200.0	-	200.0
Non-Capital Equipment	428.9	125.0	-	125.0
Cost Allocation & Indirect Costs	1,963.1	3,420.9	270.0	3,690.9
Transfers-Out	367.3	335.5	14,500.0	14,835.5
Expenditure Categories Total:	30,804.8	64,128.1	5,002.5	69,130.6
Fund Source				
Appropriated Funds				
General Fund (Appropriated)	(0.0)	-	14,500.0	14,500.0
DEQ Emissions Inspection Fund (Appropriated)	59.0	777.3	-	777.3
Hazardous Waste Management Fund (Appropriated)	468.6	662.3	-	662.3
Air Quality Fund (Appropriated)	663.8	1,031.3	-	1,031.3
Recycling Fund (Appropriated)	102.6	224.4	-	224.4
Permit Administration Fund (Appropriated)	103.2	1,280.3	-	1,280.3
Solid Waste Fee Fund (Appropriated)	559.1	375.1	-	375.1
Water Quality Fee Fund (Appropriated)	1,763.4	3,606.2	-	3,606.2
Safe Drinking Water Program Fund (Appropriated)	(0.0)	-	1,002.5	1,002.5
	40 704 4	10 000 5	44 500 0	22 400 5
Indirect Cost Recovery Fund (Appropriated)	18,724.4	18,926.5	14,500.0	33,426.5

Agency:

	FY 2023 Actuals	FY 2024 Expenditure Plan	FY 2025 Funding Issue	FY 2025 Total Request
Program: EVA-1-0 Support				
Non-Appropriated Funds				
Federal Grants Fund (Non-Appropriated)	1,055.9	998.4	-	998.4
Water Quality Assurance Revolving Fund (Non-Appropriated)	702.0	1,061.3	-	1,061.3
Underground Storage Tank Revolving Fund (Non-Appropriated)	6,085.3	9,721.4	-	9,721.4
Monitoring Assistance Fund (Non- Appropriated)	35.5	21.3	-	21.3
Employee Recognition Fund (Non- Appropriated)	1.3	1.4	-	1.4
IGA and ISA Fund (Non-Appropriated)	480.8	440.9	-	440.9
Coronavirus State and Local Fiscal Recovery Fund (Non-Appropriated)	-	25,000.0	(25,000.0)	-
Non-Appropriated Funds Total:	8,360.7	37,244.7	(25,000.0)	12,244.7
Support Total:	30,804.8	64,128.1	5,002.5	69,130.6
Expenditure Categories FTE	196.4	193.1	-	193.1
Personal Services	12,181.6	15,350.4	9,643.9	24,994.3
Employee Related Expenditures	4,290.6	5,305.2	3,734.8	9,040.0
Subtotal Personal Services and ERE	16,472.3	20,655.6	13,378.7	34,034.3
Professional & Outside Services	2,401.3	1,861.5	1,751.7	3,613.2
Travel In-State	76.5	782.4	2.1	784.5
Travel Out-Of-State	44.4	103.6	-	103.6
Aid To Organizations & Individuals	-	24,900.0	(24,900.0)	-
Other Operating Expenditures	8,939.2	11,743.6	-	11,743.6
Capital Equipment	111.9	200.0	-	200.0
Non-Capital Equipment	428.9	125.0	-	125.0
Cost Allocation & Indirect Costs	1,963.1	3,420.9	270.0	3,690.9
Transfers-Out	367.3	335.5	14,500.0	14,835.5
Expenditure Categories Total:	30,804.8	64,128.1	5,002.5	69,130.6

Agency:	Department of Enviro	nmental Quality			
		FY 2023 Actuals	FY 2024 Expenditure Plan	FY 2025 Funding Issue	FY 2025 Total Request
Program: EVA-1-0	Support				
Sub Program: EVA-1-1	Support				
Fund Source					
Appropriated Funds					
General Fund (Appropriated	1)	(0.0)	-	14,500.0	14,500.0
DEQ Emissions Inspection F (Appropriated)	Fund	59.0	777.3	-	777.3
Hazardous Waste Managen (Appropriated)	nent Fund	468.6	662.3	-	662.3
Air Quality Fund (Appropriat	ed)	663.8	1,031.3	-	1,031.3
Recycling Fund (Appropriate	ed)	102.6	224.4	-	224.4
Permit Administration Fund	(Appropriated)	103.2	1,280.3	-	1,280.3
Solid Waste Fee Fund (App	ropriated)	559.1	375.1	-	375.1
Water Quality Fee Fund (Ap	propriated)	1,763.4	3,606.2	-	3,606.2
Safe Drinking Water Program (Appropriated)	m Fund	(0.0)	-	1,002.5	1,002.5
Indirect Cost Recovery Fund	d (Appropriated)	18,724.4	18,926.5	14,500.0	33,426.5
Approp	priated Funds Total:	22,444.1	26,883.4	30,002.5	56,885.9
Non-Appropriated Funds					
Federal Grants Fund (Non-A	Appropriated)	1,055.9	998.4	-	998.4
Water Quality Assurance Re (Non-Appropriated)	evolving Fund	702.0	1,061.3	-	1,061.3
Underground Storage Tank (Non-Appropriated)	Revolving Fund	6,085.3	9,721.4	-	9,721.4
Monitoring Assistance Fund Appropriated)	(Non-	35.5	21.3	-	21.3
Employee Recognition Func Appropriated)	d (Non-	1.3	1.4	-	1.4
IGA and ISA Fund (Non-App	propriated)	480.8	440.9	-	440.9
Coronavirus State and Loca Fund (Non-Appropriated)	l Fiscal Recovery	-	25,000.0	(25,000.0)	-
Non-Approp	oriated Funds Total:	8,360.7	37,244.7	(25,000.0)	12,244.7
	Support Total:	30,804.8	64,128.1	5,002.5	69,130.6

Agency:

	FY 2023 Actuals	FY 2024 Expenditure Plan	FY 2025 Funding Issue	FY 2025 Total Request
Program: EVA-2-0 Air Quality				
Expenditure Categories				
FTE	102.2	99.7	-	99.7
Personal Services	6,585.3	7,927.7	370.5	8,298.2
Employee Related Expenditures	2,439.9	2,945.3	144.5	3,089.8
Subtotal Personal Services and ERE	9,025.2	10,873.0	515.0	11,388.0
Professional & Outside Services	27,362.4	35,556.1	2,897.2	38,453.3
Travel In-State	272.5	115.1	38.0	153.1
Travel Out-Of-State	33.4	62.0	-	62.0
Aid To Organizations & Individuals	2,039.8	3,056.3	443.6	3,499.9
Other Operating Expenditures	376.4	1,184.8	17.0	1,201.8
Capital Equipment	124.6	271.7	-	271.7
Non-Capital Equipment	41.9	40.2	-	40.2
Cost Allocation & Indirect Costs	4,061.3	5,688.7	1,703.3	7,392.0
Transfers-Out	-	-	-	
Expenditure Categories Total:	43,337.6	56,847.9	5,614.1	62,462.0
Fund Source				
Appropriated Funds				
DEQ Emissions Inspection Fund (Appropriated)	27,238.5	29,701.5	1,310.0	31,011.5
Air Quality Fund (Appropriated)	4,015.1	4,637.0	4,304.1	8,941.1
Permit Administration Fund (Appropriated)	4,254.1	5,857.4	-	5,857.4
Appropriated Funds Total:	35,507.7	40,195.9	5,614.1	45,810.0
Non-Appropriated Funds				
Federal Grants Fund (Non-Appropriated)	5,115.5	15,020.8	-	15,020.8
Voluntary Vehicle Repair & Retrofit Program Fund (Non-Appropriated)	2,714.5	1,631.2	-	1,631.2
Non-Appropriated Funds Total:	7,829.9	16,652.0	-	16,652.0
Air Quality Total:	43,337.6	56,847.9	5,614.1	62,462.0
Sub Program: EVA-2-1 Monitoring & Assess	sment			
Expenditure Categories				
FTE	27.0	22.2	-	22.2
Date Printed: 8/30/2023 8:43:47 AM	PBU Summary	All	dollars are presented in	thousands (not FTE

Agency: Department of Envir	onmental Quality			
	FY 2023 Actuals	FY 2024 Expenditure Plan	FY 2025 Funding Issue	FY 2025 Total Request
Program: EVA-2-0 Air Quality				
Sub Program: EVA-2-1 Monitoring & Asses	sment			
Personal Services	1,611.1	1,713.1	_	1,713.1
Employee Related Expenditures	617.1	673.8	-	673.8
Subtotal Personal Services and ERE	2,228.2	2,386.9		2,386.9
Professional & Outside Services	144.4	199.9	186.9	386.8
Travel In-State	78.9	4.0	-	4.0
Travel Out-Of-State	9.5	5.0	-	5.0
Aid To Organizations & Individuals	413.2	303.7	-	303.7
Other Operating Expenditures	193.3	243.2	-	243.2
Capital Equipment	124.6	271.7	-	271.7
Non-Capital Equipment	30.6	35.2	-	35.2
Cost Allocation & Indirect Costs	1,002.7	897.1	13.1	910.2
Transfers-Out	-	-	-	-
Expenditure Categories Total:	4,225.4	4,346.7	200.0	4,546.7
Fund Source				
Appropriated Funds				
Air Quality Fund (Appropriated)	2,051.5	1,946.7	200.0	2,146.7
Permit Administration Fund (Appropriated)	203.8	248.5	-	248.5
Appropriated Funds Total:	2,255.3	2,195.2	200.0	2,395.2
 Non-Appropriated Funds				
Federal Grants Fund (Non-Appropriated)	1,970.1	2,151.5	-	2,151.5
Non-Appropriated Funds Total:	1,970.1	2,151.5	-	2,151.5
Air Quality Total:	4,225.4	4,346.7	200.0	4,546.7
Sub Program: EVA-2-2 Facility Emissions C	Control			
Expenditure Categories				
FTE	27.8	28.7	-	28.7
Personal Services	1,857.1	2,311.9		2,311.9
Employee Related Expenditures	700.3	864.9	_	864.9
Subtotal Personal Services and ERE	2,557.4	3,176.8		3,176.8
Professional & Outside Services	51.9	214.4		214.4
Date Printed: 8/30/2023 8:43:47 AM	PBU Summary		dollars are presented in	

Agency:

			FY 2023 Actuals	FY 2024 Expenditure Plan	FY 2025 Funding Issue	FY 2025 Total Request
Program: EV	A-2-0	Air Quality				
Sub Program: EV	A-2-2	Facility Emissions Co	ntrol			
Travel In-State			110.1	85.3	-	85.3
Travel Out-Of-State			9.2	24.0	-	24.0
Aid To Organizations	& Individ	duals	-	158.6	-	158.6
Other Operating Expe	enditures	;	62.2	796.5	-	796.5
Capital Equipment			-	-	-	-
Non-Capital Equipme	ent		2.2	1.5	-	1.5
Cost Allocation & Ind	irect Cos	ts	1,150.8	1,190.4	-	1,190.4
Transfers-Out			-	-	-	-
Ex	penditu	re Categories Total:	3,943.9	5,647.5	-	5,647.5
Fund Source						
Appropriated Funds	5					
Air Quality Fund (A	ppropriat	ed)	91.1	223.3	-	223.3
Permit Administration	on Fund	(Appropriated)	3,690.9	5,082.3	-	5,082.3
	Approp	priated Funds Total:	3,782.1	5,305.6	-	5,305.6
Non-Appropriated F	unds					
Federal Grants Fun	d (Non-A	Appropriated)	161.8	341.9	-	341.9
Nor	n-Approp	priated Funds Total:	161.8	341.9	-	341.9
		Air Quality Total:	3,943.9	5,647.5	-	5,647.5
Sub Program: EV	'A-2-3	Air Improvement Plan	ning			
Expenditure Cat	egories					
FTE			24.6	24.5	-	24.5
Personal Services			1,614.6	2,002.8	370.5	2,373.3
Employee Related Ex	kpenditur	es	558.1	626.7	144.5	771.2
Subtotal Personal S	ervices	and ERE	2,172.8	2,629.5	515.0	3,144.5
Professional & Outsic	de Servic	es	97.1	191.7	-	191.7
Travel In-State			1.3	2.8	38.0	40.8
Travel Out-Of-State			7.5	10.5	-	10.5
Aid To Organizations	& Individ	duals	146.9	408.2	-	408.2
Other Operating Expe	enditures	i	57.7	86.0	17.0	103.0

Agency: Department of Environmental Quality

	FY 2023 Actuals	FY 2024 Expenditure Plan	FY 2025 Funding Issue	FY 2025 Total Request
Program: EVA-2-0 Air Quality				
Sub Program: EVA-2-3 Air Improvement Plan	ning			
Capital Equipment	-	-	-	-
Non-Capital Equipment	-	1.5	-	1.5
Cost Allocation & Indirect Costs	977.8	991.2	190.5	1,181.7
Transfers-Out	-	-	-	-
Expenditure Categories Total:	3,461.0	4,321.4	760.5	5,081.9
Fund Source				
Appropriated Funds				
Air Quality Fund (Appropriated)	1,837.6	2,446.9	760.5	3,207.4
Permit Administration Fund (Appropriated)	178.6	279.5	-	279.5
Appropriated Funds Total:	2,016.2	2,726.4	760.5	3,486.9
Non-Appropriated Funds				
Federal Grants Fund (Non-Appropriated)	1,444.8	1,595.0	-	1,595.0
Non-Appropriated Funds Total:	1,444.8	1,595.0	-	1,595.0
Air Quality Total:	3,461.0	4,321.4	760.5	5,081.9
Sub Program: EVA-2-4 Oil & Gas				
Expenditure Categories				
FTE	3.8	7.2	-	7.2
Personal Services	243.2	555.8	-	555.8
Employee Related Expenditures	63.3	223.4	-	223.4
Subtotal Personal Services and ERE	306.5	779.2	-	779.2
Professional & Outside Services	940.7	9,536.6	-	9,536.6
Travel In-State	57.6	21.0	-	21.0
Travel Out-Of-State	4.0	10.5	-	10.5
Aid To Organizations & Individuals	235.9	653.7	-	653.7
Other Operating Expenditures	28.5	37.3	-	37.3
Capital Equipment	-	-	-	-
Non-Capital Equipment	8.4	1.0	-	1.0
Cost Allocation & Indirect Costs	137.9	127.8	-	127.8
Transfers-Out	-	-	-	-

		FY 2023	FY 2024 Expenditure	FY 2025	FY 2025
	(A. 2. 0. Air Ouelity	Actuals	Plan	Funding Issue	Total Request
Program: EV	/A-2-0 Air Quality				
Sub Program: EV	/A-2-4 Oil & Gas				
Ex	cpenditure Categories Total:	1,719.5	11,167.1	-	11,167.1
Fund Source					
Appropriated Funds					
	on Fund (Appropriated)	180.8	247.1	-	247.1
	Appropriated Funds Total:	180.8	247.1		247.1
Non-Appropriated F					
	nd (Non-Appropriated)	1,538.7	10,920.0	_	10,920.0
	n-Appropriated Funds Total:	1,538.7	10,920.0	-	10,920.0
	Air Quality Total:	1,719.5	11,167.1		11,167.
Sub Program: EV	/A-2-5 Vehicle Emissions Co		1,107.1	· ·	
Expenditure Cat	/A-2-5 Vehicle Emissions Co		17.1		
Expenditure Cat	/A-2-5 Vehicle Emissions Co	ntrol 19.0	17.1		17.7
Expenditure Cat	/A-2-5 Vehicle Emissions Co	ntrol 19.0 1,259.2	17.1 1,344.1		17. ⁻ 1,344
Expenditure Cat TE Personal Services Employee Related E	/A-2-5 Vehicle Emissions Co regories	ntrol 19.0 1,259.2 501.1	17.1 1,344.1 556.5		17. 1,344. 556.
Expenditure Cat TE Personal Services Employee Related Ex Subtotal Personal S	/A-2-5 Vehicle Emissions Co regories	ntrol 19.0 1,259.2	17.1 1,344.1	- - - - 2,710.3	17. 1,344. 556. 1,900.
Expenditure Cat FTE Personal Services Employee Related Ex Subtotal Personal S Professional & Outsid	/A-2-5 Vehicle Emissions Co regories	ntrol 19.0 1,259.2 501.1 1,760.4	17.1 1,344.1 556.5 1,900.6	- - - - 2,710.3 -	17. 1,344. 556. 1,900. 4,697.8
Expenditure Cat FTE Personal Services Employee Related Ex Subtotal Personal S Professional & Outsic Travel In-State	/A-2-5 Vehicle Emissions Co regories	ntrol 19.0 1,259.2 501.1 1,760.4 3,180.3	17.1 1,344.1 556.5 1,900.6 1,987.5		17. 1,344. 556. 1,900. 4,697. 2.
Expenditure Cat TE Personal Services Employee Related Ex Subtotal Personal S Professional & Outsic Travel In-State	/A-2-5 Vehicle Emissions Co regories	ntrol 19.0 1,259.2 501.1 1,760.4 3,180.3 24.6	17.1 1,344.1 556.5 1,900.6 1,987.5 2.0	- - - - 2,710.3 - - 443.6	17. 1,344. 556. 1,900. 4,697.8 2.0 12.0
Expenditure Cat TE Personal Services Employee Related Ex Subtotal Personal S Professional & Outsic Travel In-State Travel Out-Of-State Aid To Organizations	/A-2-5 Vehicle Emissions Co regories	ntrol 19.0 1,259.2 501.1 1,760.4 3,180.3 24.6 3.2	17.1 1,344.1 556.5 1,900.6 1,987.5 2.0 12.0	-	17. 1,344. 556. 1,900. 4,697.8 2.0 12.0 822.0
Expenditure Cat ETE Personal Services Employee Related Ex Subtotal Personal S Professional & Outsic Travel In-State Travel Out-Of-State Aid To Organizations Other Operating Expe	/A-2-5 Vehicle Emissions Co regories	ntrol 19.0 1,259.2 501.1 1,760.4 3,180.3 24.6 3.2 1,243.9	17.1 1,344.1 556.5 1,900.6 1,987.5 2.0 12.0 378.4	-	17. 1,344. 556. 1,900. 4,697.8 2.0 12.0 822.0
Expenditure Cat FTE Personal Services Employee Related Ex Subtotal Personal S Professional & Outsic Travel In-State Travel Out-Of-State Aid To Organizations Other Operating Expe Capital Equipment	/A-2-5 Vehicle Emissions Co regories	ntrol 19.0 1,259.2 501.1 1,760.4 3,180.3 24.6 3.2 1,243.9	17.1 1,344.1 556.5 1,900.6 1,987.5 2.0 12.0 378.4	-	17. 1,344. 556. 1,900. 4,697. 2. 12. 822. 21.
Expenditure Cat ETE Personal Services Employee Related Ex Subtotal Personal S Professional & Outsic Travel In-State Travel Out-Of-State Aid To Organizations Other Operating Expension Capital Equipment Non-Capital Equipment Cost Allocation & Ind	/A-2-5 Vehicle Emissions Co regories xpenditures Services and ERE de Services & Individuals enditures	ntrol 19.0 1,259.2 501.1 1,760.4 3,180.3 24.6 3.2 1,243.9 34.7 -	17.1 1,344.1 556.5 1,900.6 1,987.5 2.0 12.0 378.4 21.8 -	-	17. 1,344. 556. 1,900. 4,697. 2. 12. 822. 21.
	/A-2-5 Vehicle Emissions Co regories xpenditures Services and ERE de Services & Individuals enditures	ntrol 19.0 1,259.2 501.1 1,760.4 3,180.3 24.6 3.2 1,243.9 34.7 - 0.7	17.1 1,344.1 556.5 1,900.6 1,987.5 2.0 12.0 378.4 21.8 - 1.0	- 443.6 - -	17.1 1,344.2 556.5 1,900.6 4,697.8 2.0 12.0 822.0 21.8 1.0 2,342.2

Agency:	Department of Enviror	nmental Quality			
		FY 2023 Actuals	FY 2024 Expenditure Plan	FY 2025 Funding Issue	FY 2025 Total Request
Program: EVA-2-0	Air Quality				
Sub Program: EVA-2-5	Vehicle Emissions Co	ntrol			
Fund Source					
Appropriated Funds					
DEQ Emissions Inspection (Appropriated)	Fund	4,290.5	3,482.0	1,310.0	4,792.0
Air Quality Fund (Appropria	ted)	34.9	20.1	3,343.6	3,363.7
Appro	priated Funds Total:	4,325.4	3,502.1	4,653.6	8,155.7
Non-Appropriated Funds					
Federal Grants Fund (Non-	Appropriated)	-	12.4	-	12.4
Voluntary Vehicle Repair & Fund (Non-Appropriated)	Retrofit Program	2,714.5	1,631.2	-	1,631.2
Non-Appro	priated Funds Total:	2,714.5	1,643.6	-	1,643.6
	Air Quality Total:	7,039.8	5,145.7	4,653.6	9,799.3
Sub Program: EVA-2-6	SLI Emissions Contro	I Contractor Pay	ments		
Expenditure Categories	6				
FTE		-	-	-	-
Personal Services		-	-	-	-
Employee Related Expenditu	res	-	-	-	-
Subtotal Personal Services	and ERE	-	-	-	-
Professional & Outside Servio	ces	22,947.9	23,426.0	-	23,426.0
Travel In-State		-	-	-	-
Travel Out-Of-State		-	-	-	-
Aid To Organizations & Indivi	duals	-	1,153.7	-	1,153.7
Other Operating Expenditures	S	-	-	-	-
Capital Equipment		-	-	-	-
Non-Capital Equipment		-	-	-	-
Cost Allocation & Indirect Cos	sts	-	1,639.8	-	1,639.8

Expenditure Categories Total:

8/30/2023 8:43:47 AM

Date Printed:

PBU Summary

22,947.9

26,219.5

-

26,219.5

Agency:	Department of Enviro	nmental Quality			
		FY 2023 Actuals	FY 2024 Expenditure Plan	FY 2025 Funding Issue	FY 2025 Total Request
Program: EVA	A-2-0 Air Quality				
Sub Program: EVA	A-2-6 SLI Emissions Contro	I Contractor Pay	ments		
Fund Source					
Appropriated Funds					
DEQ Emissions Insp (Appropriated)	ection Fund	22,947.9	26,219.5	-	26,219.5
	Appropriated Funds Total:	22,947.9	26,219.5	-	26,219.5
	Air Quality Total:	22,947.9	26,219.5	-	26,219.5

Agency:

			FY 2023 Actuals	FY 2024 Expenditure Plan	FY 2025 Funding Issue	FY 2025 Total Request
Program:	EVA-3-0	Waste Programs				
Expenditure	Categories	;				
FTE			139.6	156.1	-	156.1
Personal Service	S		8,987.0	11,753.7	(296.6)	11,457.1
Employee Relate	ed Expenditu	res	3,377.9	4,484.9	(147.2)	4,337.7
Subtotal Person	al Services	and ERE	12,364.8	16,238.6	(443.8)	15,794.8
Professional & O	utside Servic	es	20,369.7	28,042.1	163.1	28,205.2
Travel In-State			160.7	64.2	7.2	71.4
Travel Out-Of-Sta	ate		25.3	73.2	5.6	78.8
Aid To Organizat	ions & Indivi	duals	16,154.3	22,810.1	2,000.0	24,810.1
Other Operating	Expenditures	3	667.5	2,602.0	172.5	2,774.5
Capital Equipme	nt		414.3	-	-	-
Non-Capital Equi	ipment		8.2	7.7	-	7.7
Cost Allocation &	Indirect Cos	sts	5,557.2	7,807.0	(472.4)	7,334.6
Transfers-Out			1,388.7	15,310.0	1,400.0	16,710.0
	Expenditu	re Categories Total:	57,110.6	92,954.9	2,832.2	95,787.1
Fund Source)					
Appropriated Fu	unds					
General Fund (Appropriated	1)	-	15,000.0	2,505.4	17,505.4
Hazardous Wa (Appropriated)	ste Manager	nent Fund	1,137.9	1,277.1	184.6	1,461.7
Air Quality Fun	d (Appropriat	ted)	108.6	170.3	-	170.3
Recycling Fund	l (Appropriate	ed)	2,166.3	4,291.5	0.0	4,291.5
Permit Adminis	tration Fund	(Appropriated)	81.6	119.1	-	119.1
Emergency Re	sponse Fund	(Appropriated)	475.7	132.8	142.2	275.0
Solid Waste Fe	e Fund (App	ropriated)	1,370.0	2,209.8	-	2,209.8
Water Quality F	Fee Fund (Ap	propriated)	26.3	176.2	-	176.2
Indirect Cost R	ecovery Fun	d (Appropriated)	19.3	53.1	-	53.1
	Appro	oriated Funds Total:	5,385.7	23,429.9	2,832.2	26,262.1

Agency: Department of Environmental Quality

	FY 2023 Actuals	FY 2024 Expenditure Plan	FY 2025 Funding Issue	FY 2025 Total Request
Program: EVA-3-0 Waste Programs				
Non-Appropriated Funds				
Federal Grants Fund (Non-Appropriated)	6,282.3	11,978.1	-	11,978.1
Water Quality Assurance Revolving Fund (Non-Appropriated)	14,133.0	16,257.1	-	16,257.1
Underground Storage Tank Revolving Fund (Non-Appropriated)	30,583.4	39,882.8	-	39,882.8
IGA and ISA Fund (Non-Appropriated)	331.7	1,043.7	-	1,043.7
Institutional & Engineering Control Fund (Non-Appropriated)	14.9	-	-	-
Voluntary Remediation Fund (Non- Appropriated)	379.4	363.3	-	363.3
Specific Site Judgment Fund (Non- Appropriated)	0.2	-	-	-
Non-Appropriated Funds Total:	51,724.9	69,525.0	-	69,525.0
Wests Drawsons Tatal	57,110.6	92,954.9	2,832.2	95,787.1
Waste Programs Total:		32,334.3		
	18.8	23.8		23.8
Sub Program: EVA-3-1 Solid Waste Expenditure Categories	18.8	23.8		23.8
Sub Program: EVA-3-1 Solid Waste Expenditure Categories FTE Personal Services	18.8	23.8 1,893.3	(367.1)	23.8 1,526.2
Sub Program: EVA-3-1 Solid Waste Expenditure Categories FTE Personal Services Employee Related Expenditures	18.8	23.8	- (367.1) (175.7)	23.8 1,526.2 564.3
Sub Program: EVA-3-1 Solid Waste Expenditure Categories FTE Personal Services Employee Related Expenditures Subtotal Personal Services and ERE	18.8 1,198.0 463.6	23.8 1,893.3 740.0	(367.1)	23.8 1,526.2
Sub Program: EVA-3-1 Solid Waste Expenditure Categories FTE Personal Services Employee Related Expenditures Subtotal Personal Services and ERE Professional & Outside Services	18.8 1,198.0 463.6 1,661.6	23.8 1,893.3 740.0 2,633.3	(367.1) (175.7) (542.8)	23.8 1,526.2 564.3 2,090.5
Sub Program: EVA-3-1 Solid Waste Expenditure Categories FTE Personal Services Employee Related Expenditures Subtotal Personal Services and ERE Professional & Outside Services Travel In-State	18.8 1,198.0 463.6 1,661.6 76.7	23.8 1,893.3 740.0 2,633.3 125.2	(367.1) (175.7) (542.8) 107.7	23.8 1,526.2 564.3 2,090.5 232.9
Sub Program: EVA-3-1 Solid Waste Expenditure Categories FTE Personal Services Employee Related Expenditures Subtotal Personal Services and ERE Professional & Outside Services Travel In-State Travel Out-Of-State	18.8 1,198.0 463.6 1,661.6 76.7 34.0	23.8 1,893.3 740.0 2,633.3 125.2 5.3	(367.1) (175.7) (542.8) 107.7 6.8	23.8 1,526.2 564.3 2,090.5 232.9 12.1
Sub Program: EVA-3-1 Solid Waste Expenditure Categories FTE Personal Services Employee Related Expenditures Subtotal Personal Services and ERE Professional & Outside Services Travel In-State Travel Out-Of-State Aid To Organizations & Individuals	18.8 1,198.0 463.6 1,661.6 76.7 34.0	23.8 1,893.3 740.0 2,633.3 125.2 5.3 3.6	- (367.1) (175.7) (542.8) 107.7 6.8 4.8	23.8 1,526.2 564.3 2,090.5 232.9 12.1 8.4
Sub Program: EVA-3-1 Solid Waste Expenditure Categories FTE Personal Services Employee Related Expenditures Subtotal Personal Services and ERE Professional & Outside Services Travel In-State Travel Out-Of-State Aid To Organizations & Individuals Other Operating Expenditures	18.8 1,198.0 463.6 1,661.6 76.7 34.0 0.1	23.8 1,893.3 740.0 2,633.3 125.2 5.3 3.6 1,000.0	- (367.1) (175.7) (542.8) 107.7 6.8 4.8 2,000.0	23.8 1,526.2 564.3 2,090.5 232.9 12.1 8.4 3,000.0
Sub Program: EVA-3-1 Solid Waste Expenditure Categories FTE Personal Services Employee Related Expenditures Subtotal Personal Services and ERE Professional & Outside Services Travel In-State Travel Out-Of-State Aid To Organizations & Individuals Other Operating Expenditures Capital Equipment	18.8 1,198.0 463.6 1,661.6 76.7 34.0 0.1	23.8 1,893.3 740.0 2,633.3 125.2 5.3 3.6 1,000.0	- (367.1) (175.7) (542.8) 107.7 6.8 4.8 2,000.0	23.8 1,526.2 564.3 2,090.5 232.9 12.1 8.4 3,000.0
Sub Program: EVA-3-1 Solid Waste Expenditure Categories FTE	18.8 1,198.0 463.6 1,661.6 76.7 34.0 0.1 - 18.3 -	23.8 1,893.3 740.0 2,633.3 125.2 5.3 3.6 1,000.0	- (367.1) (175.7) (542.8) 107.7 6.8 4.8 2,000.0	23.8 1,526.2 564.3 2,090.5 232.9 12.1 8.4 3,000.0
Sub Program: EVA-3-1 Solid Waste Expenditure Categories FTE Personal Services Employee Related Expenditures Subtotal Personal Services and ERE Professional & Outside Services Travel In-State Travel Out-Of-State Aid To Organizations & Individuals Other Operating Expenditures Capital Equipment Non-Capital Equipment	18.8 1,198.0 463.6 1,661.6 76.7 34.0 0.1 - 18.3 - 1.5	23.8 1,893.3 740.0 2,633.3 125.2 5.3 3.6 1,000.0 2,284.7 -	(367.1) (175.7) (542.8) 107.7 6.8 4.8 2,000.0 27.4 -	23.8 1,526.2 564.3 2,090.5 232.9 12.1 8.4 3,000.0 2,312.1

Agency: Department of Enviror	nmental Quality			
	FY 2023 Actuals	FY 2024 Expenditure Plan	FY 2025 Funding Issue	FY 2025 Total Request
Program: EVA-3-0 Waste Programs				
Sub Program: EVA-3-1 Solid Waste				
Fund Source				
Appropriated Funds				
General Fund (Appropriated)	-	-	1,105.4	1,105.4
Recycling Fund (Appropriated)	2,166.3	4,291.5	0.0	4,291.5
Solid Waste Fee Fund (Appropriated)	1,370.0	2,209.8	-	2,209.8
Appropriated Funds Total:	3,536.2	6,501.3	1,105.4	7,606.7
Non-Appropriated Funds				
Federal Grants Fund (Non-Appropriated)	3.6	308.9	_	308.9
Underground Storage Tank Revolving Fund (Non-Appropriated)	-	225.0	-	225.0
Non-Appropriated Funds Total:	3.6	533.9	-	533.9
Waste Programs Total:	3,539.9	7,035.2	1,105.4	8,140.6
Sub Program: EVA-3-2 Hazardous Waste				
Expenditure Categories				
FTE	14.0	14.0	-	14.0
Personal Services	934.2	1,114.3	70.5	1,184.8
Employee Related Expenditures	372.6	447.9	28.5	476.4
Subtotal Personal Services and ERE	1,306.9	1,562.2	99.0	1,661.2
Professional & Outside Services	274.8	417.0	55.4	472.4
Travel In-State	14.5	4.6	0.4	5.0
Travel Out-Of-State	1.4	5.1	0.8	5.9
Aid To Organizations & Individuals	-	-	-	-
Other Operating Expenditures	110.1	20.9	2.9	23.8
Capital Equipment	-	-	-	-
Non-Capital Equipment	2.6	-	-	-
Cost Allocation & Indirect Costs	588.1	607.2	26.1	633.3
Transfers-Out	82.9	-	-	-
Expenditure Categories Total:	2,381.2	2,617.0	184.6	2,801.6

Agency: Department of Environmental Quality				
	FY 2023 Actuals	FY 2024 Expenditure Plan	FY 2025 Funding Issue	FY 2025 Total Request
Program: EVA-3-0 Waste Programs				
Sub Program: EVA-3-2 Hazardous Waste				
Fund Source				
Appropriated Funds				
Hazardous Waste Management Fund (Appropriated)	1,065.3	1,243.3	184.6	1,427.9
Appropriated Funds Total:	1,065.3	1,243.3	184.6	1,427.9
Non-Appropriated Funds				
Federal Grants Fund (Non-Appropriated)	1,101.5	1,276.2	-	1,276.2
Underground Storage Tank Revolving Fund (Non-Appropriated)	214.5	97.5	-	97.5
Non-Appropriated Funds Total:	1,315.9	1,373.7	-	1,373.7
Waste Programs Total:	2,381.2	2,617.0	184.6	2,801.6
		_,• •		
Sub Program: EVA-3-3 Emergency Response Expenditure Categories		6.7		
Sub Program: EVA-3-3 Emergency Response Expenditure Categories				6.7
Sub Program: EVA-3-3 Emergency Response Expenditure Categories TE Personal Services	5.6	6.7		6.7 529.6
Sub Program: EVA-3-3 Emergency Response Expenditure Categories TE Personal Services Employee Related Expenditures	5.6 390.0	6.7 529.6	-	6.7 529.6 180.1
Sub Program: EVA-3-3 Emergency Response Expenditure Categories FTE Personal Services Employee Related Expenditures Subtotal Personal Services and ERE	5.6 390.0 126.2	6.7 529.6 180.1	- - - - - - -	6.7 529.6 180.1 709.7 219.0
Sub Program: EVA-3-3 Emergency Response Expenditure Categories FTE Personal Services Employee Related Expenditures Subtotal Personal Services and ERE Professional & Outside Services	5.6 390.0 126.2 516.2	6.7 529.6 180.1 709.7	- - - - - - - - - -	6.7 529.6 180.1 709.7
Sub Program: EVA-3-3 Emergency Response Expenditure Categories FTE Personal Services Employee Related Expenditures Subtotal Personal Services and ERE Professional & Outside Services Travel In-State	5.6 390.0 126.2 516.2 70.8	6.7 529.6 180.1 709.7 219.0	- - - - - - - - - - - -	6.7 529.6 180.1 709.7 219.0
Sub Program: EVA-3-3 Emergency Response Expenditure Categories FTE Personal Services Employee Related Expenditures Subtotal Personal Services and ERE Professional & Outside Services Travel In-State Travel Out-Of-State	5.6 390.0 126.2 516.2 70.8 36.9	6.7 529.6 180.1 709.7 219.0 3.5	- - - - - - - - - - - - - - -	6.7 529.6 180.1 709.7 219.0 3.5
Sub Program: EVA-3-3 Emergency Response Expenditure Categories ETE Personal Services Employee Related Expenditures Subtotal Personal Services and ERE Professional & Outside Services Travel In-State Aid To Organizations & Individuals	5.6 390.0 126.2 516.2 70.8 36.9 6.5	6.7 529.6 180.1 709.7 219.0 3.5 23.7	- - - - - - - - - - - - - - - - - - -	6.7 529.6 180.1 709.7 219.0 3.5 23.7 210.1
Sub Program: EVA-3-3 Emergency Response Expenditure Categories FTE Personal Services Employee Related Expenditures Subtotal Personal Services and ERE Professional & Outside Services Travel In-State Travel Out-Of-State Aid To Organizations & Individuals Other Operating Expenditures	5.6 390.0 126.2 516.2 70.8 36.9 6.5 156.3	6.7 529.6 180.1 709.7 219.0 3.5 23.7 210.1		6.7 529.6 180.1 709.7 219.0 3.5 23.7 210.1
Sub Program: EVA-3-3 Emergency Response Expenditure Categories TE Personal Services Employee Related Expenditures Subtotal Personal Services and ERE Professional & Outside Services Travel In-State Travel Out-Of-State Aid To Organizations & Individuals Other Operating Expenditures Capital Equipment	5.6 390.0 126.2 516.2 70.8 36.9 6.5 156.3	6.7 529.6 180.1 709.7 219.0 3.5 23.7 210.1		6.7 529.6 180.1 709.7 219.0 3.5 23.7 210.1 362.7
Sub Program: EVA-3-3 Emergency Response Expenditure Categories ETE Personal Services Employee Related Expenditures Subtotal Personal Services and ERE Professional & Outside Services Travel In-State Travel Out-Of-State Aid To Organizations & Individuals Other Operating Expenditures Capital Equipment	5.6 390.0 126.2 516.2 70.8 36.9 6.5 156.3 467.4 -	6.7 529.6 180.1 709.7 219.0 3.5 23.7 210.1 220.5		6.7 529.6 180.1 709.7 219.0 3.5 23.7 210.1 362.7 - 4.0
Sub Program: EVA-3-3 Emergency Response	5.6 390.0 126.2 516.2 70.8 36.9 6.5 156.3 467.4 - 1.4	6.7 529.6 180.1 709.7 219.0 3.5 23.7 210.1 220.5 - 4.0		6.7 529.6 180.1 709.7 219.0 3.5 23.7

Agency: Department of Enviror	nmental Quality			
	FY 2023 Actuals	FY 2024 Expenditure Plan	FY 2025 Funding Issue	FY 202 Total Reques
Program: EVA-3-0 Waste Programs				
Sub Program: EVA-3-3 Emergency Response				
Fund Source				
Appropriated Funds				
Hazardous Waste Management Fund (Appropriated)	72.6	33.8	-	33.
Air Quality Fund (Appropriated)	108.6	170.3	-	170.
Permit Administration Fund (Appropriated)	81.6	119.1	-	119.
Emergency Response Fund (Appropriated)	475.7	132.8	142.2	275
Water Quality Fee Fund (Appropriated)	26.3	176.2	-	176
Indirect Cost Recovery Fund (Appropriated)	19.3	53.1	-	53
Appropriated Funds Total:	784.2	685.3	142.2	827
Non-Appropriated Funds				
Federal Grants Fund (Non-Appropriated)	437.7	534.6	-	534
Water Quality Assurance Revolving Fund (Non-Appropriated)	347.4	233.1	-	233.
Underground Storage Tank Revolving Fund (Non-Appropriated)	77.4	363.8	-	363.
Non-Appropriated Funds Total:	862.4	1,131.5	-	1,131.
Waste Programs Total:	1,646.6	1,816.8	142.2	1,959.
Sub Program: EVA-3-4 UST and Leaking UST				
Expenditure Categories				
FTE	58.0	60.1	-	60.
Personal Services	3,661.9	4,444.6	-	4,444.
Employee Related Expenditures	1,421.0	1,735.1	-	1,735
Subtotal Personal Services and ERE	5,083.0	6,179.7	-	6,179
Professional & Outside Services	8,042.2	10,116.1	-	10,116
Travel In-State	62.2	20.6	-	20
Travel Out-Of-State	2.5	1.7	-	1
Aid To Organizations & Individuals	15,997.9	21,600.0	-	21,600
Other Operating Expenditures	36.3	44.7	-	44
Capital Equipment	-	-	-	

Non-Capital Equipment

1.8

_

2.2

2.2

Department of Environmental Quality

		FY 2023 Actuals	FY 2024 Expenditure Plan	FY 2025 Funding Issue	FY 2025 Total Request
Program:	EVA-3-0 Waste Programs				
Sub Program	: EVA-3-4 UST and Leaking UST				
Cost Allocation	& Indirect Costs	2,287.3	2,994.6	-	2,994.6
Transfers-Out		-	2.0	-	2.0
	Expenditure Categories Total:	31,513.3	40,961.6	-	40,961.6
Fund Sourc	e				
Non-Appropria	ited Funds				
Federal Grant	s Fund (Non-Appropriated)	1,221.7	1,765.1	-	1,765.1
Underground 3 (Non-Appropri	Storage Tank Revolving Fund iated)	30,291.6	39,196.5	-	39,196.5
	Non-Appropriated Funds Total:	31,513.3	40,961.6	-	40,961.6
	Waste Programs Total:	31,513.3	40,961.6	-	40,961.6
Sub Program					
Sub Program Expenditure FTE	: EVA-3-5 WQARF	32.0	29.7		29.7
Expenditure FTE	: EVA-3-5 WQARF		29.7 2,036.1		29.7 2,036.1
Expenditure FTE Personal Servic	: EVA-3-5 WQARF	32.0			2,036.1
Expenditure FTE Personal Servic Employee Relat	EVA-3-5 WQARF	32.0	2,036.1	- - - -	2,036.1 675.0
Expenditure FTE Personal Servic Employee Relat Subtotal Perso	e Categories	32.0 1,965.4 693.5	2,036.1 675.0	- - - - - - -	2,036.1 675.0 2,711.1
Expenditure FTE Personal Servic Employee Relat Subtotal Perso Professional & C	e Categories	32.0 1,965.4 693.5 2,658.9	2,036.1 675.0 2,711.1	- - - - - - - - -	2,036.1 675.0 2,711.1 2,275.5
Expenditure FTE Personal Servic Employee Relat Subtotal Perso Professional & O Travel In-State	e Categories	32.0 1,965.4 693.5 2,658.9 1,180.0	2,036.1 675.0 2,711.1 2,275.5	- - - - - - - - - - - -	
Expenditure FTE Personal Servic Employee Relat Subtotal Perso Professional & C Travel In-State Travel Out-Of-S	e Categories	32.0 1,965.4 693.5 2,658.9 1,180.0 8.2	2,036.1 675.0 2,711.1 2,275.5 9.8	- - - - - - - - - - - -	2,036.1 675.0 2,711.1 2,275.5 9.8
Expenditure FTE Personal Servic Employee Relat Subtotal Perso Professional & O Travel In-State Travel Out-Of-S Aid To Organiza	e Categories	32.0 1,965.4 693.5 2,658.9 1,180.0 8.2	2,036.1 675.0 2,711.1 2,275.5 9.8	- - - - - - - - - - - - - -	2,036.1 675.0 2,711.1 2,275.5 9.8
Expenditure FTE Personal Servic Employee Relat Subtotal Perso Professional & (Travel In-State Travel Out-Of-S Aid To Organiza Other Operating	e: EVA-3-5 WQARF	32.0 1,965.4 693.5 2,658.9 1,180.0 8.2 2.8 -	2,036.1 675.0 2,711.1 2,275.5 9.8 4.7		2,036.1 675.0 2,711.1 2,275.5 9.8 4.7
Expenditure FTE Personal Servic Employee Relat Subtotal Perso Professional & C Travel In-State Travel Out-Of-S Aid To Organiza Other Operating Capital Equipme	e EVA-3-5 WQARF	32.0 1,965.4 693.5 2,658.9 1,180.0 8.2 2.8 -	2,036.1 675.0 2,711.1 2,275.5 9.8 4.7		2,036.1 675.0 2,711.1 2,275.5 9.8 4.7 - 25.0
Expenditure FTE Personal Servic Employee Relat Subtotal Perso Professional & O Travel In-State Travel Out-Of-S Aid To Organiza Other Operating Capital Equipme Non-Capital Equ	e EVA-3-5 WQARF	32.0 1,965.4 693.5 2,658.9 1,180.0 8.2 2.8 - 34.4 -	2,036.1 675.0 2,711.1 2,275.5 9.8 4.7 - 25.0 -		2,036.1 675.0 2,711.1 2,275.5 9.8 4.7 - 25.0 - 1.5
Expenditure FTE Personal Servic Employee Relat Subtotal Perso Professional & O Travel In-State Travel Out-Of-S Aid To Organiza Other Operating Capital Equipme Non-Capital Equ	EXA-3-5 WQARF	32.0 1,965.4 693.5 2,658.9 1,180.0 8.2 2.8 - 34.4 - 0.9	2,036.1 675.0 2,711.1 2,275.5 9.8 4.7 - 25.0 - 1.5	- - - - - - - - - - - - - - - - - - -	2,036.1 675.0 2,711.1 2,275.5 9.8 4.7

Agency:

Agency: Department of Enviror	nmental Quality			
	FY 2023 Actuals	FY 2024 Expenditure Plan	FY 2025 Funding Issue	FY 2025 Total Request
Program: EVA-3-0 Waste Programs				
Sub Program: EVA-3-5 WQARF				
Fund Source				
Appropriated Funds				
General Fund (Appropriated)	-	15,000.0	1,400.0	16,400.0
Appropriated Funds Total:		15,000.0	1,400.0	16,400.0
Non-Appropriated Funds				
Water Quality Assurance Revolving Fund (Non-Appropriated)	4,889.7	5,286.3	-	5,286.3
IGA and ISA Fund (Non-Appropriated)	331.7	1,043.7	-	1,043.7
Specific Site Judgment Fund (Non- Appropriated)	0.2	-	-	-
Non-Appropriated Funds Total:	5,221.6	6,330.0	-	6,330.0
Waste Programs Total:	5,221.6	21,330.0	1,400.0	22,730.0
Sub Program: EVA-3-6 Voluntary Remediation	ı			
Expenditure Categories				
FTE	3.7	6.1	-	6.1
Personal Services	336.2	506.5	-	506.5
Employee Related Expenditures	131.7	198.1	-	198.1
Subtotal Personal Services and ERE	468.0	704.6	-	704.6
Professional & Outside Services	130.0	115.0	-	115.0
Travel In-State	0.3	0.5	-	0.5
Travel Out-Of-State	-	-	-	
Aid To Organizations & Individuals	-	-	-	-
Other Operating Expenditures	-	-	-	-
Capital Equipment	-	-	-	-
Non-Capital Equipment	-	-	-	-
Cost Allocation & Indirect Costs	210.6	276.8	-	276.8
Transfers-Out	-	-	-	-
Expenditure Categories Total:	808.8	1,096.9		1,096.9

Agency: Department of Environmental Quality				
	FY 2023 Actuals	FY 2024 Expenditure Plan	FY 2025 Funding Issue	FY 2028 Total Reques
Program: EVA-3-0 Waste Programs				
Sub Program: EVA-3-6 Voluntary Remediatior	1			
Fund Source				
Non-Appropriated Funds				
Federal Grants Fund (Non-Appropriated)	414.6	733.6	-	733.6
Institutional & Engineering Control Fund (Non-Appropriated)	14.9	-	-	
Voluntary Remediation Fund (Non- Appropriated)	379.4	363.3	-	363.3
Non-Appropriated Funds Total:	808.8	1,096.9	-	1,096.9
Waste Programs Total:	808.8	1,096.9	-	1,096.9
Sub Program: EVA-3-7 Brownfields				
Expenditure Categories				
FTE	1.0	1.0		1.0
			-	1.
Personal Services	81.4	106.1	-	
			- -	106.
Employee Related Expenditures	81.4	106.1	- - -	106. 36.
Employee Related Expenditures	81.4 39.9	106.1 36.5	- - - - -	106. 36. 142 .
Employee Related Expenditures Subtotal Personal Services and ERE Professional & Outside Services	81.4 39.9 121.3	106.1 36.5 142.6	- - - - - -	106. 36. 142. 1,076.
Employee Related Expenditures Subtotal Personal Services and ERE Professional & Outside Services Travel In-State	81.4 39.9 121.3 923.2	106.1 36.5 142.6 1,076.0	- - - - - - - -	106. 36. 142. 1,076. 2.
Employee Related Expenditures Subtotal Personal Services and ERE Professional & Outside Services Travel In-State Travel Out-Of-State	81.4 39.9 121.3 923.2 2.8	106.1 36.5 142.6 1,076.0 2.0	- - - - - - - - - -	106. 36. 142. 1,076. 2.
Employee Related Expenditures Subtotal Personal Services and ERE Professional & Outside Services Travel In-State Travel Out-Of-State Aid To Organizations & Individuals	81.4 39.9 121.3 923.2 2.8	106.1 36.5 142.6 1,076.0 2.0	- - - - - - - - - - -	106. 36.5 142. 1,076.0 2.0 2.5
Employee Related Expenditures Subtotal Personal Services and ERE Professional & Outside Services Travel In-State Travel Out-Of-State Aid To Organizations & Individuals Other Operating Expenditures	81.4 39.9 121.3 923.2 2.8 2.7 -	106.1 36.5 142.6 1,076.0 2.0 2.5	- - - - - - - - - - - - -	106. 36.5 142. 1,076.0 2.0 2.5
Employee Related Expenditures Subtotal Personal Services and ERE Professional & Outside Services Travel In-State Travel Out-Of-State Aid To Organizations & Individuals Other Operating Expenditures Capital Equipment	81.4 39.9 121.3 923.2 2.8 2.7 -	106.1 36.5 142.6 1,076.0 2.0 2.5	- - - - - - - - - - - - - - - - - - -	106. 36.5 142. 1,076.0 2.0 2.5
Employee Related Expenditures Subtotal Personal Services and ERE Professional & Outside Services Travel In-State Travel Out-Of-State Aid To Organizations & Individuals Other Operating Expenditures Capital Equipment Non-Capital Equipment	81.4 39.9 121.3 923.2 2.8 2.7 -	106.1 36.5 142.6 1,076.0 2.0 2.5	- - - - - - - - - - - - - - - - - - -	106. 36. 142. 1,076. 2. 2.
Personal Services Employee Related Expenditures Subtotal Personal Services and ERE Professional & Outside Services Travel In-State Travel Out-Of-State Aid To Organizations & Individuals Other Operating Expenditures Capital Equipment Non-Capital Equipment Cost Allocation & Indirect Costs Transfers-Out	81.4 39.9 121.3 923.2 2.8 2.7 - 0.7 - -	106.1 36.5 142.6 1,076.0 2.0 2.5 - 2.6 - 2.6	- - - - - - - - - - - - - - - - - - -	106. 36. 142. 1,076. 2. 2. 2.
Employee Related Expenditures Subtotal Personal Services and ERE Professional & Outside Services Travel In-State Travel Out-Of-State Aid To Organizations & Individuals Other Operating Expenditures Capital Equipment Non-Capital Equipment Cost Allocation & Indirect Costs	81.4 39.9 121.3 923.2 2.8 2.7 - 0.7 - -	106.1 36.5 142.6 1,076.0 2.0 2.5 - 2.6 - 2.6	- - - - - - - - - - - - - - - - - - -	106. 36. 142. 1,076. 2. 2. 2. 127.
Employee Related Expenditures Subtotal Personal Services and ERE Professional & Outside Services Travel In-State Travel Out-Of-State Aid To Organizations & Individuals Other Operating Expenditures Capital Equipment Non-Capital Equipment Cost Allocation & Indirect Costs Transfers-Out	81.4 39.9 121.3 923.2 2.8 2.7 - 0.7 - 54.6 -	106.1 36.5 142.6 1,076.0 2.0 2.5 - 2.6 - 127.9 -	- - - - - - - - - - - - - - - - - - -	106. 36.9 142. 1,076.0 2.0 2.0 2.0 127.9
Employee Related Expenditures Subtotal Personal Services and ERE Professional & Outside Services Travel In-State Travel Out-Of-State Aid To Organizations & Individuals Other Operating Expenditures Capital Equipment Non-Capital Equipment Cost Allocation & Indirect Costs Transfers-Out Expenditure Categories Total: Fund Source	81.4 39.9 121.3 923.2 2.8 2.7 - 0.7 - 54.6 -	106.1 36.5 142.6 1,076.0 2.0 2.5 - 2.6 - 127.9 -	- - - - - - - - - - - - - - - -	106. 36.9 142. 1,076.0 2.0 2.0 2.0 127.9
Employee Related Expenditures Subtotal Personal Services and ERE Professional & Outside Services Travel In-State Travel Out-Of-State Aid To Organizations & Individuals Other Operating Expenditures Capital Equipment Non-Capital Equipment Cost Allocation & Indirect Costs Transfers-Out Expenditure Categories Total: Fund Source	81.4 39.9 121.3 923.2 2.8 2.7 - 0.7 - 54.6 -	106.1 36.5 142.6 1,076.0 2.0 2.5 - 2.6 - 127.9 -	- - - - - - - - - - - - - -	106. 36.9 142.0 1,076.0 2.0 2.0 127.9 1,353.0
Employee Related Expenditures Subtotal Personal Services and ERE Professional & Outside Services Travel In-State Travel Out-Of-State Aid To Organizations & Individuals Other Operating Expenditures Capital Equipment Non-Capital Equipment Cost Allocation & Indirect Costs Transfers-Out Expenditure Categories Total: Fund Source Non-Appropriated Funds	81.4 39.9 121.3 923.2 2.8 2.7 - 0.7 - 54.6 - 1,105.4	106.1 36.5 142.6 1,076.0 2.0 2.5 - 2.6 - 127.9 - 127.9 -	- - - - - - - - - - - - - - - - -	106. 36. 142. 1,076. 2. 2. 2. 127. 1,353. 1,353. 1,353.

Program: EVA-3-0 Waste Programs	FY 2023 Actuals	FY 2024 Expenditure	FY 2025	
		Plan	FT 2025 Funding Issue	FY 2025 Total Request
Sub Program: EVA-3-7 Brownfields				
Sub Program: EVA-3-8 Federal Projects				
Expanditure Catagorian				
Expenditure Categories FTE	6.5	14.7		14.7
	0.5	14.7	-	14.7
Personal Services	419.8	1,123.2	-	1,123.2
Employee Related Expenditures	129.3	472.2	-	472.2
Subtotal Personal Services and ERE	549.1	1,595.4	-	1,595.4
Professional & Outside Services	1,335.3	3,922.6	-	3,922.6
Travel In-State	1.8	17.9	-	17.9
Travel Out-Of-State	9.4	31.9	-	31.9
Aid To Organizations & Individuals	-	-	-	-
Other Operating Expenditures	0.2	3.6	-	3.6
Capital Equipment	-	-	-	-
Non-Capital Equipment	-	-	-	-
Cost Allocation & Indirect Costs	247.1	712.4	-	712.4
Transfers-Out	-	-	-	-
Expenditure Categories Total:	2,142.9	6,283.8	-	6,283.8
Fund Source				
Non-Appropriated Funds				
Federal Grants Fund (Non-Appropriated)	1,997.9	6,006.1	-	6,006.1
Water Quality Assurance Revolving Fund (Non-Appropriated)	145.0	277.7	-	277.7
Non-Appropriated Funds Total:	2,142.9	6,283.8	-	6,283.8
Waste Programs Total:	2,142.9	6,283.8	-	6,283.8
Sub Program: EVA-3-9 SLI WQARF Priority	Site Remediation			
Expenditure Categories				

Personal Services

Employee Related Expenditures

_

-

_

_

_

Agency: Department of Environ	nmental Quality			
	FY 2023 Actuals	FY 2024 Expenditure Plan	FY 2025 Funding Issue	FY 2025 Total Request
Program: EVA-3-0 Waste Programs				
Sub Program: EVA-3-9 SLI WQARF Priority S	ite Remediation			
Subtotal Personal Services and ERE	-		-	-
Professional & Outside Services	8,336.7	9,775.7	-	9,775.7
Travel In-State	-	-	-	-
Travel Out-Of-State	-	-	-	-
Aid To Organizations & Individuals	-	-	-	-
Other Operating Expenditures	-	-	-	-
Capital Equipment	414.3	-	-	-
Non-Capital Equipment	-	-	-	-
Cost Allocation & Indirect Costs	-	684.3	-	684.3
Transfers-Out	-	-	-	-
Expenditure Categories Total:	8,750.9	10,460.0	-	10,460.0
Fund Source				
Non-Appropriated Funds				
Water Quality Assurance Revolving Fund (Non-Appropriated)	8,750.9	10,460.0	-	10,460.0
Non-Appropriated Funds Total:	8,750.9	10,460.0	-	10,460.0
Waste Programs Total:	8,750.9	10,460.0	-	10,460.0

Agency:

	FY 2023 Actuals	FY 2024 Expenditure Plan	FY 2025 Funding Issue	FY 2025 Total Request
Program: EVA-4-0 Water Quality				
Expenditure Categories				
FTE	147.5	136.8	-	136.8
Personal Services	9,656.3	11,036.9	(724.9)	10,312.0
Employee Related Expenditures	3,516.2	4,010.8	(268.3)	3,742.5
Subtotal Personal Services and ERE	13,172.5	15,047.7	(993.2)	14,054.5
Professional & Outside Services	7,742.6	13,430.8	(5,145.1)	8,285.7
Travel In-State	229.8	112.6	(8.1)	104.5
Travel Out-Of-State	52.4	94.4	(25.0)	69.4
Aid To Organizations & Individuals	297.5	826.1	-	826.1
Other Operating Expenditures	395.2	7,093.2	(3.5)	7,089.7
Capital Equipment	85.0	100.0	-	100.0
Non-Capital Equipment	13.6	19.3	-	19.3
Cost Allocation & Indirect Costs	5,927.6	6,507.6	(727.6)	5,780.0
Transfers-Out	6,400.0	9,620.0	-	9,620.0
Expenditure Categories Total:	34,316.3	52,851.7	(6,902.5)	45,949.2
Fund Source				
Appropriated Funds				
General Fund (Appropriated)	7,498.4	16,000.0	(6,500.0)	9,500.0
Water Quality Fee Fund (Appropriated)	10,594.6	24,070.8	(0.0)	24,070.8
Safe Drinking Water Program Fund (Appropriated)	1,305.7	1,991.8	(402.5)	1,589.3
Appropriated Funds Total:	19,398.7	42,062.6	(6,902.5)	35,160.1
Non-Appropriated Funds				
Federal Grants Fund (Non-Appropriated)	6,171.9	7,459.3	-	7,459.3
Water Quality Assurance Revolving Fund (Non-Appropriated)	1,435.3	1,930.2	-	1,930.2
Underground Storage Tank Revolving Fund (Non-Appropriated)	2,551.5	462.2	-	462.2
Monitoring Assistance Fund (Non- Appropriated)	458.1	837.4	-	837.4
IGA and ISA Fund (Non-Appropriated)	4,300.8	100.0	-	100.0
Non-Appropriated Funds Total:	14,917.6	10,789.1	-	10,789.1
Water Quality Total:	34,316.3	52,851.7	(6,902.5)	45,949.2
Date Printed: 8/30/2023 8:43:47 AM	PBU Summary		dollars are presented in	

Agency: Department of Environmental Quality				
	FY 2023 Actuals	FY 2024 Expenditure Plan	FY 2025 Funding Issue	FY 2025 Total Request
Program: EVA-4-0 Water Quality				
Sub Program: EVA-4-1 Groundwater Protectic	on			
Expenditure Categories				
FTE	38.0	38.6	-	38.6
Personal Services	2,472.5	3,163.0	-	3,163.0
Employee Related Expenditures	901.3	1,162.4	-	1,162.4
Subtotal Personal Services and ERE	3,373.9	4,325.4	-	4,325.4
Professional & Outside Services	1,743.6	2,283.4	-	2,283.4
Travel In-State	46.5	72.0	-	72.0
Travel Out-Of-State	5.9	20.0	-	20.0
Aid To Organizations & Individuals	18.2	-	-	-
Other Operating Expenditures	53.9	6,890.4	-	6,890.4
Capital Equipment	-	-	-	-
Non-Capital Equipment	5.5	-	-	-
Cost Allocation & Indirect Costs	1,518.2	1,760.2	-	1,760.2
Transfers-Out	-	-	-	-
Expenditure Categories Total:	6,765.8	15,351.4	-	15,351.4
Fund Source				
Appropriated Funds				
Water Quality Fee Fund (Appropriated)	4,976.5	15,014.5	-	15,014.5
Appropriated Funds Total:	4,976.5	15,014.5	-	15,014.5
Non-Appropriated Funds				
Underground Storage Tank Revolving Fund (Non-Appropriated)	1,789.2	336.9	-	336.9
Non-Appropriated Funds Total:	1,789.2	336.9	-	336.9
Water Quality Total:	6,765.8	15,351.4	-	15,351.4
Sub Program: EVA-4-2 Surface Water Protect	ion			
Expenditure Categories				
FTE	25.3	25.2	-	25.2
Personal Services	1,600.0	1,991.6	-	1,991.6

Department of Environmental Quality

	FY 2023 Actuals	FY 2024 Expenditure Plan	FY 2025 Funding Issue	FY 2025 Total Request
Program: EVA-4-0 Water Quality				
Sub Program: EVA-4-2 Surface Water Protecti	on			
Employee Related Expenditures	608.1	744.3	-	744.3
Subtotal Personal Services and ERE	2,208.1	2,735.9	-	2,735.9
Professional & Outside Services	686.7	1,175.5	-	1,175.5
Travel In-State	36.5	20.0	-	20.0
Travel Out-Of-State	13.2	15.0	-	15.0
Aid To Organizations & Individuals	51.2	240.2	-	240.2
Other Operating Expenditures	34.1	53.2	-	53.2
Capital Equipment	-	100.0	-	100.0
Non-Capital Equipment	-	-	-	-
Cost Allocation & Indirect Costs	993.6	1,094.5	-	1,094.5
Transfers-Out	-	-	-	-
Expenditure Categories Total:	4,023.4	5,434.3	-	5,434.3
Fund Source				
Appropriated Funds				
Water Quality Fee Fund (Appropriated)	1,669.8	2,636.9	-	2,636.9
Appropriated Funds Total:	1,669.8	2,636.9	-	2,636.9
Non-Appropriated Funds				
Federal Grants Fund (Non-Appropriated)	2,163.7	2,797.4	-	2,797.4
Underground Storage Tank Revolving Fund (Non-Appropriated)	189.9	-	-	-
Non-Appropriated Funds Total:	2,353.6	2,797.4	-	2,797.4
Water Quality Total:	4,023.4	5,434.3	-	5,434.3
Sub Program: EVA-4-3 Surface Water Quality	Improvement Pl	anning		
Expenditure Categories				
FTE	34.8	37.9	-	37.9
Personal Services	2,333.4	2,976.6	-	2,976.6
Employee Related Expenditures	828.8	1,064.1	-	1,064.1
Subtotal Personal Services and ERE	3,162.2	4,040.7	-	4,040.7
Professional & Outside Services	2,736.5	3,016.3	-	3,016.3
Travel In-State	89.2	10.5	-	10.5

Date Printed: 8/30/2023 8:43:47 AM

Agency:

-	
Agency	/*
Agene	Y •

	FY 2023 Actuals	FY 2024 Expenditure Plan	FY 2025 Funding Issue	FY 2025 Total Request
Program: EVA-4-0 Water Quality				
Sub Program: EVA-4-3 Surface Water Quality	Improvement Pl	anning		
Travel Out-Of-State	20.6	21.0	-	21.0
Aid To Organizations & Individuals	144.9	585.9	-	585.9
Other Operating Expenditures	130.5	113.5	-	113.5
Capital Equipment	85.0	-	-	-
Non-Capital Equipment	8.1	19.3	-	19.3
Cost Allocation & Indirect Costs	1,423.0	1,706.2	-	1,706.2
Transfers-Out	-	120.0	-	120.0
Expenditure Categories Total:	7,799.9	9,633.4	-	9,633.4
Fund Source				
Appropriated Funds				
Water Quality Fee Fund (Appropriated)	2,156.9	3,140.4	-	3,140.4
Appropriated Funds Total:	2,156.9	3,140.4	-	3,140.4
Non-Appropriated Funds				
Federal Grants Fund (Non-Appropriated)	3,688.3	4,337.5	-	4,337.5
Water Quality Assurance Revolving Fund (Non-Appropriated)	1,435.3	1,930.2	-	1,930.2
Underground Storage Tank Revolving Fund (Non-Appropriated)	495.2	125.3	-	125.3
IGA and ISA Fund (Non-Appropriated)	24.2	100.0	-	100.0
Non-Appropriated Funds Total:	5,643.0	6,493.0	-	6,493.0
Water Quality Total:	7,799.9	9,633.4	-	9,633.4
Sub Program: EVA-4-4 Safe Drinking Water				
Expenditure Categories				
FTE	35.7	14.6	-	14.6
Personal Services	2,310.1	1,158.8	671.9	1,830.7
Employee Related Expenditures	825.5	386.4	242.4	628.8
Subtotal Personal Services and ERE	3,135.6	1,545.2	914.3	2,459.5
Professional & Outside Services	1,986.4	1,536.8	273.7	1,810.5
Travel In-State	28.7	-	2.0	2.0
Travel Out-Of-State	-	-	13.4	13.4

Agency: D

			FY 2023 Actuals	FY 2024 Expenditure Plan	FY 2025 Funding Issue	FY 2025 Total Request
Program:	EVA-4-0	Water Quality				
Sub Program:	EVA-4-4	Safe Drinking Water				
Aid To Organizati	ions & Indivi	iduals	-	-	-	-
Other Operating I	Expenditure	s	17.1	4.0	28.5	32.5
Capital Equipmer	nt		-	-	-	-
Non-Capital Equi	pment		-	-	-	-
Cost Allocation &	Indirect Cos	sts	1,411.0	679.3	357.4	1,036.7
Transfers-Out			-	-	-	-
	Expenditu	ure Categories Total:	6,578.8	3,765.3	1,589.3	5,354.6
Fund Source						
Appropriated Fu	inds					
Water Quality F	ee Fund (A	ppropriated)	1,458.2	2,603.5	-	2,603.5
Safe Drinking W (Appropriated)	Vater Progra	am Fund	-	-	1,589.3	1,589.3
	Appro	priated Funds Total:	1,458.2	2,603.5	1,589.3	4,192.8
Non-Appropriate	ed Funds					
Federal Grants	Fund (Non-	Appropriated)	319.8	324.4	-	324.4
Underground Si (Non-Appropria		Revolving Fund	66.1	-	-	-
Monitoring Assi Appropriated)	stance Fund	d (Non-	458.1	837.4	-	837.4
IGA and ISA Fu	ind (Non-Ap	propriated)	4,276.7	-	-	
	Non-Appro	priated Funds Total:	5,120.7	1,161.8	-	1,161.8
		Water Quality Total:	6,578.8	3,765.3	1,589.3	5,354.6
Sub Program:	EVA-4-5	Water Re-Use				
Expenditure	Categories	s				
FTE			2.2	4.0	-	4.0
Personal Services	s		170.9	350.1	-	350.1
Employee Relate	d Expenditu	res	65.1	142.9	-	142.9
Subtotal Person	al Services	and ERE	236.1	493.0	-	493.0
Professional & Ou	utside Servi	ces	-	-	-	-
Travel In-State			0.8	-	-	-

Agency:

	FY 2023 Actuals	FY 2024 Expenditure Plan	FY 2025 Funding Issue	FY 2025 Total Request
Program: EVA-4-0 Water Quality				
Sub Program: EVA-4-5 Water Re-Use				
Travel Out-Of-State	1.2	-	-	-
Aid To Organizations & Individuals	-	-	-	-
Other Operating Expenditures	-	0.1	-	0.1
Capital Equipment	-	-	-	-
Non-Capital Equipment	-	-	-	-
Cost Allocation & Indirect Costs	106.2	182.4	-	182.4
Transfers-Out	-	-	-	-
Expenditure Categories Total:	344.3	675.5	-	675.5
Fund Source				
Appropriated Funds				
General Fund (Appropriated)	-	-	-	-
Water Quality Fee Fund (Appropriated)	333.2	675.5	-	675.5
Appropriated Funds Total:	333.2	675.5	-	675.5
Non-Appropriated Funds				
Underground Storage Tank Revolving Fund (Non-Appropriated)	11.1	-	-	-
Non-Appropriated Funds Total:	11.1	-	-	-
Water Quality Total:	344.3	675.5	-	675.5
Sub Program: EVA-4-6 SLI Safe Drinking Wa	ater			
Expenditure Categories				
FTE	7.5	11.5	-	11.5
Personal Services	514.3	993.7	(993.7)	-
Employee Related Expenditures	190.8	356.3	(356.3)	0.0
	705.0	1,350.0	(1,350.0)	0.0
Professional & Outside Services	94.6	90.9	(90.9)	-
Travel In-State	28.2	4.1	(4.1)	-
Travel Out-Of-State	4.6	13.4	(13.4)	-
Aid To Organizations & Individuals	-	-	-	-
Other Operating Expenditures	155.9	27.6	(27.6)	0.0
Capital Equipment	-	-	-	-
Date Printed: 8/30/2023 8:43:47 AM	PBU Summary	All	dollars are presented in	thousands (not FTE)

Department of Environmental Quality

			FY 2023 Actuals	FY 2024 Expenditure Plan	FY 2025 Funding Issue	FY 2025 Total Request
Program:	EVA-4-0	Water Quality				
Sub Program:	EVA-4-6	SLI Safe Drinking Water				
Non-Capital Equip	oment		-	-	-	
Cost Allocation &	Indirect Cos	sts	317.3	505.8	(505.8)	
Transfers-Out			-	-	-	
	Expenditu	re Categories Total:	1,305.7	1,991.8	(1,991.8)	0.0
Fund Source Appropriated Fu	nds					
Safe Drinking W (Appropriated)	ater Progra	m Fund	1,305.7	1,991.8	(1,991.8)	0.0
	Appro	priated Funds Total:	1,305.7	1,991.8	(1,991.8)	0.0
		Water Quality Total:	1,305.7	1,991.8	(1,991.8)	0.0

Expenditure Categories				
FTE	4.0	5.0	-	5.0
Personal Services	255.0	403.1	(403.1)	_
Employee Related Expenditures	96.7	154.4	(154.4)	-
Subtotal Personal Services and ERE	351.7	557.5	(557.5)	-
Professional & Outside Services	494.7	655.0	(655.0)	-
Travel In-State	-	6.0	(6.0)	-
Travel Out-Of-State	6.9	25.0	(25.0)	-
Aid To Organizations & Individuals	83.2	-	-	-
Other Operating Expenditures	3.6	4.4	(4.4)	-
Capital Equipment	-	-	-	-
Non-Capital Equipment	-	-	-	-
Cost Allocation & Indirect Costs	158.3	252.1	(252.1)	-
Transfers-Out	-	-	-	-
Expenditure Categories Total:	1,098.4	1,500.0	(1,500.0)	-

Agency:

Agency: Department of Enviro		FY 2024	EV 2025	EV 2025
	FY 2023 Actuals	Expenditure Plan	FY 2025 Funding Issue	FY 2025 Total Request
Program: EVA-4-0 Water Quality				
Sub Program: EVA-4-7 SLI Direct Potable Re	use of Treated W	astewater Progra	ım	
Fund Source				
Appropriated Funds				
General Fund (Appropriated)	1,098.4	1,500.0	(1,500.0)	-
Appropriated Funds Total:	1,098.4	1,500.0	(1,500.0)	,
Water Quality Total:	1,098.4	1,500.0	(1,500.0)	
Sub Program: EVA-4-8 SLI Water Quality Fee	Fund Deposit			
Expenditure Categories				
FTE	-	-	-	-
Personal Services	-	-	-	
Employee Related Expenditures		-	-	
Subtotal Personal Services and ERE	-	-		· · · ·
Professional & Outside Services	-	-	-	
Travel In-State	-	-	-	
Travel Out-Of-State	-	-	-	
Aid To Organizations & Individuals	-	-	-	-
Other Operating Expenditures	-	-	-	-
Capital Equipment	-	-	-	-
Non-Capital Equipment	-	-	-	-
Cost Allocation & Indirect Costs	-	-	-	
Transfers-Out	6,400.0	9,500.0	-	9,500.0
Expenditure Categories Total:	6,400.0	9,500.0	-	9,500.0
Fund Source				
Appropriated Funds				
General Fund (Appropriated)	6,400.0	9,500.0	-	9,500.0
Appropriated Funds Total:	6,400.0	9,500.0	-	9,500.0
Water Quality Total:	6,400.0	9,500.0	-	9,500.0

Expenditure Categories

Agency: Department of Enviror	Department of Environmental Quality						
	FY 2023 Actuals	FY 2024 Expenditure Plan	FY 2025 Funding Issue	FY 2025 Total Request			
Program: EVA-4-0 Water Quality							
Sub Program: EVA-4-9 SLI PFAS Mitigation							
FTE	-	-	-	-			
Personal Services	-	-	-	-			
Employee Related Expenditures	-	-	-				
Subtotal Personal Services and ERE	-	-	-	-			
Professional & Outside Services	-	4,672.9	(4,672.9)	-			
Travel In-State	-	-	-	-			
Travel Out-Of-State	-	-	-	-			
Aid To Organizations & Individuals	-	-	-	-			
Other Operating Expenditures	-	-	-	-			
Capital Equipment	-	-	-	-			
Non-Capital Equipment	-	-	-	-			
Cost Allocation & Indirect Costs	-	327.1	(327.1)	-			
Transfers-Out	-	-	-	-			
Expenditure Categories Total:	-	5,000.0	(5,000.0)	-			
Fund Source							
Appropriated Funds							
General Fund (Appropriated)	-	5,000.0	(5,000.0)	-			
Appropriated Funds Total:	-	5,000.0	(5,000.0)	-			
Water Quality Total:	-	5,000.0	(5,000.0)	-			

Agency:	Department of Enviror		FY 2024		
		FY 2023 Actuals	Expenditure Plan	FY 2025 Funding Issue	FY 2025 Total Request
Program: EV	A-1-0 Support				
Fund: AA	1000 General Fund				
Appropriated					
Personal Services		-	-	-	-
Employee Related Ex	penditures	(0.0)	-	-	-
Subtotal Personal S		(0.0)	-	-	-
Professional & Outsid	le Services	-	-	-	-
Travel In-State		-	-	-	-
Travel Out-Of-State		-	-	-	-
Aid To Organizations	& Individuals	-	-	-	-
Other Operating Expe	enditures	-	-	-	-
Capital Equipment		-	-	-	-
Non-Capital Equipme	nt	-	-	-	-
Cost Allocation & Indi	rect Costs	-	-	-	-
Transfers-Out		-	-	14,500.0	14,500.0
Ex	penditure Categories Total:	(0.0)	-	14,500.0	14,500.0
	General Fund Total:	(0.0)	-	14,500.0	14,500.0
Fund: EV	2000 Federal Grants Fund				
Non-Appropriate	d				
Personal Services		428.5	361.5	-	361.5
Employee Related Ex	penditures	153.9	130.6	-	130.6
Subtotal Personal S	·	582.4	492.1	-	492.1
Professional & Outsid	le Services	-	44.5		44.5
Travel In-State		-	-	-	-
Travel Out-Of-State		-	1.6	-	1.6
Aid To Organizations	& Individuals	-	-	-	-
Other Operating Expe		211.5	285.5	-	285.5
Capital Equipment		-	-	-	-
Non-Capital Equipme	nt	-	-	-	-
Cost Allocation & Indi		262.1	174.7	-	174.7
Cost Allocation & Indi	rect Costs	262.1	174.7	-	

Transfers-Out

-

-

-

_

Agency:	Department of Enviror	nmental Quality			
		FY 2023 Actuals	FY 2024 Expenditure Plan	FY 2025 Funding Issue	FY 2025 Total Request
Program:	EVA-1-0 Support				
Fund:	EV2000 Federal Grants Fund				
	Expenditure Categories Total:	1,055.9	998.4	-	998.4
	Federal Grants Fund Total:	1,055.9	998.4	-	998.4
Fund:	EV2082 DEQ Emissions Inspec	ction Fund			
Appropria	ted				
Personal Serv	ices	26.0	387.6	-	387.6
Employee Rel	ated Expenditures	9.0	150.4	-	150.4
Subtotal Pers	sonal Services and ERE	35.0	538.0	-	538.0
Professional 8	Qutside Services	0.7	0.6	-	0.6
Travel In-State	e	-	-	-	-
Travel Out-Of-	-State	-	-	-	-
Aid To Organi	zations & Individuals	-	-	-	-
Other Operatin	ng Expenditures	7.5	39.6	-	39.6
Capital Equipr	nent	-	-	-	-
Non-Capital E	quipment	-	-	-	-
Cost Allocation	n & Indirect Costs	15.7	199.1	-	199.1
Transfers-Out		-	-	-	-
	Expenditure Categories Total:	59.0	777.3		777.3
DEQ	Emissions Inspection Fund Total:	59.0	777.3	-	777.3
Fund:	EV2178 Hazardous Waste Man	agement Fund			
Appropriat		004.0	054.0		054.0
Personal Serv		231.3	354.9	-	354.9
	ated Expenditures sonal Services and ERE	85.6	127.0	-	127.0
	Coutside Services and ERE	316.9 0.8	481.9 1.4	-	<u>481.9</u> 1.4
Travel In-State		0.6	0.6	-	0.6
Travel Out-Of-		0.0	0.0	-	0.0
		-	-	-	-
Ald To Organi	zations & Individuals	-	-	-	-

Agency:

Department of Environmental Quality

	Plan	FY 2025 Funding Issue	FY 2025 Total Request
nagement Fund			
7.7	-	-	-
-	-	-	-
-	-	-	-
142.6	178.4	-	178.4
-	-	-	-
468.6	662.3	-	662.3
468.6	662.3	-	662.3
-	- 142.6 - 468.6	7.7 - - - - - 142.6 178.4 - - 468.6 662.3	7.7 - - - - - - - - 142.6 178.4 - - - - 468.6 662.3 -

Fund: EV2221 Water Quality Assur	ance Revolving Fun	d		
Non-Appropriated				
Personal Services	349.9	559.7	-	559.7
Employee Related Expenditures	126.1	211.3	-	211.3
Subtotal Personal Services and ERE	476.1	771.0	-	771.0
Professional & Outside Services	0.1	0.6	-	0.6
Travel In-State	0.7	-	-	-
Travel Out-Of-State	-	-	-	-
Aid To Organizations & Individuals	-	-	-	-
Other Operating Expenditures	10.8	4.4	-	4.4
Capital Equipment	-	-	-	-
Non-Capital Equipment	-	-	-	-
Cost Allocation & Indirect Costs	214.2	285.3	-	285.3
Transfers-Out	-	-	-	-
Expenditure Categories Total:	702.0	1,061.3	-	1,061.3
Water Quality Assurance Revolving Fund Total:	702.0	1,061.3	-	1,061.3
Fund: EV2226 Air Quality Fund				
Appropriated				
Personal Services	305.8	550.5	-	550.5
Date Printed: 8/30/2023 8:43:47 AM	PBU Individual	All dollars are presented in thousands (not FTE		

Т

Agency:

Department of Environmental Quality

			FY 2023 Actuals	FY 2024 Expenditure Plan	FY 2025 Funding Issue	FY 2025 Total Request
Program:	EVA-1-0	Support				
Fund:	EV2226	Air Quality Fund				
Employee Relate	ed Expenditu	res	105.5	195.4	-	195.4
Subtotal Perso	nal Services	and ERE	411.3	745.9	-	745.9
Professional & C	Outside Servie	ces	0.6	0.6	-	0.6
Travel In-State			2.0	0.6	-	0.6
Travel Out-Of-S	tate		-	1.0	-	1.0
Aid To Organiza	tions & Indivi	duals	-	-	-	-
Other Operating	Expenditure	S	64.8	7.2	-	7.2
Capital Equipme	ent		-	-	-	-
Non-Capital Equ	ipment		-	-	-	-
Cost Allocation &	& Indirect Co	sts	185.1	276.0	-	276.0
Transfers-Out			-	-	-	-
	Expenditu	ire Categories Total:	663.8	1,031.3	-	1,031.3
	Ai	r Quality Fund Total:	663.8	1,031.3		1,031.3

Fund: EV2271 Underground Storage	Tank Revolving F	und	
Non-Appropriated			
Personal Services	919.1	1,661.3	-
Employee Related Expenditures	344.3	607.2	-
Subtotal Personal Services and ERE	1,263.4	2,268.5	-
Professional & Outside Services	1,423.5	151.4	-
Travel In-State	1.3	0.9	-
Travel Out-Of-State	-	-	-
Aid To Organizations & Individuals	-	-	-
Other Operating Expenditures	2,339.7	6,375.6	-
Capital Equipment	108.2	-	-
Non-Capital Equipment	356.2	75.0	-
Cost Allocation & Indirect Costs	568.6	850.0	-
Transfers-Out	24.4	-	-
Expenditure Categories Total:	6,085.3	9,721.4	-

Date Printed: 8/30/202

1,661.3 607.2 **2,268.5** 151.4 0.9

6,375.6

9,721.4

-75.0 850.0 -

Agency: Department of Envir	ronmental Quality			
	FY 2023 Actuals	FY 2024 Expenditure Plan	FY 2025 Funding Issue	FY 2025 Total Request
Program: EVA-1-0 Support				
Fund: EV2271 Underground Storage	ge Tank Revolving	Fund		
Underground Storage Tank Revolving Fund Total:	6,085.3	9,721.4		9,721.4
Fund: EV2289 Recycling Fund				
Appropriated				
Personal Services	52.9	118.6	-	118.6
Employee Related Expenditures	17.9	45.2	-	45.2
Subtotal Personal Services and ERE	70.7	163.8	-	163.8
Professional & Outside Services	-	-	-	-
Travel In-State	-	-	-	-
Travel Out-Of-State	-	-	-	-
Aid To Organizations & Individuals	-	-	-	-
Other Operating Expenditures	-	-	-	-
Capital Equipment	-	-	-	-
Non-Capital Equipment	-	-	-	-
Cost Allocation & Indirect Costs	31.8	60.6	-	60.6
Transfers-Out	-	-	-	-
Expenditure Categories Total:	102.6	224.4		224.4
Recycling Fund Total:	102.6	224.4	-	224.4
Fund: EV2308 Monitoring Assistar	nce Fund			
Non-Appropriated				
Personal Services	18.5	11.2	-	11.2
Employee Related Expenditures	6.0	4.4	-	4.4
Subtotal Personal Services and ERE	24.5	15.6	-	15.6
Professional & Outside Services	-	-	-	
Travel In-State	-	-	-	-
Travel Out-Of-State	-	-	-	-
Aid To Organizations & Individuals	-	-	-	-
Other Operating Expenditures	-	-	-	-
Capital Equipment	-	-	-	-
Dete Drinte de				

Department of Environmental Quality

			FY 2023 Actuals	FY 2024 Expenditure Plan	FY 2025 Funding Issue	FY 2025 Total Request
Program:	EVA-1-0	Support				
Fund:	EV2308	Monitoring Assistance	Fund			
Non-Capital Equip	oment		-	-	-	-
Cost Allocation & I	Indirect Co	sts	11.0	5.7	-	5.7
Transfers-Out			-	-	-	-
	Expenditu	ire Categories Total:	35.5	21.3	-	21.3
Mon	itoring As	sistance Fund Total:	35.5	21.3	-	21.3
Fund:	EV2328	Permit Administration	Fund			
Appropriated						
Personal Services	;		28.4	588.0	-	588.0
Employee Related	l Expenditu	res	9.7	228.1	-	228.1
Subtotal Persona	al Services	and ERE	38.2	816.1	-	816.1
Professional & Ou	tside Servi	ces	1.1	1.4	-	1.4
Travel In-State			-	0.2	-	0.2
Travel Out-Of-Stat	te		-	-	-	-
Aid To Organizatio	ons & Indivi	duals	-	-	-	-
Other Operating E	xpenditure	s	45.1	160.6	-	160.6
Capital Equipment	t		-	-	-	-
Non-Capital Equip	oment		1.6	-	-	-
	Indirect Co	sts	17.2	302.0	-	302.0
				-	-	-
Cost Allocation & I Transfers-Out			-			
Cost Allocation & I Transfers-Out	Expenditu	Ire Categories Total:	103.2	1,280.3	-	1,280.3

Fund: EV2449 Employee Recognition Fund Non-Appropriated Personal Services Employee Related Expenditures Subtotal Personal Services and ERE Professional & Outside Services

Agency:

Agency:

Department of Environmental Quality

			FY 2023 Actuals	FY 2024 Expenditure Plan	FY 2025 Funding Issue	FY 2025 Total Request
Program:	EVA-1-0	Support				
Fund:	EV2449	Employee Recognition	n Fund			
Travel In-State	e		-	-	-	-
Travel Out-Of-	State		-	-	-	-
Aid To Organiz	zations & Indivi	duals	-	-	-	-
Other Operatir	ng Expenditures	3	1.3	1.4	-	1.4
Capital Equipn	nent		-	-	-	-
Non-Capital Ed	quipment		-	-	-	-
Cost Allocation	n & Indirect Cos	sts	-	-	-	-
Transfers-Out			-	-	-	-
	Expenditu	re Categories Total:	1.3	1.4	-	1.4
E	Employee Rec	ognition Fund Total:	1.3	1.4	-	1.4
Fund:	EV2500	IGA and ISA Fund				
Non-Appro			400.4	405.0		405.0
Personal Servi			180.1	185.3	-	185.3
	ated Expenditu		70.9	72.8	-	72.8
	Outside Services		251.0 175.4	258.1 55.0	-	258.1 55.0
Travel In-State		,65	1/5.4	55.0	-	55.0
Travel Out-Of-			15.6	- 47.1	-	- 47.1
	zations & Indivi	duale	-	47.1	-	47.1
-	ng Expenditures		4.6	- 16.8	-	- 16.8
Capital Equipn		,		10.0		10.0
Non-Capital Eduption			3.2	_	_	_
	n & Indirect Cos	sts	-	33.9	-	33.9
Transfers-Out			30.0	30.0	-	30.0
	Expenditu	re Categories Total:	480.8	440.9		440.9

Fund:

Date Printed:

8/30/2023 8:43:47 AM

EV2985

IGA and ISA Fund Total:

Coronavirus State and Local Fiscal Recovery Fund

480.8

440.9

440.9

Agency: D		Department of Environmental Quality						
			FY 2023 Actuals	FY 2024 Expenditure Plan	FY 2025 Funding Issue	FY 2025 Total Request		
Program:	EVA-1-0	Support						
Fund:	EV2985	Coronavirus State and	Local Fiscal Re	ecovery Fund				
Non-Appro	opriated							
Personal Serv	ices		-	-	-	-		
Employee Rela	ated Expenditu	ires	-	-	-	-		
Subtotal Pers	onal Services	and ERE	-	-	-	-		
Professional &	Outside Servi	ces	-	100.0	(100.0)	-		
Travel In-State	e		-	-	-	-		
Travel Out-Of-	State		-	-	-	-		
Aid To Organiz	zations & Indivi	iduals	-	24,900.0	(24,900.0)	-		
Other Operatir	ng Expenditure	S	-	-	-	-		
Capital Equipn	nent		-	-	-	-		
Non-Capital E	quipment		-	-	-	-		
Cost Allocation	n & Indirect Co	sts	-	-	-	-		
Transfers-Out			-	-	-	-		
	Expenditu	ure Categories Total:	-	25,000.0	(25,000.0)	-		
С		tate and Local Fiscal Recovery Fund Total:	-	25,000.0	(25,000.0)	-		

Fund: EV3110 Solid Waste Fee Fund

Appropriated 191.1 200.9 200.9 **Personal Services Employee Related Expenditures** 67.9 70.5 70.5 **Subtotal Personal Services and ERE** 259.1 271.4 271.4 -Professional & Outside Services 1.1 1.1 1.1 _ Travel In-State 0.6 0.6 0.8 Travel Out-Of-State _ _ -Aid To Organizations & Individuals --Other Operating Expenditures 181.5 1.5 1.5 **Capital Equipment** --_ Non-Capital Equipment _ -_ Cost Allocation & Indirect Costs 100.5 116.6 100.5 Transfers-Out _ _

Agency:	Depa	rtment of Envir	onmental Quality			
			FY 2023 Actuals	FY 2024 Expenditure Plan	FY 2025 Funding Issue	FY 2025 Total Request
Program:	EVA-1-0 Supp	ort				
Fund:	EV3110 Solid	Waste Fee Fun	d			
	Expenditure Cate	egories Total:	559.1	375.1	-	375.1
	Solid Waste Fe	e Fund Total:	559.1	375.1	<u> </u>	375.1
Fund:	EV4100 Wate	r Quality Fee Fu	ınd			
Appropriated						
Personal Services			652.1	1,892.4	-	1,892.4
Employee Related	Expenditures		232.8	675.5	-	675.5
	I Services and EF	RE	884.9	2,567.9	-	2,567.9
Professional & Ou	tside Services		86.1	64.8	-	64.8
Travel In-State			1.4	9.6	-	9.6
Travel Out-Of-Stat	e		-	-	-	-
Aid To Organizatio	ons & Individuals		-	-	-	-
Other Operating E			392.9	9.2	-	9.2
Capital Equipment			-	-	-	-
Non-Capital Equip			-	-	-	-
Cost Allocation & I			398.2	954.7	-	954.7
Transfers-Out			-	-	-	-
	Expenditure Cate	egories Total:	1,763.4	3,606.2	-	3,606.2
	Water Quality Fe	e Fund Total:	1,763.4	3,606.2	-	3,606.2
Fund:	EV4150 Safe	Drinking Water	Program Fund			
Appropriated						
Personal Services			(0.0)	-	543.8	543.8
Employee Related	Expenditures		(0.0)	-	185.8	185.8
Subtotal Persona	I Services and EF	RE	(0.0)	-	729.6	729.6
Professional & Ou	tside Services		0.0	-	0.8	0.8
Travel In-State			(0.0)	-	2.1	2.1
Travel Out-Of-Stat	e		-	-	-	-
Aid To Organizatio	ons & Individuals		-	-	-	-
Other Operating E	xpenditures		0.0	-	-	-
Data Driptad:	120/2022 9.42.47 44					

Agency:

Department of Environmental Quality

			FY 2023 Actuals	FY 2024 Expenditure Plan	FY 2025 Funding Issue	FY 2025 Total Request
Program: E	EVA-1-0	Support				
Fund: E	EV4150	Safe Drinking Water P	rogram Fund			
Capital Equipment			-	-	-	-
Non-Capital Equipr	ment		-	-	-	-
Cost Allocation & In	ndirect Cos	sts	0.0	-	270.0	270.0
Transfers-Out			-	-	-	-
I	Expenditu	re Categories Total:	(0.0)	-	1,002.5	1,002.5
Safe Drinkir	ng Water F	Program Fund Total:	(0.0)	-	1,002.5	1,002.5
Fund: E	EV9000	Indirect Cost Recover	y Fund			
Appropriated						
Personal Services			8,797.8	8,478.5	9,100.1	17,578.6
Employee Related	Expenditu	res	3,061.0	2,786.8	3,549.0	6,335.8
Subtotal Personal	I Services	and ERE	11,858.8	11,265.3	12,649.1	23,914.4
Professional & Out	side Servic	ces	711.7	1,440.1	1,850.9	3,291.0
Travel In-State			68.8	769.9	-	769.9
Travel Out-Of-State	e		28.8	53.9	-	53.9
Aid To Organizatio	ns & Indivi	duals	-	-	-	-
Other Operating Ex	xpenditures	6	5,671.7	4,841.8	-	4,841.8
Capital Equipment			3.6	200.0	-	200.0
Non-Capital Equipr	ment		67.9	50.0	-	50.0
Cost Allocation & In	ndirect Cos	sts	-	-	-	-
Transfers-Out			312.9	305.5	-	305.5
I	Expenditu	re Categories Total:	18,724.4	18,926.5	14,500.0	33,426.5
Indire	ect Cost R	ecovery Fund Total:	18,724.4	18,926.5	14,500.0	33,426.5
Pr	ogram To	tal for Select Funds:	30,804.8	64,128.1	5,002.5	69,130.6
Sub Program: E	EVA-1-1	Support				
Fund:	AA1000	General Fund				
Appropriated						
Date Printed: 8/	/30/2023 8:4	13:47 AM	PBU Individual	All	dollars are presented in	thousands (not FTE)

Agency: Department of Envi		Department of Environ	mental Quality			
			FY 2023 Actuals	FY 2024 Expenditure Plan	FY 2025 Funding Issue	FY 2025 Total Request
Program:	EVA-1-0	Support				
Sub Program:	EVA-1-1	Support				
Fund:	AA1000	General Fund				
Personal Service	s		-	-	-	-
Employee Relate	d Expenditu	ires	(0.0)	-	-	-
Subtotal Person	al Services	and ERE	(0.0)	-	-	-
Professional & O	utside Servi	ces	-	-	-	-
Travel In-State			-	-	-	-
Travel Out-Of-Sta	ate		-	-	-	-
Aid To Organizati	ions & Indivi	iduals	-	-	-	-
Other Operating I	Expenditure	s	-	-	-	-
Capital Equipmer	nt		-	-	-	-
Non-Capital Equi	pment		-	-	-	-
Cost Allocation &	Indirect Co	sts	-	-	-	-
Transfers-Out			-	-	14,500.0	14,500.0
	Expenditu	ure Categories Total:	(0.0)	-	14,500.0	14,500.0
		General Fund Total:	(0.0)	-	14,500.0	14,500.0
Fund:	EV2000	Federal Grants Fund				

Non-Appropriated				
Personal Services	428.5	361.5	-	361.5
Employee Related Expenditures	153.9	130.6	-	130.6
Subtotal Personal Services and ERE	582.4	492.1	-	492.1
Professional & Outside Services	-	44.5	-	44.5
Travel In-State	-	-	-	-
Travel Out-Of-State	-	1.6	-	1.6
Aid To Organizations & Individuals	-	-	-	-
Other Operating Expenditures	211.5	285.5	-	285.5
Capital Equipment	-	-	-	-
Non-Capital Equipment	-	-	-	-
Cost Allocation & Indirect Costs	262.1	174.7	-	174.7
Transfers-Out	-	-	-	-

Agency:		Department of Enviror	mental Quality			
			FY 2023 Actuals	FY 2024 Expenditure Plan	FY 2025 Funding Issue	FY 2025 Total Request
Program: E	VA-1-0	Support				
Sub Program: E	VA-1-1	Support				
Fund: E	V2000 I	Federal Grants Fund				
E	xpenditure	Categories Total:	1,055.9	998.4	-	998.4
	Federal (Grants Fund Total:	1,055.9	998.4	·	998.4
Fund: E	V2082 I	DEQ Emissions Inspec	ction Fund			
Appropriated						
Personal Services			26.0	387.6	-	387.6
Employee Related E	Expenditure	S	9.0	150.4	-	150.4
Subtotal Personal	-		35.0	538.0	-	538.0
Professional & Outs	ide Service	s	0.7	0.6	-	0.6
Travel In-State			-	-	-	-
Travel Out-Of-State			-	-	-	-
Aid To Organization	s & Individu	ials	-	-	-	-
Other Operating Exp	penditures		7.5	39.6	-	39.6
Capital Equipment			-	-	-	-
Non-Capital Equipm	ent		-	-	-	-
Cost Allocation & Ind	direct Costs	3	15.7	199.1	-	199.1
Transfers-Out			-	-	-	-
E	xpenditure	Categories Total:	59.0	777.3	-	777.3
DEQ Emis	sions Insp	ection Fund Total:	59.0	777.3	-	777.3
Fund: E	V2178 I	Hazardous Waste Man	agement Fund			
Appropriated			<u>.</u>			
Personal Services			231.3	354.9	_	354.9
Employee Related E		s	85.6	127.0	-	127.0
Subtotal Personal			316.9	481.9	-	481.9
Professional & Outs			0.8	1.4		1.4
Travel In-State			0.6	0.6	-	0.6

Agency:	Department of Enviror		FY 2024		
		FY 2023 Actuals	Expenditure Plan	FY 2025 Funding Issue	FY 2025 Total Request
Program: EVA-1-0	Support				
Sub Program: EVA-1-1	Support				
Fund: EV2178 I	Hazardous Waste Man	agement Fund			
Travel Out-Of-State		-	-	-	-
Aid To Organizations & Individu	lals	-	-	-	-
Other Operating Expenditures		7.7	-	-	-
Capital Equipment		-	-	-	-
Non-Capital Equipment		-	-	-	-
Cost Allocation & Indirect Costs	3	142.6	178.4	-	178.4
Transfers-Out		-	-	-	-
Expenditure	Categories Total:	468.6	662.3	-	662.3
Hazardous Waste Manag	ement Fund Total:	468.6	662.3	-	662.3
Fund: EV2221	Water Quality Assurar	nce Revolving Fu	Ind		
Non-Appropriated					
Personal Services		349.9	559.7	-	559.7
Employee Related Expenditure	S	126.1	211.3	-	211.3
Subtotal Personal Services a		476.1	771.0	-	771.0
Professional & Outside Service	s	0.1	0.6	-	0.6
Travel In-State		0.7	-	-	-
Travel Out-Of-State		-	-	-	-
Aid To Organizations & Individu	ials	-	-	-	-
Other Operating Expenditures		10.8	4.4	-	4.4
Capital Equipment		-	-	-	-
Non-Capital Equipment		-	-	-	-
Cost Allocation & Indirect Costs	3	214.2	285.3	-	285.3
Transfers-Out		-	-	-	-

Water Quality Assurance Revolving Fund
Total:702.01,061.3

-

1,061.3

	_	FY 2023 Actuals	FY 2024 Expenditure Plan	FY 2025 Funding Issue	FY 2025 Total Request
Program: EV	A-1-0 Support				
Sub Program: EV	A-1-1 Support				
Fund: EV	2226 Air Quality Fund				
Appropriated					
Personal Services		305.8	550.5	-	550.8
Employee Related Ex	penditures	105.5	195.4	-	195.4
Subtotal Personal S		411.3	745.9	-	745.9
Professional & Outsic	le Services	0.6	0.6	-	0.0
Travel In-State		2.0	0.6	-	0.0
Travel Out-Of-State		-	1.0	-	1.0
Aid To Organizations	& Individuals	-	-	-	
Other Operating Expe	enditures	64.8	7.2	-	7.5
Capital Equipment		-	-	-	
Non-Capital Equipme	nt	-	-	-	
Cost Allocation & Indi	rect Costs	185.1	276.0	-	276.0
Transfers-Out		-	-	-	
Ex	penditure Categories Total:	663.8	1,031.3	-	1,031.3
	Air Quality Fund Total:	663.8	1,031.3	-	1,031.
Fund: EV Non-Appropriate	2271 Underground Stora	ge Tank Revolving	Fund		
Personal Services		919.1	1,661.3	-	1,661.3
Employee Related Ex	-	344.3	607.2	-	607.2
Subtotal Personal S	-	1,263.4	2,268.5	-	2,268.
Professional & Outsic	le Services	1,423.5	151.4	-	151.4
Travel In-State		1.3	0.9	-	0.9
Travel Out-Of-State		-	-	-	
Aid To Organizations		-	-	-	
Other Operating Expe	enditures	2,339.7	6,375.6	-	6,375.
Capital Equipment		108.2	-	-	
Non-Capital Equipme		356.2	75.0	-	75.
Cost Allocation & Indi	rect Costs	568.6	850.0	-	850.

Agency:		Department of Environ	mental Quality			
			FY 2023 Actuals	FY 2024 Expenditure Plan	FY 2025 Funding Issue	FY 2025 Total Request
Program: E	VA-1-0	Support				
Sub Program: E	VA-1-1	Support				
Fund: E	V2271	Underground Storage	Tank Revolving	Fund		
Transfers-Out			24.4	-	-	-
E	xpenditu	re Categories Total:	6,085.3	9,721.4	-	9,721.4
Underground S	Storage T	ank Revolving Fund Total:	6,085.3	9,721.4		9,721.4
Fund: E	V2289	Recycling Fund				
Appropriated						
Personal Services			52.9	118.6	-	118.6
Employee Related E	Expenditu	res	17.9	45.2	-	45.2
Subtotal Personal	-		70.7	163.8	-	163.8
Professional & Outs	ide Servi	ces		_	-	-
Travel In-State			-	-	-	-
Travel Out-Of-State			-	-	-	-
Aid To Organization	s & Indivi	duals	-	-	-	-
Other Operating Exp	penditure	S	-	-	-	-
Capital Equipment			-	-	-	-
Non-Capital Equipm	ient		-	-	-	-
Cost Allocation & Ind	direct Cos	sts	31.8	60.6	-	60.6
Transfers-Out			-	-	-	-
E	xpenditu	re Categories Total:	102.6	224.4	-	224.4
	R	ecycling Fund Total:	102.6	224.4	-	224.4
Fund: E	V2308	Monitoring Assistance	Fund			
Non-Appropriat	ted					
Personal Services			18.5	11.2	-	11.2
Employee Related E	Expenditu	res	6.0	4.4	-	4.4
Subtotal Personal	Services	and ERE	24.5	15.6	-	15.6

Agency: Departi	ment of Environ	mental Quality			
		FY 2023 Actuals	FY 2024 Expenditure Plan	FY 2025 Funding Issue	FY 2025 Total Request
Program: EVA-1-0 Suppor	ť				
Sub Program: EVA-1-1 Suppor	t				
Fund: EV2308 Monito	ring Assistance	Fund			
Professional & Outside Services		-	-	-	-
Travel In-State		-	-	-	-
Travel Out-Of-State		-	-	-	-
Aid To Organizations & Individuals		-	-	-	-
Other Operating Expenditures		-	-	-	-
Capital Equipment		-	-	-	-
Non-Capital Equipment		-	-	-	-
Cost Allocation & Indirect Costs		11.0	5.7	-	5.7
Transfers-Out		-	-	-	-
Expenditure Catego	ories Total:	35.5	21.3	-	21.3
Monitoring Assistance I	Fund Total:	35.5	21.3		21.3
Fund: EV2328 Permit	Administration	Fund			
Appropriated					
Personal Services		28.4	588.0	-	588.0
Employee Related Expenditures		9.7	228.1	-	228.1
Subtotal Personal Services and ERE		38.2	816.1	-	816.1
Professional & Outside Services		1.1	1.4	-	1.4
Travel In-State		-	0.2	-	0.2
Travel Out-Of-State		-	-	-	-
Aid To Organizations & Individuals		-	-	-	-
Other Operating Expenditures		45.1	160.6	-	160.6
Capital Equipment		-	-	-	-
Non-Capital Equipment		1.6	-	-	-
Cost Allocation & Indirect Costs		17.2	302.0	-	302.0
Transfers-Out		-	-	-	-
Expenditure Catego	ories Total:	103.2	1,280.3	<u> </u>	1,280.3
Permit Administration I	Fund Total:	103.2	1,280.3		1,280.3

PBU Individual

Agency:		Department of Enviro	intental Quality			
			FY 2023 Actuals	FY 2024 Expenditure Plan	FY 2025 Funding Issue	FY 202 Total Reques
Program: E	VA-1-0	Support				
Sub Program: E	EVA-1-1	Support				
Fund: E	EV2328	Permit Administration	Fund			
Fund: E	EV2449	Employee Recognition	n Fund			
Non-Appropria	ited					
Personal Services			-	-	-	
Employee Related	Expenditu	res	_	-	-	
Subtotal Personal				-		<u> </u>
Professional & Outs	side Servi	ces	-	-	-	
Travel In-State			-	-	-	
Travel Out-Of-State	e		-	-	-	
Aid To Organizatior	ns & Indivi	iduals	-	-	-	
Other Operating Ex	penditure	s	1.3	1.4	-	1
Capital Equipment			-	-	-	
Non-Capital Equipn	nent		-	-	-	
Cost Allocation & In	ndirect Co	sts	-	-	-	
Transfers-Out			-	-	-	
E	Expenditu	ure Categories Total:	1.3	1.4	-	1.
Emple	oyee Rec	ognition Fund Total:	1.3	1.4	<u> </u>	1
Fund: E	EV2500	IGA and ISA Fund				
Non-Appropria						
	lieu		100 <i>i</i>			
Personal Services	- "		180.1	185.3	-	185.
Employee Related I	•		70.9	72.8	-	72
Subtotal Personal Professional & Outs			251.0 175.4	258.1 55.0	-	258
Travel In-State	SILE SEIVI	063	1/5.4	55.0	-	55
Travel Out-Of-State	2		15.6	- 47.1	-	47
Aid To Organizatior		duals	13.0	41.1	-	47
Other Operating Ex			4.6	- 16.8	-	16
Calci Operating EX	penditure	5	4.0	10.0	-	10

Agency: **Department of Environmental Quality FY 2024 FY 2023 FY 2025 FY 2025** Expenditure **Actuals Funding Issue Total Request** Plan **Program:** EVA-1-0 Support Sub Program: EVA-1-1 Support Fund: EV2500 **IGA and ISA Fund** Non-Capital Equipment 3.2 **Cost Allocation & Indirect Costs** 33.9 33.9 Transfers-Out 30.0 30.0 30.0 **Expenditure Categories Total:** 480.8 440.9 440.9 **IGA and ISA Fund Total:** 440.9 480.8 440.9 Fund: EV2985 **Coronavirus State and Local Fiscal Recovery Fund Non-Appropriated Personal Services Employee Related Expenditures Subtotal Personal Services and ERE Professional & Outside Services** 100.0 (100.0)**Travel In-State** Travel Out-Of-State Aid To Organizations & Individuals 24,900.0 (24, 900.0)Other Operating Expenditures **Capital Equipment** Non-Capital Equipment **Cost Allocation & Indirect Costs** Transfers-Out **Expenditure Categories Total:** 25,000.0 (25,000.0)**Coronavirus State and Local Fiscal** 25,000.0 (25,000.0)**Recovery Fund Total:** Fund: EV3110 Solid Waste Fee Fund **Appropriated Personal Services** 191.1 200.9 200.9

Agency:	Department of Enviro	onmental Quality			
		FY 2023 Actuals	FY 2024 Expenditure Plan	FY 2025 Funding Issue	FY 2025 Total Request
Program: EVA-1	-0 Support				
Sub Program: EVA-1	-1 Support				
Fund: EV311	0 Solid Waste Fee Fund	d			
Employee Related Expen	ditures	67.9	70.5	-	70.5
Subtotal Personal Servi	ces and ERE	259.1	271.4	-	271.4
Professional & Outside Se	ervices	1.1	1.1	-	1.1
Travel In-State		0.8	0.6	-	0.6
Travel Out-Of-State		-	-	-	-
Aid To Organizations & In	dividuals	-	-	-	-
Other Operating Expendit	ures	181.5	1.5	-	1.5
Capital Equipment		-	-	-	-
Non-Capital Equipment		-	-	-	-
Cost Allocation & Indirect	Costs	116.6	100.5	-	100.5
Transfers-Out		-	-	-	-
Expen	diture Categories Total:	559.1	375.1	-	375.1
Solic	Waste Fee Fund Total:	559.1	375.1	-	375.1
Fund: EV410	0 Water Quality Fee Fu	nd			
Appropriated					
Personal Services		652.1	1,892.4	-	1,892.4
Employee Related Expen	ditures	232.8	675.5	-	675.5
Subtotal Personal Servi	ces and ERE	884.9	2,567.9	-	2,567.9
Professional & Outside Se	ervices	86.1	64.8	-	64.8
Travel In-State		1.4	9.6	-	9.6
Travel Out-Of-State		-	-	-	-
Aid To Organizations & In	dividuals	-	-	-	-
Other Operating Expendit	ures	392.9	9.2	-	9.2
Capital Equipment		-	-	-	-
Non-Capital Equipment		-	-	-	-
Cost Allocation & Indirect	Costs	398.2	954.7	-	954.7
Transfers-Out		-	-	-	-

Date Printed: 8/3

8/30/2023 8:43:47 AM

PBU Individual

All dollars are presented in thousands (not FTE)

Agency:		Department of Enviror	nmental Quality			
			FY 2023 Actuals	FY 2024 Expenditure Plan	FY 2025 Funding Issue	FY 2025 Total Request
Program: E	EVA-1-0	Support				
Sub Program: E	EVA-1-1	Support				
Fund: E	EV4100	Water Quality Fee Fun	d			
l.	Water Qua	ality Fee Fund Total:	1,763.4	3,606.2		3,606.2
Fund: E	EV4150	Safe Drinking Water P	rogram Fund			
Appropriated						
Personal Services			(0.0)	-	543.8	543.8
Employee Related	Expenditu	res	(0.0)	-	185.8	185.8
Subtotal Personal	Services	and ERE	(0.0)	-	729.6	729.6
Professional & Outs	side Servi	ces	0.0	-	0.8	0.8
Travel In-State			(0.0)	-	2.1	2.1
Travel Out-Of-State	9		-	-	-	-
Aid To Organization	ns & Indivi	duals	-	-	-	-
Other Operating Ex	penditure	S	0.0	-	-	-
Capital Equipment			-	-	-	-
Non-Capital Equipn	nent		-	-	-	-
Cost Allocation & Ir	ndirect Cos	sts	0.0	-	270.0	270.0
Transfers-Out			-	-	-	-
I	Expenditu	re Categories Total:	(0.0)	-	1,002.5	1,002.5
Safe Drinkin	ng Water I	Program Fund Total:	(0.0)	-	1,002.5	1,002.5
Fund: E	EV9000	Indirect Cost Recover	y Fund			
Appropriated						
Personal Services			8,797.8	8,478.5	9,100.1	17,578.6
Employee Related	Expenditu	res	3,061.0	2,786.8	3,549.0	6,335.8
Subtotal Personal	Services	and ERE	11,858.8	11,265.3	12,649.1	23,914.4
Professional & Outs	side Servi	ces	711.7	1,440.1	1,850.9	3,291.0
Travel In-State			68.8	769.9	-	769.9
Travel Out-Of-State	e		28.8	53.9	-	53.9
Aid To Organization	ns & Indivi	duals	-	-	-	-

Agency: Departme		Department of Enviror	Department of Environmental Quality					
			FY 2023 Actuals	FY 2024 Expenditure Plan	FY 2025 Funding Issue	FY 2025 Total Request		
Program:	EVA-1-0	Support						
Sub Program:	EVA-1-1	Support						
Fund:	EV9000	Indirect Cost Recover	y Fund					
Other Operating	Expenditure	S	5,671.7	4,841.8	-	4,841.8		
Capital Equipme	nt		3.6	200.0	-	200.0		
Non-Capital Equi	ipment		67.9	50.0	-	50.0		
Cost Allocation &	Indirect Co	sts	-	-	-	-		
Transfers-Out			312.9	305.5	-	305.5		
	Expenditu	ire Categories Total:	18,724.4	18,926.5	14,500.0	33,426.5		
Ind	irect Cost R	ecovery Fund Total:	18,724.4	18,926.5	14,500.0	33,426.5		
Sub I	Program To	tal for Select Funds:	30,804.8	64,128.1	5,002.5	69,130.6		

Agency: Department of Envir	onmental Quality			
	FY 2023 Actuals	FY 2024 Expenditure Plan	FY 2025 Funding Issue	FY 2025 Total Request
Program: EVA-2-0 Air Quality				
Fund: EV2000 Federal Grants Fund	ł			
Non-Appropriated				
Personal Services	1,620.9	2,161.3	-	2,161.3
Employee Related Expenditures	568.6	765.8	-	765.8
Subtotal Personal Services and ERE	2,189.5	2,927.1	-	2,927.1
Professional & Outside Services	919.7	9,649.4	-	9,649.4
Travel In-State	79.5	20.0	-	20.0
Travel Out-Of-State	7.9	4.5	-	4.5
Aid To Organizations & Individuals	734.8	1,081.0	-	1,081.0
Other Operating Expenditures	121.6	168.5	-	168.5
Capital Equipment	44.3	222.7	-	222.7
Non-Capital Equipment	32.8	12.3	-	12.3
Cost Allocation & Indirect Costs	985.3	935.3	-	935.3
Transfers-Out	-	-	-	-
Expenditure Categories Total:	5,115.5	15,020.8	-	15,020.8
Federal Grants Fund Total:	5,115.5	15,020.8	<u> </u>	15,020.8
Fund: EV2082 DEQ Emissions Insp	pection Fund			
Appropriated				
Personal Services	1,259.2	1,337.6	_	1,337.6
Employee Related Expenditures	501.1	554.0	-	554.0
Subtotal Personal Services and ERE	1,760.4	1,891.6	-	1,891.6
Professional & Outside Services	23,388.3	23,889.0		23,889.0
Travel In-State	24.6	2.0	-	2.0
Travel Out-Of-State	3.2	12.0	_	12.0

Aid To Organizations & Individuals

Other Operating Expenditures

Cost Allocation & Indirect Costs

Capital Equipment

Transfers-Out

Non-Capital Equipment

1,234.6

34.7

-

-

0.7

792.2

1,512.1

21.7

-

-

1.0

2,372.1

-

_

1,310.0

1,512.1

21.7

-

_

1.0

3,682.1

T

Agency:	Department of En	vironmental Quality			
		FY 2023 Actuals	FY 2024 Expenditure Plan	FY 2025 Funding Issue	FY 2025 Total Request
Program: E	VA-2-0 Air Quality				
Fund: E	V2082 DEQ Emissions Ir	nspection Fund			
I	Expenditure Categories Total:	27,238.5	29,701.5	1,310.0	31,011.5
DEQ Emis	ssions Inspection Fund Total:	27,238.5	29,701.5	1,310.0	31,011.5
Fund: E	V2226 Air Quality Fund				
Appropriated					
Personal Services		1,734.8	2,031.6	370.5	2,402.1
Employee Related	Expenditures	637.1	722.7	144.5	867.2
Subtotal Personal	Services and ERE	2,371.9	2,754.3	515.0	3,269.3
Professional & Outs	side Services	222.3	186.1	2,897.2	3,083.3
Travel In-State		78.9	21.6	38.0	59.6
Travel Out-Of-State	;	11.4	20.5	-	20.5
Aid To Organizatior	ns & Individuals	70.5	463.2	443.6	906.8
Other Operating Ex	penditures	109.9	116.7	17.0	133.7
Capital Equipment		77.3	35.0	-	35.0
Non-Capital Equipn	nent	5.3	7.5	-	7.5
Cost Allocation & Ir	direct Costs	1,067.4	1,032.1	393.3	1,425.4
Transfers-Out		-	-	-	-
	Expenditure Categories Total:	4,015.1	4,637.0	4,304.1	8,941.1
	Air Quality Fund Total:	4,015.1	4,637.0	4,304.1	8,941.1
Fund: E	V2328 Permit Administra	ation Fund			
Appropriated					
Personal Services		1,970.3	2,397.2	-	2,397.2
Employee Related Expenditures		733.1	902.8	-	902.8
Subtotal Personal Services and ERE		2,703.4	3,300.0	-	3,300.0
Professional & Outs	side Services	117.6	307.1	-	307.1
Travel In-State		89.5	71.5	-	71.5
Travel Out-Of-State	,	10.9	25.0	-	25.0
Aid To Organizatior	ns & Individuals	-	-	-	-
Other Operating Ex	penditures	110.2	877.9	-	877.9
Date Printed: 8/	30/2023 8·43·47 AM	PBLI Individual	ΔII		

Date Printed: 8/30/2023 8:43:47 AM

Agency:

Department of Environmental Quality

			FY 2023 Actuals	FY 2024 Expenditure Plan	FY 2025 Funding Issue	FY 2025 Total Request
Program:	EVA-2-0	Air Quality				
Fund:	EV2328	Permit Administration	Fund			
Capital Equipme	ent		3.0	14.0	-	14.0
Non-Capital Equ	uipment		3.1	19.4	-	19.4
Cost Allocation	& Indirect Cos	sts	1,216.5	1,242.5	-	1,242.5
Transfers-Out			-	-	-	-
Expenditure Categories Total:		ire Categories Total:	4,254.1	5,857.4	-	5,857.4
Permit Administration Fund Total:		4,254.1	5,857.4		5,857.4	

			_	
Non	-An	pro	pria	ted

Fund: EV2000 Federal Grants Fund				
Sub Program: EVA-2-1 Monitoring & Assessn	nent			
Program Total for Select Funds:	43,337.6	56,847.9	5,614.1	62,462.0
Voluntary Vehicle Repair & Retrofit Program Fund Total:	2,714.5	1,631.2		1,631.2
Expenditure Categories Total:	2,714.5	1,631.2		
Transfers-Out	-	-	-	-
Cost Allocation & Indirect Costs	-	106.7	-	106.7
Non-Capital Equipment	-	-	-	-
Capital Equipment	-	-	-	-
Other Operating Expenditures	-	-	-	-
Aid To Organizations & Individuals	-	-	-	-
Travel Out-Of-State	-	-	-	-
Travel In-State	-	-	-	-
Professional & Outside Services	2,714.5	1,524.5	-	1,524.5
Subtotal Personal Services and ERE		-	-	-
Employee Related Expenditures	-	-	-	-
Personal Services	-	-	-	-

Agency: Department of Environ	nmental Quality			
	FY 2023 Actuals	FY 2024 Expenditure Plan	FY 2025 Funding Issue	FY 2025 Total Request
Program: EVA-2-0 Air Quality				
Sub Program: EVA-2-1 Monitoring & Assessn	nent			
Fund: EV2000 Federal Grants Fund				
Non-Appropriated				
Personal Services	672.7	724.4	-	724.4
Employee Related Expenditures	262.1	286.3	-	286.3
Subtotal Personal Services and ERE	934.8	1,010.7	-	1,010.7
Professional & Outside Services	22.5	95.4	-	95.4
Travel In-State	22.5	-	-	-
Travel Out-Of-State	6.3	-	-	-
Aid To Organizations & Individuals	381.2	268.7	-	268.7
Other Operating Expenditures	113.5	162.6	-	162.6
Capital Equipment	44.3	222.7	-	222.7
Non-Capital Equipment	24.4	10.8	-	10.8
Cost Allocation & Indirect Costs	420.7	380.6	-	380.6
Transfers-Out	-	-	-	-
Expenditure Categories Total:	1,970.1	2,151.5	-	2,151.5
Federal Grants Fund Total:	1,970.1	2,151.5	-	2,151.5
Fund: EV2226 Air Quality Fund				
Appropriated				
Personal Services	855.3	891.6	-	891.6
Employee Related Expenditures	329.7	355.1	-	355.1
Subtotal Personal Services and ERE	1,185.1	1,246.7	-	1,246.7
Professional & Outside Services	105.0	87.7	186.9	274.6
Travel In-State	48.9	3.8	-	3.8
Travel Out-Of-State	3.2	5.0	-	5.0
Aid To Organizations & Individuals	32.0	35.0	-	35.0
Other Operating Expenditures	61.5	60.1	-	60.1
Capital Equipment	77.3	35.0	-	35.0
Non-Capital Equipment	5.3	6.0	-	6.0
Cost Allocation & Indirect Costs	533.3	467.4	13.1	480.5
Transfers-Out	-	-	-	-

Agency: Department of Enviro	onmental Quality			
	FY 2023 Actuals	FY 2024 Expenditure Plan	FY 2025 Funding Issue	FY 2025 Total Request
Program: EVA-2-0 Air Quality				
Sub Program: EVA-2-1 Monitoring & Assess	sment			
Fund: EV2226 Air Quality Fund				
Expenditure Categories Total:	2,051.5	1,946.7	200.0	2,146.7
Air Quality Fund Total:	2,051.5	1,946.7	200.0	2,146.7
Fund: EV2328 Permit Administratio	n Fund			
Appropriated				
Personal Services	83.1	97.1	-	97.1
Employee Related Expenditures	25.3	32.4	-	32.4
Subtotal Personal Services and ERE	108.3	129.5	-	129.5
Professional & Outside Services	16.9	16.8	-	16.8
Travel In-State	7.6	0.2	-	0.2
Travel Out-Of-State	0.1	-	-	-
Aid To Organizations & Individuals	-	-	-	-
Other Operating Expenditures	18.3	20.5	-	20.5
Capital Equipment	3.0	14.0	-	14.0
Non-Capital Equipment	0.8	18.4	-	18.4
Cost Allocation & Indirect Costs	48.7	49.1	-	49.1
Transfers-Out	-	-	-	-
Expenditure Categories Total:	203.8	248.5	-	248.5
Permit Administration Fund Total:	203.8	248.5	-	248.5
Sub Program Total for Select Funds:	4,225.4	4,346.7	200.0	4,546.7
Sub Program: EVA-2-2 Facility Emissions C	ontrol			
Fund: EV2000 Federal Grants Fund				
Non-Appropriated				
Personal Services	82.6	101.1	-	101.1
Date Printed: 8/30/2023 8:43:47 AM	PBU Individual	A11	dollars are presented in	

Agency:		Department of Enviro	nmental Quality			
			FY 2023 Actuals	FY 2024 Expenditure Plan	FY 2025 Funding Issue	FY 2025 Total Request
Program:	EVA-2-0	Air Quality				
Sub Program	n: EVA-2-2	Facility Emissions Co	ontrol			
Fund:	EV2000	Federal Grants Fund				
Employee Rela	ated Expenditur	res	25.1	32.7	-	32.7
Subtotal Perso	onal Services	and ERE	107.8	133.8	-	133.8
Professional &	Outside Servic	ces	-	-	-	-
Travel In-State			-	-	-	-
Travel Out-Of-S	State		0.6	-	-	-
Aid To Organiz	ations & Individ	duals	-	158.6	-	158.6
Other Operatin	g Expenditures	3	5.0	-	-	-
Capital Equipm	nent		-	-	-	-
Non-Capital Eq	quipment		-	-	-	-
Cost Allocation	& Indirect Cos	sts	48.5	49.5	-	49.5
Transfers-Out			-	-	-	-
	Expenditu	re Categories Total:	161.8	341.9	-	341.9
	Federa	I Grants Fund Total:	161.8	341.9	-	341.9
Fund:	EV2226	Air Quality Fund				
Appropriate	ed					
Personal Servi	ces		31.9	101.1	-	101.1
Employee Rela	ated Expenditur	res	8.8	39.4	-	39.4
Subtotal Perso	onal Services	and ERE	40.8	140.5	-	140.5
Professional &	Outside Servic	ces	0.6	6.4	-	6.4
Travel In-State			28.9	15.0	-	15.0
Travel Out-Of-S	State		1.3	5.0	-	5.0
Aid To Organiz	ations & Individ	duals	-	-	-	-
Other Operatin	g Expenditures	3	1.3	2.5	-	2.5
Capital Equipm	nent		-	-	-	-
Non-Capital Eq	luipment		-	1.5	-	1.5
Cost Allocation	& Indirect Cos	sts	18.3	52.4	-	52.4
Transfers-Out			-	-	-	-
	Expenditu	re Categories Total:	91.1	223.3	•	223.3
Date Printed	8/30/2023 8:4	2:47 AM	PBUIndividual		dollars are presented in	

8/30/2023 8:43:47 AM

PBU Individual

Agency:		Department of Enviro	nmental Quality			
			FY 2023 Actuals	FY 2024 Expenditure Plan	FY 2025 Funding Issue	FY 2025 Total Request
Program: E	VA-2-0	Air Quality				
Sub Program: EV	VA-2-2	Facility Emissions Co	ontrol			
Fund: E	/2226	Air Quality Fund				
	Air	Quality Fund Total:	91.1	223.3		223.3
Fund: EV	/2328	Permit Administration	n Fund			
Appropriated						
Personal Services		_	1,742.5	2,109.7	-	2,109.7
Employee Related E	xpenditur	res	666.4	792.8	-	792.8
Subtotal Personal	Services	and ERE	2,408.9	2,902.5	-	2,902.5
Professional & Outsi	de Servic	xes	51.3	208.0	-	208.0
Travel In-State			81.3	70.3	-	70.3
Travel Out-Of-State			7.3	19.0	-	19.0
Aid To Organizations	s & Individ	duals	-	-	-	-
Other Operating Exp	enditures	3	55.8	794.0	-	794.0
Capital Equipment			-	-	-	-
Non-Capital Equipm	ent		2.2	-	-	-
Cost Allocation & Inc	direct Cos	sts	1,084.0	1,088.5	-	1,088.5
Transfers-Out			-	-	-	-
E	xpenditu	re Categories Total:	3,690.9	5,082.3	-	5,082.3
Permi	it Admini	stration Fund Total:	3,690.9	5,082.3	-	5,082.3
Sub Pro	gram Tot	tal for Select Funds:	3,943.9	5,647.5	<u> </u>	5,647.5
Sub Program: EV	VA-2-3	Air Improvement Plan	ning			
Fund: EV	/2000	Federal Grants Fund				
Non-Appropriat	ed					
Personal Services			683.6	866.8	-	866.8
Employee Related E	xpenditur	res	231.3	266.4	-	266.4
Subtotal Personal	-		914.9	1,133.2		1,133.2

Agency: Department of Enviro	nmental Quality			
	FY 2023 Actuals	FY 2024 Expenditure Plan	FY 2025 Funding Issue	FY 2025 Total Request
Program: EVA-2-0 Air Quality				
Sub Program: EVA-2-3 Air Improvement Plan	ining			
Fund: EV2000 Federal Grants Fund				
Professional & Outside Services	-	33.8	-	33.8
Travel In-State	0.0	-	-	-
Travel Out-Of-State	0.5	-	-	-
Aid To Organizations & Individuals	117.7	-	-	-
Other Operating Expenditures	-	-	-	-
Capital Equipment	-	-	-	-
Non-Capital Equipment	-	1.5	-	1.5
Cost Allocation & Indirect Costs	411.7	426.5	-	426.5
Transfers-Out	-	-	-	-
Expenditure Categories Total:	1,444.8	1,595.0	-	1,595.0
Federal Grants Fund Total:	1,444.8	1,595.0	-	1,595.0
Fund: EV2226 Air Quality Fund				
Appropriated				
Personal Services	847.5	1,038.9	370.5	1,409.4
Employee Related Expenditures	298.6	328.2	144.5	472.7
Subtotal Personal Services and ERE	1,146.1	1,367.1	515.0	1,882.1
Professional & Outside Services	91.3	92.0	-	92.0
Travel In-State	1.2	2.8	38.0	40.8
Travel Out-Of-State	7.0	10.5	-	10.5
Aid To Organizations & Individuals	29.2	408.2	-	408.2
Other Operating Expenditures	47.0	54.0	17.0	71.0
Capital Equipment	-	-	-	-
Non-Capital Equipment	-	-	-	-
Cost Allocation & Indirect Costs	515.8	512.3	190.5	702.8
Transfers-Out	-	-	-	-
Expenditure Categories Total:	1,837.6	2,446.9	760.5	3,207.4
Air Quality Fund Total:	1,837.6	2,446.9	760.5	3,207.4

8/30/2023 8:43:47 AM

Agency:		Department of Envir				
			FY 2023 Actuals	FY 2024 Expenditure Plan	FY 2025 Funding Issue	FY 2025 Total Request
Program:	EVA-2-0	Air Quality				
Sub Program:	EVA-2-3	Air Improvement Pla	nning			
Fund:	EV2226	Air Quality Fund				
Fund:	EV2328	Permit Administratio	on Fund			
Appropriated						
Personal Services	;		83.5	97.1	-	97.1
Employee Related	d Expenditu	res	28.3	32.1	-	32.1
Subtotal Persona	al Services	and ERE	111.8	129.2	-	129.2
Professional & Ou	itside Servio	ces	5.8	65.9	-	65.9
Travel In-State			-	-	-	-
Travel Out-Of-Sta	te		-	-	-	-
Aid To Organizatio	ons & Indivi	duals	-	-	-	-
Other Operating E	Expenditures	6	10.7	32.0	-	32.0
Capital Equipmen	t		-	-	-	-
Non-Capital Equip	oment		-	-	-	-
Cost Allocation &	Indirect Cos	sts	50.3	52.4	-	52.4
Transfers-Out			-	-	-	-
	Expenditu	re Categories Total:	178.6	279.5	-	279.5
Per	mit Admini	istration Fund Total:	178.6	279.5	<u> </u>	279.
Sub P	rogram To	tal for Select Funds:	3,461.0	4,321.4	760.5	5,081.9
Sub Program:	EVA-2-4	Oil & Gas				
Fund:	EV2000	Federal Grants Fund	I			
Non-Appropri	ated					
Personal Services	5		182.0	462.5	-	462.5
Employee Related Expenditures		50.0	177.9	-	177.9	
Subtotal Personal Services and ERE		232.1	640.4	-	640.4	
Professional & Ou	itside Servio	ces	897.2	9,520.2	-	9,520.2
Travel In-State			57.0	20.0	-	20.0
Travel Out-Of-Sta	te		0.6	4.5	-	4.5

Agency: Department	of Environmental Quality			
	FY 2023 Actuals	FY 2024 Expenditure Plan	FY 2025 Funding Issue	FY 2025 Total Request
Program: EVA-2-0 Air Quality				
Sub Program: EVA-2-4 Oil & Gas				
Fund: EV2000 Federal Grar	nts Fund			
Aid To Organizations & Individuals	235.9	653.7	-	653.7
Other Operating Expenditures	3.2	5.9	-	5.9
Capital Equipment	-	-	-	-
Non-Capital Equipment	8.4	-	-	-
Cost Allocation & Indirect Costs	104.4	75.3	-	75.3
Transfers-Out	-	-	-	-
Expenditure Categories 1	Fotal: 1,538.7	10,920.0	-	10,920.0
Federal Grants Fund 1	Total: 1,538.7	10,920.0	-	10,920.0
Fund: EV2328 Permit Admi	nistration Fund			
Appropriated				
Personal Services	61.2	93.3	-	93.3
Employee Related Expenditures	13.2	45.5	-	45.5
Subtotal Personal Services and ERE	74.4	138.8	-	138.8
Professional & Outside Services	43.5	16.4	-	16.4
Travel In-State	0.6	1.0	-	1.0
Travel Out-Of-State	3.5	6.0	-	6.0
Aid To Organizations & Individuals	-	-	-	-
Other Operating Expenditures	25.3	31.4	-	31.4
Capital Equipment	-	-	-	-
Non-Capital Equipment	-	1.0	-	1.0
Cost Allocation & Indirect Costs	33.5	52.5	-	52.5
Transfers-Out	-	-	-	-
Expenditure Categories 1	Fotal: 180.8	247.1		247.1

Agency:		Department of Enviror	-	EV 0004		
			FY 2023 Actuals	FY 2024 Expenditure Plan	FY 2025 Funding Issue	FY 2025 Total Request
Program:	EVA-2-0	Air Quality				
Sub Program: I	EVA-2-5	Vehicle Emissions Co	ntrol			
Fund: I	EV2000	Federal Grants Fund				
Non-Appropria	ated					
Personal Services			-	6.5	-	6.5
Employee Related	Expenditu	res	-	2.5	-	2.5
Subtotal Persona	l Services	and ERE	-	9.0	-	9.0
Professional & Out	side Servi	ces	-	-	-	-
Travel In-State			-	-	-	-
Travel Out-Of-State	e		-	-	-	-
Aid To Organizatio	ns & Indivi	duals	-	-	-	-
Other Operating Ex	kpenditure	S	-	-	-	-
Capital Equipment			-	-	-	-
Non-Capital Equip	ment		-	-	-	-
Cost Allocation & I	ndirect Co	sts	-	3.4	-	3.4
Transfers-Out			-	-	-	-
	Expenditu	re Categories Total:	-	12.4	-	12.4
	Federa	I Grants Fund Total:	-	12.4	<u> </u>	12.4
Fund: I	EV2082	DEQ Emissions Inspec	ction Fund			
Appropriated						
Personal Services			1,259.2	1,337.6	_	1,337.6
Employee Related	Expenditu	res	501.1	554.0	-	554.0
Subtotal Persona	-		1,760.4	1,891.6		1,891.6
Professional & Out		·	440.4	463.0	-	463.0
Travel In-State			24.6	2.0	-	2.0
Travel Out-Of-State	е		3.2	12.0	-	12.0
Aid To Organizatio	ns & Indivi	duals	1,234.6	358.4	-	358.4
Other Operating Ex	kpenditure	S	34.7	21.7	-	21.7
Capital Equipment			-	-	-	-
Non-Capital Equip	ment		0.7	1.0	-	1.0
Cost Allocation & I	ndirect Co	sts	792.2	732.3	1,310.0	2,042.3

		FY 2023 Actuals	FY 2024 Expenditure Plan	FY 2025 Funding Issue	FY 2025 Total Request
Program:	EVA-2-0 Air Quality				
Fund:	EV2082 DEQ Emissions Inspe	ction Fund			
Transfers-Out		-	-	-	-
	Expenditure Categories Total:	4,290.5	3,482.0	1,310.0	4,792.0
DEQ	Emissions Inspection Fund Total:	4,290.5	3,482.0	1,310.0	4,792.0
Fund:	EV2226 Air Quality Fund				
Appropriat	ed				
Personal Servi	ices	-	-	-	-
Employee Rela	ated Expenditures	-	-	-	-
Subtotal Pers	onal Services and ERE	-	-	-	-
Professional &	Outside Services	25.5	-	2,710.3	2,710.3
Travel In-State	2	-	-	-	-
Travel Out-Of-	State	-	-	-	-
Aid To Organiz	zations & Individuals	9.3	20.0	443.6	463.6
Other Operatir	ng Expenditures	0.1	0.1	-	0.1
Capital Equipn	nent	-	-	-	-
Non-Capital E	quipment	-	-	-	-
Cost Allocation	n & Indirect Costs	-	-	189.7	189.7
Transfers-Out		-	-	-	-
	Expenditure Categories Total:	34.9	20.1	3,343.6	3,363.7
	Air Quality Fund Total:	34.9	20.1	3,343.6	3,363.7
Fund:	EV2365 Voluntary Vehicle Rep	air & Retrofit Pr	ogram Fund		
Non-Appro	<u>·</u> ·		-		
Personal Servi	ces	-	-	-	-

Subtotal Personal Services and ERE	-	-	-	-
Professional & Outside Services	2,714.5	1,524.5	-	1,524.5
Travel In-State	-	-	-	-
Travel Out-Of-State	-	-	-	-

Agency: Department of En		Department of Enviror	nmental Quality			
			FY 2023 Actuals	FY 2024 Expenditure Plan	FY 2025 Funding Issue	FY 2025 Total Request
Program:	EVA-2-0	Air Quality				
Fund:	EV2365	Voluntary Vehicle Rep	air & Retrofit Pro	ogram Fund		
Aid To Organiz	ations & Indivi	iduals	-	-	-	-
Other Operatin	g Expenditure	s	-	-	-	-
Capital Equipm	nent		-	-	-	-
Non-Capital Ec	quipment		-	-	-	-
Cost Allocation	& Indirect Co	sts	-	106.7	-	106.7
Transfers-Out			-	-	-	-
	Expenditu	ure Categories Total:	2,714.5	1,631.2	-	1,631.2
v		cle Repair & Retrofit Program Fund Total:	2,714.5	1,631.2	-	1,631.2
Sul	b Program To	tal for Select Funds:	7,039.8	5,145.7	4,653.6	9,799.3

Sub Program: EVA-2-6 SLI Emissions Control Contractor Payments

		n	~	
г	u		u	

EV2082 DEQ Emissions Inspection Fund

Appropriated

Personal Services	-	-	-	-
Employee Related Expenditures	-	-	-	-
Subtotal Personal Services and ERE	-	-	-	-
Professional & Outside Services	22,947.9	23,426.0	-	23,426.0
Travel In-State	-	-	-	-
Travel Out-Of-State	-	-	-	-
Aid To Organizations & Individuals	-	1,153.7	-	1,153.7
Other Operating Expenditures	-	-	-	-
Capital Equipment	-	-	-	-
Non-Capital Equipment	-	-	-	-
Cost Allocation & Indirect Costs	-	1,639.8	-	1,639.8
Transfers-Out	-	-	-	-
Expenditure Categories Total:	22,947.9	26,219.5	-	26,219.5
DEQ Emissions Inspection Fund Total:	22,947.9	26,219.5	-	26,219.5

Agency:		Department of Environmental Quality					
Program:	EVA-2-0	Air Quality	FY 2023 Actuals	FY 2024 Expenditure Plan	FY 2025 Funding Issue	FY 2025 Total Request	
Sub Program	n: EVA-2-6	SLI Emissions Contro	I Contractor Pay	ments			
Sul	b Program To	tal for Select Funds:	22,947.9	26,219.5		26,219.5	

Agency:		Department of Environ	mental Quality			
			FY 2023 Actuals	FY 2024 Expenditure Plan	FY 2025 Funding Issue	FY 2025 Total Request
Program:	EVA-3-0	Waste Programs				
Fund:	AA1000	General Fund				
Appropriate	d					
Personal Servic	es		-	-	683.2	683.2
Employee Relat	ed Expenditu	Ires	-	-	233.9	233.9
Subtotal Perso	-			-	917.1	917.1
Professional & C	Dutside Servi	ces	-	-	107.7	107.7
Travel In-State			-	-	6.8	6.8
Travel Out-Of-S	tate		-	-	4.8	4.8
Aid To Organiza	itions & Indivi	iduals	-	-	-	-
Other Operating	Expenditure	s	-	-	27.4	27.4
Capital Equipme	ent		-	-	-	-
Non-Capital Equ	uipment		-	-	-	-
Cost Allocation	& Indirect Co	sts	-	-	41.6	41.6
Transfers-Out			-	15,000.0	1,400.0	16,400.0
	Expenditu	ure Categories Total:	-	15,000.0	2,505.4	17,505.4
		General Fund Total:	-	15,000.0	2,505.4	17,505.4
Fund:	EV2000	Federal Grants Fund				
Non-Approp	oriated					
Personal Service			1,703.5	2,835.2	-	2,835.2
Employee Relat	ed Expenditu	ires	635.0	1,130.8	-	1,130.8
Subtotal Perso	nal Services	and ERE	2,338.5	3,966.0	-	3,966.0
Professional & C	Dutside Servi	ces	2,526.9	5,791.5	-	5,791.5
Travel In-State			14.1	30.6	-	30.6
Travel Out-Of-S	tate		18.5	58.1	-	58.1
Aid To Organiza	itions & Indivi	iduals	156.3	210.1	-	210.1
Other Operating	Expenditure	s	9.9	25.6	-	25.6
Capital Equipme	ent		-	-	-	-
Non-Capital Equ	uipment		-	-	-	-
Cost Allocation	& Indirect Co	sts	1,052.3	1,728.2	-	1,728.2
Transfers-Out			165.8	168.0	-	168.0

Agency:		Department of Envir	onmental Quality			
			FY 2023 Actuals	FY 2024 Expenditure Plan	FY 2025 Funding Issue	FY 2025 Total Request
Program: I	EVA-3-0	Waste Programs				
Fund: I	EV2000	Federal Grants Fund	1			
	Expenditu	re Categories Total:	6,282.3	11,978.1	-	11,978.1
	Federa	I Grants Fund Total:	6,282.3	11,978.1	-	11,978.1
Fund:	EV2178	Hazardous Waste Ma	anagement Fund			
Appropriated						
Personal Services			445.1	493.3	70.5	563.8
Employee Related		res	177.1	198.4	28.5	226.9
Subtotal Persona	-		622.2	691.7	99.0	790.7
Professional & Out	tside Servio	ces	179.2	373.4	55.4	428.8
Travel In-State			14.4	3.0	0.4	3.4
Travel Out-Of-Stat	e		1.4	5.1	0.8	5.9
Aid To Organizatio	ons & Indivi	duals	-	-	-	-
Other Operating Ex			89.0	19.4	2.9	22.3
Capital Equipment			-	-	-	-
Non-Capital Equip			1.5	-	-	-
Cost Allocation & I	ndirect Cos	sts	147.4	184.5	26.1	210.6
Transfers-Out			82.9	-	-	-
	Expenditu	re Categories Total:	1,137.9	1,277.1	184.6	1,461.7
Hazardous W	/aste Mana	agement Fund Total:	1,137.9	1,277.1	184.6	1,461.7
Fund:	EV2221	Water Quality Assur	ance Revolving Fi	Ind		
Non-Appropria			<u> </u>	-		
Personal Services			2,169.5	2,210.6	-	2,210.6
Employee Related Expenditures		760.6	733.9	-	733.9	
Subtotal Persona			2,930.1	2,944.5	-	2,944.5
Professional & Out		—	9,273.6	11,249.3	-	11,249.3
Travel In-State			14.5	10.8	-	10.8
Travel Out-Of-State	e		2.9	4.7	-	4.7
Aid To Organizatio	ons & Indivi	duals	-	-	-	
Other Operating Ex			38.2	29.4	-	29.4
-						

Date Printed: 8/30/2023 8:43:47 AM

Agency: Dep

Department of Environmental Quality

	FY 2023 Actuals	FY 2024 Expenditure Plan	FY 2025 Funding Issue	FY 2025 Total Request
Program: EVA-3-0 Waste Programs				
Fund: EV2221 Water Quality Assura	nce Revolving Fu	und		
Capital Equipment	414.3	-	-	-
Non-Capital Equipment	0.9	1.5	-	1.5
Cost Allocation & Indirect Costs	1,318.5	1,876.9	-	1,876.9
Transfers-Out	140.0	140.0	-	140.0
Expenditure Categories Total:	14,133.0	16,257.1	-	16,257.1
Water Quality Assurance Revolving Fund Total:	14,133.0	16,257.1		16,257.1
Fund: EV2226 Air Quality Fund				
Appropriated				
Personal Services	54.9	93.0	-	93.0
Employee Related Expenditures	17.4	31.1	-	31.1
Subtotal Personal Services and ERE	72.3	124.1	-	124.1
Professional & Outside Services	3.6	-	-	-
Travel In-State	-	-	-	-
Travel Out-Of-State	-	-	-	-
Aid To Organizations & Individuals	-	-	-	-
Other Operating Expenditures	0.2	0.3	-	0.3
Capital Equipment	-	-	-	-
Non-Capital Equipment	-	-	-	-
Cost Allocation & Indirect Costs Transfers-Out	32.5	45.9	-	45.9
Expenditure Categories Total:	108.6	170.3	-	170.3
Air Quality Fund Total:	108.6	170.3	-	170.3
Fund: EV2271 Underground Storage	a Tank Revolving	Fund		
Non-Appropriated				
Personal Services	3,221.0	4,069.0	-	4,069.0
Employee Related Expenditures	1,252.4	1,592.4	-	1,592.4

Department of Environmental Quality

Revolving 4,473.4 7,800.8 83.3 2.5 15,997.9 75.4 - 4.3 2,145.7 - 30,583.4	5,661.4 9,412.3 14.0 1.7 21,600.0 109.2 - 6.2 3,076.0 2.0		5,661.4 9,412.3 14.0 1.7 21,600.0 109.2 - 6.2 3,076.0 2.0
4,473.4 7,800.8 83.3 2.5 15,997.9 75.4 - 4.3 2,145.7 -	5,661.4 9,412.3 14.0 1.7 21,600.0 109.2 - 6.2 3,076.0 2.0	- - - - - - - - - - - - -	9,412.3 14.0 1.7 21,600.0 109.2 - 6.2 3,076.0
7,800.8 83.3 2.5 15,997.9 75.4 - 4.3 2,145.7 -	9,412.3 14.0 1.7 21,600.0 109.2 - 6.2 3,076.0 2.0	- - - - - - - - - - -	9,412.3 14.0 1.7 21,600.0 109.2 - 6.2 3,076.0
83.3 2.5 15,997.9 75.4 - 4.3 2,145.7 -	14.0 1.7 21,600.0 109.2 - 6.2 3,076.0 2.0	- - - - - - - -	14.0 1.7 21,600.0 109.2 - 6.2 3,076.0
2.5 15,997.9 75.4 - 4.3 2,145.7 -	1.7 21,600.0 109.2 - 6.2 3,076.0 2.0	- - - - - -	1.7 21,600.0 109.2 - 6.2 3,076.0
15,997.9 75.4 - 4.3 2,145.7 -	21,600.0 109.2 - 6.2 3,076.0 2.0	- - - - -	21,600.0 109.2 - 6.2 3,076.0
75.4 - 4.3 2,145.7 -	109.2 - 6.2 3,076.0 2.0	- - - -	109.2 - 6.2 3,076.0
- 4.3 2,145.7 -	- 6.2 3,076.0 2.0	- - -	- 6.2 3,076.0
2,145.7 -	3,076.0 2.0	- - -	3,076.0
2,145.7 -	3,076.0 2.0	- -	3,076.0
-	2.0	-	
- 30,583.4		-	2.0
30,583.4			
	39,882.8	-	39,882.8
30,583.4	39,882.8		39,882.8
559.4	1,227.9	(1,050.3)	177.6
231.7	503.9	(409.6)	94.3
791.1	1,731.8	(1,459.9)	271.9
18.7	45.8	-	45.8
0.1	0.3	-	0.3
-	-	-	-
-	1,000.0	2,000.0	3,000.0
0.3	869.6	-	869.6
-	-	-	-
-	-	-	-
356.0	644.0	(540.1)	103.9
1,000.0	-	-	-
2,166.3	4,291.5	-	4,291.5
2,166.3	4,291.5	0.0	4,291.5
	30,583.4 5559.4 231.7 791.1 18.7 0.1 - 0.3 - 356.0 1,000.0 2,166.3	30,583.4 39,882.8 30,583.4 39,882.8 559.4 1,227.9 231.7 503.9 791.1 1,731.8 18.7 45.8 0.1 0.3 - 1,000.0 0.3 869.6 - - 356.0 644.0 1,000.0 - 2,166.3 4,291.5	30,583.4 39,882.8 - 559.4 1,227.9 (1,050.3) 231.7 503.9 (409.6) 791.1 1,731.8 (1,459.9) 18.7 45.8 - 0.1 0.3 - - - - 1,000.0 2,000.0 - 0.3 869.6 - - - - 356.0 644.0 (540.1) 1,000.0 - - 2,166.3 4,291.5 -

Agency:

PBU Individual

Agency:		Department of Environ	mental Quality			
			FY 2023 Actuals	FY 2024 Expenditure Plan	FY 2025 Funding Issue	FY 2025 Total Request
Program: E	VA-3-0	Waste Programs				
Fund: E	V2289	Recycling Fund				
Fund: E	V2328	Permit Administration	Fund			
Appropriated						
Personal Services			42.9	65.2	-	65.2
Employee Related E	Expenditu	ires	13.4	21.7	-	21.7
Subtotal Personal	-		56.3	86.9	-	86.9
Professional & Outs	ide Servi	ces	-	-	-	-
Travel In-State			-	-	-	-
Travel Out-Of-State			-	-	-	-
Aid To Organizations & Individuals		iduals	-	-	-	-
Other Operating Exp	penditure	S	-	-	-	-
Capital Equipment			-	-	-	-
Non-Capital Equipm	nent		-	-	-	-
Cost Allocation & In	direct Co	sts	25.3	32.2	-	32.2
Transfers-Out			-	-	-	-
E	Expenditu	ure Categories Total:	81.6	119.1	-	119.1
Perm	it Admin	istration Fund Total:	81.6	119.1	-	119.1
Fund: E	V2500	IGA and ISA Fund				
Non-Appropria	ted					
Personal Services			-	-	-	-
Employee Related E	Expenditu	res	-	-	-	-
Subtotal Personal	Services	and ERE	-	-	-	-
Professional & Outs	ide Servi	ces	331.7	975.4	-	975.4
Travel In-State			-	-	-	-
Travel Out-Of-State			-	-	-	-
Aid To Organization	is & Indivi	iduals	-	-	-	-
Other Operating Ex	penditure	s	-	-	-	-
Capital Equipment			-	-	-	-
Non-Capital Equipm	nent		-	-	-	-

Cost Allocation & Indirect Costs

_

-

68.3

68.3

			FY 2023 Actuals	FY 2024 Expenditure Plan	FY 2025 Funding Issue	FY 2025 Total Request
Program:	EVA-3-0	Waste Programs				
Fund:	EV2500	IGA and ISA Fund				
Transfers-Out			-	-	-	-
	Expenditu	re Categories Total:	331.7	1,043.7	-	1,043.7
	IGA a	and ISA Fund Total:	331.7	1,043.7	-	1,043.
Fund:	EV2563	Institutional & Enginee	ering Control Fu	nd		
Non-Appro	priated					
Personal Servi	ces	_	7.3	-	-	-
Employee Rela	ated Expenditur	es	2.9	-	-	-
Subtotal Pers	onal Services	and ERE	10.2	-	-	
Professional &	Outside Servic	es	-	-	-	-
Travel In-State	;		-	-	-	-
Travel Out-Of-	State		-	-	-	-
Aid To Organiz	zations & Individ	luals	-	-	-	-
Other Operatin	ng Expenditures		-	-	-	-
Capital Equipm	nent		-	-	-	-
Non-Capital Ec	quipment		-	-	-	-
Cost Allocatior	n & Indirect Cos	ts	4.6	-	-	-
Transfers-Out			-	-	-	-
	Expenditu	re Categories Total:	14.9	-	-	
Institut	tional & Engine	eering Control Fund Total:	14.9	-	-	
Fund:	EV2564	Voluntary Remediation	n Fund			
Non-Appro	priated					
Personal Servi			123.6	122.4	-	122.4
Employee Rela	ated Expenditur	es	48.3	52.6		52.6
Subtotal Pers	onal Services	and ERE	171.8	175.0	-	175.0
Professional &	Outside Servic	es	130.0	115.0	-	115.0
Travel In-State	•		0.3	0.5	-	0.5

Agency: D

Department of Environmental Quality

			FY 2023 Actuals	FY 2024 Expenditure Plan	FY 2025 Funding Issue	FY 2025 Total Request
Program:	EVA-3-0	Waste Programs				
Fund:	EV2564	Voluntary Remediation	n Fund			
Travel Out-Of-S	State		-	-	-	-
Aid To Organiz	ations & Indivi	duals	-	-	-	-
Other Operatin	g Expenditure	S	-	-	-	-
Capital Equipm	nent		-	-	-	-
Non-Capital Ec	quipment		-	-	-	-
Cost Allocation	a & Indirect Cost	sts	77.3	72.8	-	72.8
Transfers-Out			-	-	-	-
	Expenditu	ire Categories Total:	379.4	363.3	-	363.3
v	oluntary Rem	ediation Fund Total:	379.4	363.3	-	363.3

Fund: EV3006 Specific Site Judgr	nent Fund					
Non-Appropriated						
Personal Services	-	-	-	-		
Employee Related Expenditures	-	-	-	-		
Subtotal Personal Services and ERE	-	-	-	-		
Professional & Outside Services	0.2	-	-	-		
Travel In-State	-	-	-	-		
Travel Out-Of-State	-	-	-	-		
Aid To Organizations & Individuals	-	-	-	-		
Other Operating Expenditures	-	-	-	-		
Capital Equipment	-	-	-	-		
Non-Capital Equipment	-	-	-	-		
Cost Allocation & Indirect Costs	-	-	-	-		
Transfers-Out	-	-	-	-		
Expenditure Categories Total:	0.2	-	-	-		
Specific Site Judgment Fund Total:	0.2	•	-	-		
Fund: EV3031 Emergency Response Fund						
Appropriated						

Agency:

Department of Environmental Quality

			FY 2023 Actuals	FY 2024 Expenditure Plan	FY 2025 Funding Issue	FY 2025 Total Request
Program:	EVA-3-0	Waste Programs				
Fund:	EV3031	Emergency Response	Fund			
Personal Services			-	-	-	-
Employee Rela	ated Expenditu	res	-	-	-	-
Subtotal Pers	onal Services	and ERE	-	-	-	-
Professional & Outside Services		ces	39.7	-	-	-
Travel In-State			-	-	-	-
Travel Out-Of-State			-	-	-	-
Aid To Organiz	zations & Indivi	duals	(0.0)	-	-	-
Other Operatin	ig Expenditure	s	436.0	132.8	142.2	275.0
Capital Equipm	nent		-	-	-	-
Non-Capital Ec	quipment		-	-	-	-
Cost Allocation	n & Indirect Co	sts	-	-	-	-
Transfers-Out			-	-	-	-
	Expenditu	ire Categories Total:	475.7	132.8	142.2	275.0
	Emergency R	esponse Fund Total:	475.7	132.8	142.2	275.0

Fund: EV3110 Solid Waste Fee Fund

Appropriated

Appropriated				
Personal Services	636.9	503.6	-	503.6
Employee Related Expenditures	231.1	172.4	-	172.4
Subtotal Personal Services and ERE	868.0	676.0	-	676.0
Professional & Outside Services	58.0	79.4	-	79.4
Travel In-State	33.9	5.0	-	5.0
Travel Out-Of-State	0.1	3.6	-	3.6
Aid To Organizations & Individuals	-	-	-	-
Other Operating Expenditures	17.9	1,415.1	-	1,415.1
Capital Equipment	-	-	-	-
Non-Capital Equipment	1.5	-	-	-
Cost Allocation & Indirect Costs	390.6	30.7	-	30.7
Transfers-Out	-	-	-	-
Expenditure Categories Total:	1,370.0	2,209.8	•	2,209.8

Agency: Department of Environmental Quality						
			FY 2023 Actuals	FY 2024 Expenditure Plan	FY 2025 Funding Issue	FY 2025 Total Request
Program:	EVA-3-0	Waste Programs				
Fund:	EV3110	Solid Waste Fee Fund				
	Solid W	aste Fee Fund Total:	1,370.0	2,209.8	-	2,209.8
Fund:	EV4100	Water Quality Fee Fun	d			
Appropriate	əd					
Personal Servic	ces		11.4	94.6	-	94.6
Employee Relat	ted Expenditu	res	4.0	33.8	-	33.8
Subtotal Perso	-		15.5	128.4	-	128.4
Professional &	Outside Servi	ces	3.6			
Travel In-State			-	-	-	-
Travel Out-Of-S	State		-	-	-	-
Aid To Organizations & Individuals		duals	-	-	-	-
Other Operating	g Expenditure	s	0.2	0.3	-	0.3
Capital Equipme	ent		-	-	-	-
Non-Capital Eq			-	-	-	-
Cost Allocation	& Indirect Cos	sts	7.0	47.5	-	47.5
Transfers-Out			-	-	-	-
	Expenditu	are Categories Total:	26.3	176.2		176.2
	Water Qua	ality Fee Fund Total:	26.3	176.2	-	176.2
Fund:	EV9000	Indirect Cost Recovery	/ Fund			
Appropriate						
Personal Servic			11.4	38.9		38.9
Employee Relat		res	4.0	30.9 13.9	-	30.9 13.9
Subtotal Perso	-		15.5	52.8		52.8
Professional & (3.6	-		
Travel In-State			-	-	-	-
	State		-	-	-	-
Travel Out-Of-S						
	ations & Indivi	iduals	-	-	-	-
Travel Out-Of-S Aid To Organiza Other Operating			- 0.2	- 0.3	-	- 0.3

Department of Environmental Quality

			FY 2023 Actuals	FY 2024 Expenditure Plan	FY 2025 Funding Issue	FY 2025 Total Request
Program:	EVA-3-0	Waste Programs				
Fund:	EV9000	Indirect Cost Recovery	y Fund			
Non-Capital Ec	quipment		-	-	-	-
Cost Allocation	& Indirect Co	sts	-	-	-	-
Transfers-Out			-	-	-	-
	Expenditu	ure Categories Total:	19.3	53.1	-	53.1
Ir	ndirect Cost R	Recovery Fund Total:	19.3	53.1	-	53.1
	Program To	tal for Select Funds:	57,110.6	92,954.9	2,832.2	95,787.1
Sub Program	n: EVA-3-1	Solid Waste				
Fund:	AA1000	General Fund				
Appropriat	ed					
Personal Servi			-	-	683.2	683.2
Employee Rela		Ires	-	-	233.9	233.9
Subtotal Pers	-			-	917.1	917.1
Professional &	Outside Servi	ces	-	-	107.7	107.7
Travel In-State			-	-	6.8	6.8
Travel Out-Of-	State		-	-	4.8	4.8
Aid To Organiz	ations & Indivi	iduals	-	-	-	-
Other Operatin	g Expenditure	s	-	-	27.4	27.4
Capital Equipm	nent		-	-	-	-
Non-Capital Ec	quipment		-	-	-	-
Cost Allocation	& Indirect Co	sts	-	-	41.6	41.6
Transfers-Out			-	-	-	-
	Expenditu	ure Categories Total:	-	-	1,105.4	1,105.4
		General Fund Total:	-	•	1,105.4	1,105.4
Fund:	EV2000	Federal Grants Fund				
		i ouorar Oranto i unu				

Agency:

Agency:	Agency: Department		partment of Environmental Quality						
			FY 2023 Actuals	FY 2024 Expenditure Plan	FY 2025 Funding Issue	FY 2025 Total Request			
Program:	EVA-3-0	Waste Programs							
Sub Program:	EVA-3-1	Solid Waste							
Fund:	EV2000	Federal Grants Fund							
Personal Service	s		1.7	161.8	-	161.8			
Employee Related Expenditures		0.8	63.7	-	63.7				
Subtotal Person	al Services	and ERE	2.5	225.5	-	225.5			
Professional & O	utside Servi	ces	-	-	-	-			
Travel In-State			-	-	-	-			
Travel Out-Of-Sta	ate		-	-	-	-			
Aid To Organizat	ions & Indivi	duals	-	-	-	-			
Other Operating	Expenditure	S	-	-	-	-			
Capital Equipme	nt		-	-	-	-			
Non-Capital Equi	pment		-	-	-	-			
Cost Allocation &	Indirect Co	sts	1.1	83.4	-	83.4			
Transfers-Out			-	-	-	-			
	Expenditu	ire Categories Total:	3.6	308.9	-	308.9			
	Federa	Il Grants Fund Total:	3.6	308.9	-	308.9			

Fund:

EV2271 Underground Storage Tank Revolving Fund

Non-Appropriated				
Personal Services	-	-	-	
Employee Related Expenditures	-	-	-	
Subtotal Personal Services and ERE	-	-	-	
Professional & Outside Services	-	-	-	
Travel In-State	-	-	-	
Travel Out-Of-State	-	-	-	
Aid To Organizations & Individuals	-	-	-	
Other Operating Expenditures	-	-	-	
Capital Equipment	-	-	-	
Non-Capital Equipment	-	-	-	
Cost Allocation & Indirect Costs	-	225.0	-	
Transfers-Out	-	-	-	

Agency:	Department of Enviror	nmental Quality			
		FY 2023 Actuals	FY 2024 Expenditure Plan	FY 2025 Funding Issue	FY 2025 Total Request
Program: EVA-3-0	Waste Programs				
Sub Program: EVA-3-1	Solid Waste				
Fund: EV2271	Underground Storage	Tank Revolving	Fund		
Expend	ture Categories Total:	-	225.0	-	225.0
Underground Storage	Tank Revolving Fund Total:	-	225.0		225.0
Fund: EV2289	Recycling Fund				
Appropriated					
Personal Services		559.4	1,227.9	(1,050.3)	177.6
Employee Related Expendi	tures	231.7	503.9	(409.6)	94.3
Subtotal Personal Service	es and ERE	791.1	1,731.8	(1,459.9)	271.9
Professional & Outside Ser	vices	18.7	45.8	-	45.8
Travel In-State		0.1	0.3	-	0.3
Travel Out-Of-State		-	-	-	-
Aid To Organizations & Ind	ividuals	-	1,000.0	2,000.0	3,000.0
Other Operating Expenditu	res	0.3	869.6	-	869.6
Capital Equipment		-	-	-	-
Non-Capital Equipment		-	-	-	-
Cost Allocation & Indirect C	Costs	356.0	644.0	(540.1)	103.9
Transfers-Out		1,000.0	-	-	-
Expend	ture Categories Total:	2,166.3	4,291.5	-	4,291.5
	Recycling Fund Total:	2,166.3	4,291.5	0.0	4,291.5
Fund: EV3110	Solid Waste Fee Fund				
Appropriated					
Personal Services		636.9	503.6	-	503.6
Employee Related Expendi	tures	231.1	172.4	-	172.4
Subtotal Personal Service		868.0	676.0	-	676.0
Professional & Outside Ser		58.0	79.4	-	79.4
Travel In-State		33.9	5.0	-	5.0

Program: EVA-3-0 Waste Programs Sub Program: EVA-3-1 Solid Waste Fund: EV3110 Solid Waste Fee Fund Travel Out-Of-State Aid To Organizations & Individuals Other Operating Expenditures	0.1			
Fund: EV3110 Solid Waste Fee Fund Travel Out-Of-State Aid To Organizations & Individuals				
Travel Out-Of-State Aid To Organizations & Individuals				
Aid To Organizations & Individuals	0.1			
		3.6	-	3.6
	-	_	-	
	17.9	1,415.1	-	1,415.
Capital Equipment	-	_	-	
Non-Capital Equipment	1.5	-	-	
Cost Allocation & Indirect Costs	390.6	30.7	-	30.7
Transfers-Out	-	-	-	
Expenditure Categories Total:	1,370.0	2,209.8	-	2,209.
Solid Waste Fee Fund Total:	1,370.0	2,209.8	-	2,209
Sub Program Total for Select Funds:	3,539.9	7,035.2	1,105.4	8,140
Fund: EV2000 Federal Grants Fund				
Non-Appropriated				
Personal Services	526.3	639.3	-	639.3
Employee Related Expenditures	208.5	255.9	-	255.9
Subtotal Personal Services and ERE	734.8	895.2	-	895.2
Professional & Outside Services	36.1	43.6	-	43.0
Travel In-State	-	1.6	-	1.0
Travel Out-Of-State	-	-	-	
Aid To Organizations & Individuals	-	-	-	
Other Operating Expenditures	-	1.5	-	1.
Capital Equipment	-	-	-	
Non-Capital Equipment	-	-	-	
Cost Allocation & Indirect Costs	330.6	334.3	-	334.3
Fransfers-Out	-	-	-	
Expenditure Categories Total:	1,101.5	1,276.2	-	1,276.2

286 of 555

Agency:	Department	of Environmental Quality			
		FY 2023 Actuals	FY 2024 Expenditure Plan	FY 2025 Funding Issue	FY 2025 Total Request
Program:	EVA-3-0 Waste Progr	rams			
Sub Program:	EVA-3-2 Hazardous V	Vaste			
Fund:	EV2000 Federal Gran	nts Fund			
	Federal Grants Fund 1	Fotal: 1,101.5	1,276.2		1,276.2
Fund:	EV2178 Hazardous V	Vaste Management Fund			
Appropriated	k				
Personal Service	es	408.0	475.0	70.5	545.5
Employee Relate	ed Expenditures	164.1	192.0	28.5	220.5
Subtotal Persor	al Services and ERE	572.1	667.0	99.0	766.0
Professional & O	utside Services	179.2	373.4	55.4	428.8
Travel In-State		14.4	3.0	0.4	3.4
Travel Out-Of-St	ate	1.4	5.1	0.8	5.9
Aid To Organizat	tions & Individuals	-	-	-	-
Other Operating	Expenditures	89.0	19.4	2.9	22.3
Capital Equipme	nt	-	-	-	-
Non-Capital Equ	ipment	1.5	-	-	-
Cost Allocation 8	Indirect Costs	124.8	175.4	26.1	201.5
Transfers-Out		82.9	-	-	-
	Expenditure Categories 1	Fotal: 1,065.3	1,243.3	184.6	1,427.9
Hazardous	Waste Management Fund 1	Total: 1,065.3	1,243.3	184.6	1,427.9
Fund:	EV2271 Underground	d Storage Tank Revolving	Fund		
Non-Approp	riated				
Personal Service		<u>-</u>	-	-	-
Employee Relate		<u>-</u>	-	-	-
	nal Services and ERE		-	-	-
Professional & O		59.6	-	-	
Travel In-State		0.1	-	-	-

Travel Out-Of-State

_

_

_

_

-

_

		FY 2023 Actuals	FY 2024 Expenditure	FY 2025	FY 2025
Program: EVA-3-0	Waste Programs	Actuals	Plan	Funding Issue	Total Request
Program. EVA-3-0					
Sub Program: EVA-3-2	Hazardous Waste				
Fund: EV2271	Underground Storage	Tank Revolving	Fund		
Other Operating Expenditures		21.1	-	-	-
Capital Equipment		-	-	-	-
Non-Capital Equipment		1.1	-	-	-
Cost Allocation & Indirect Cost	ts	132.6	97.5	-	97.5
Transfers-Out		-	-	-	-
Expenditur	e Categories Total:	214.5	97.5	-	97.5
Underground Storage Ta	ank Revolving Fund Total:	214.5	97.5	-	97.8
Sub Program Tota	al for Select Funds:	2,381.2	2,617.0	184.6	2,801.
Sub Program: EVA-3-3	Emergency Response				
Sub Program: EVA-3-3 Fund: EV2000	Emergency Response Federal Grants Fund				
Fund: EV2000		55.9	70.9		70.9
Fund: EV2000 Non-Appropriated	Federal Grants Fund		70.9 19.7		
Fund: EV2000 Non-Appropriated Personal Services	Federal Grants Fund	55.9			19.7
Fund: EV2000 Non-Appropriated Personal Services Employee Related Expenditure	Federal Grants Fund	55.9 15.5	19.7	- - - - - -	19.7
Fund: EV2000 Non-Appropriated Personal Services Employee Related Expenditure Subtotal Personal Services a	Federal Grants Fund	55.9 15.5 71.4	19.7		19.7
Fund: EV2000 Non-Appropriated Personal Services Employee Related Expenditure Subtotal Personal Services Professional & Outside Service	Federal Grants Fund	55.9 15.5 71.4 3.7	19.7	- - - - - - - - - -	19.7 90.6 -
Fund: EV2000 Non-Appropriated Personal Services Employee Related Expenditure Subtotal Personal Services a Professional & Outside Service Travel In-State	Federal Grants Fund	55.9 15.5 71.4 3.7 0.6	19.7 90.6		19.7 90.6 - - 23.7
Fund: EV2000 Non-Appropriated Personal Services Employee Related Expenditure Subtotal Personal Services Professional & Outside Service Travel In-State Travel Out-Of-State Aid To Organizations & Individ Other Operating Expenditures	Federal Grants Fund es and ERE es uals	55.9 15.5 71.4 3.7 0.6 6.4	19.7 90.6 - 23.7		19.7 90.6 - - 23.7 210.1
Fund: EV2000 Non-Appropriated Personal Services Employee Related Expenditure Subtotal Personal Services Professional & Outside Service Travel In-State Travel Out-Of-State Aid To Organizations & Individ Other Operating Expenditures Capital Equipment	Federal Grants Fund es and ERE es uals	55.9 15.5 71.4 3.7 0.6 6.4 156.3	19.7 90.6 - 23.7 210.1		19.7 90.6 - - 23.7 210.1
Fund: EV2000 Non-Appropriated Personal Services Employee Related Expenditures Subtotal Personal Services at Professional & Outside Services Travel In-State Travel Out-Of-State Aid To Organizations & Individ Other Operating Expenditures Capital Equipment Non-Capital Equipment	Federal Grants Fund es and ERE es luals	55.9 15.5 71.4 3.7 0.6 6.4 156.3 1.4 -	19.7 90.6 - 23.7 210.1 8.7 -		19.7 90.6 - 23.7 210.1 8.7 -
Fund: EV2000 Non-Appropriated Personal Services Employee Related Expenditure Subtotal Personal Services Professional & Outside Service Travel In-State Travel Out-Of-State Aid To Organizations & Individ Other Operating Expenditures Capital Equipment Non-Capital Equipment Cost Allocation & Indirect Cost	Federal Grants Fund es and ERE es luals	55.9 15.5 71.4 3.7 0.6 6.4 156.3 1.4 - - 32.1	19.7 90.6 - 23.7 210.1 8.7 - 33.5		19.7 90.6 - 23.7 210.1 8.7 - 33.5
Fund: EV2000 Non-Appropriated Personal Services Employee Related Expenditures Subtotal Personal Services at Professional & Outside Services Travel In-State Travel Out-Of-State Aid To Organizations & Individ Other Operating Expenditures Capital Equipment Non-Capital Equipment	Federal Grants Fund es and ERE es luals	55.9 15.5 71.4 3.7 0.6 6.4 156.3 1.4 -	19.7 90.6 - 23.7 210.1 8.7 -		70.9 19.7 90.6 - - 23.7 210.1 8.7 - - 33.5 168.0
Fund: EV2000 Non-Appropriated Personal Services Employee Related Expenditure Subtotal Personal Services Professional & Outside Service Travel In-State Travel Out-Of-State Aid To Organizations & Individ Other Operating Expenditures Capital Equipment Non-Capital Equipment Cost Allocation & Indirect Cost Transfers-Out	Federal Grants Fund es and ERE es luals	55.9 15.5 71.4 3.7 0.6 6.4 156.3 1.4 - - 32.1	19.7 90.6 - 23.7 210.1 8.7 - 33.5		19.7 90.6 - 23.7 210.1 8.7 - 33.5

Agency:		Department of Environ	mental Quality			
			FY 2023 Actuals	FY 2024 Expenditure Plan	FY 2025 Funding Issue	FY 2025 Total Request
Program: I	EVA-3-0	Waste Programs				
Sub Program: I	EVA-3-3	Emergency Response				
Fund: I	EV2000	Federal Grants Fund				
Fund: I	EV2178	Hazardous Waste Man	agement Fund			
Appropriated						
Personal Services			37.1	10.2		18.3
			13.0	18.3 6.4	-	6.4
Employee Related Subtotal Persona	-			24.7	-	24.7
Professional & Out						
Travel In-State			-	-	_	-
Travel Out-Of-State	e		-	-	_	-
Aid To Organizations & Individuals		-	-	_	-	
Other Operating Expenditures		-	-	-	-	
Capital Equipment	-		-	_	-	-
Non-Capital Equip			-	_	-	-
Cost Allocation & I		sts	22.5	9.1	-	9.1
Transfers-Out			-	-	-	-
	Expenditu	ure Categories Total:	72.6	33.8	-	33.8
Hazardous W	/aste Man	agement Fund Total:	72.6	33.8	-	33.8
Fund:	EV2221	Water Quality Assuran	ce Revolving Fu	Ind		
Non-Appropria	ated					
Personal Services			168.4	122.2	-	122.2
Employee Related		Ires	56.2	44.0	-	44.0
Subtotal Persona			224.6	166.2	-	166.2
Professional & Out	tside Servi	ces	11.4	-	-	-
Travel In-State			6.3	1.0	-	1.0
Travel Out-Of-Stat	e		0.1	-	-	-
Aid To Organizatio	ons & Indivi	iduals	-	-	-	-
Other Operating Ex			3.8	4.4	-	4.4
Capital Equipment			-	-	-	-

			FY 2023 Actuals	FY 2024 Expenditure Plan	FY 2025 Funding Issue	FY 2025 Total Request
Program:	EVA-3-0	Waste Programs				
Sub Program	: EVA-3-3	Emergency Response				
Fund:	EV2221	Water Quality Assuran	ce Revolving Fu	Ind		
Non-Capital Eq	uipment		-	-	-	-
Cost Allocation		ts	101.1	61.5	_	61.5
Transfers-Out			-	-	-	-
	Expenditu	re Categories Total:	347.4	233.1	-	233.1
Water Q	uality Assurar	nce Revolving Fund Total:	347.4	233.1		233.4
Fund:	EV2226	Air Quality Fund				
Appropriate	əd					
Personal Servic	ces		54.9	93.0	-	93.0
Employee Rela	ted Expenditur	es	17.4	31.1	-	31.1
Subtotal Perso	onal Services	and ERE	72.3	124.1	-	124.1
Professional &	Outside Servic	es	3.6	-	-	
	Outside Servic	es	3.6 -	-	-	-
Travel In-State		es	3.6 - -			
Travel In-State Travel Out-Of-S	State		3.6 - - -			
Travel In-State Travel Out-Of-S Aid To Organiza	State ations & Individ	duals	3.6 - - 0.2	- - - 0.3	- - - - -	
Travel In-State Travel Out-Of-S Aid To Organiza Other Operating	State ations & Indivic g Expenditures	duals	- -		- - - - - -	
Travel In-State Travel Out-Of-S Aid To Organiza Other Operating Capital Equipm	State ations & Indivic g Expenditures ent	duals	- -	- - - 0.3 -	- - - - - - - -	
Travel In-State Travel Out-Of-S Aid To Organiza Other Operating Capital Equipm Non-Capital Eq	State ations & Indivic g Expenditures ent uipment	duals	- -	- - - 0.3 - - 45.9	- - - - - - - - -	
Professional & Travel In-State Travel Out-Of-S Aid To Organiza Other Operating Capital Equipm Non-Capital Eq Cost Allocation Transfers-Out	State ations & Indivic g Expenditures ent uipment	duals	- - 0.2 -	-	- - - - - - - - - -	
Travel In-State Travel Out-Of-S Aid To Organiza Other Operating Capital Equipm Non-Capital Eq Cost Allocation	State ations & Indivic g Expenditures ent uipment & Indirect Cos	duals	- - 0.2 -	-	- - - - - - - - - -	
Travel In-State Travel Out-Of-S Aid To Organiza Other Operating Capital Equipm Non-Capital Eq Cost Allocation	State ations & Indivic g Expenditures ent uipment & Indirect Cos Expenditur	duals ts	- - 0.2 - - 32.5 -	- - 45.9 -	- - - - - - - - - -	- - - 0.3 - 45.9 -
Travel In-State Travel Out-Of-S Aid To Organiza Other Operating Capital Equipm Non-Capital Eq Cost Allocation	State ations & Indivic g Expenditures ent uipment & Indirect Cos Expenditur	duals ts re Categories Total:	- - 0.2 - - 32.5 - 108.6	- 45.9 - 170.3 170.3	- - - - - - - - - - - - - -	- - - 0.3 - 45.9 - - 170.3
Travel In-State Travel Out-Of-S Aid To Organiza Other Operating Capital Equipm Non-Capital Eq Cost Allocation Transfers-Out	State ations & Indivic g Expenditures ent uipment & Indirect Cos Expenditur Air EV2271	duals ts re Categories Total:	- - 0.2 - - 32.5 - 108.6	- 45.9 - 170.3 170.3	- - - - - - - - - - - -	- - - 0.3 - 45.9 - - 170.3

Agency: Departr		Department of Environ	epartment of Environmental Quality						
			FY 2023 Actuals	FY 2024 Expenditure Plan	FY 2025 Funding Issue	FY 2025 Total Request			
Program:	EVA-3-0	Waste Programs							
Sub Program: EVA-3-3 Emergency Response									
Fund:	EV2271	Underground Storage	Tank Revolving	Fund					
Employee Relate	d Expenditu	res	2.8	9.5	-	9.5			
Subtotal Person	al Services	and ERE	10.5	36.0	-	36.0			
Professional & O	utside Servi	ces	5.1	219.0	-	219.0			
Travel In-State			30.0	2.5	-	2.5			
Travel Out-Of-Sta	ate		-	-	-	-			
Aid To Organizat	ions & Indivi	iduals	-	-	-	-			
Other Operating	Expenditure	s	25.6	73.7	-	73.7			
Capital Equipmer	nt		-	-	-	-			
Non-Capital Equi	pment		1.4	4.0	-	4.0			
Cost Allocation &	Indirect Co	sts	4.7	28.6	-	28.6			
Transfers-Out			-	-	-	-			
	Expenditu	ure Categories Total:	77.4	363.8	-	363.8			
Undergroun	d Storage T	ank Revolving Fund Total:	77.4	363.8	-	363.8			

Fund: EV2328 Permit Administration Fund				
Appropriated				
Personal Services	42.9	65.2	-	65.2
Employee Related Expenditures	13.4	21.7	-	21.7
Subtotal Personal Services and ERE	56.3	86.9	-	86.9
Professional & Outside Services	-	-	-	-
Travel In-State	-	-	-	-
Travel Out-Of-State	-	-	-	-
Aid To Organizations & Individuals	-	-	-	-
Other Operating Expenditures	-	-	-	-
Capital Equipment	-	-	-	-
Non-Capital Equipment	-	-	-	-
Cost Allocation & Indirect Costs	25.3	32.2	-	32.2
Transfers-Out	-	-	-	-

Agency: Department of Enviro	onmental Quality			
	anneniai Quanty			
	FY 2023 Actuals	FY 2024 Expenditure Plan	FY 2025 Funding Issue	FY 2025 Total Request
Program: EVA-3-0 Waste Programs				
Sub Program: EVA-3-3 Emergency Respons	e			
Fund: EV2328 Permit Administratio	n Fund			
Expenditure Categories Total:	81.6	119.1	-	119.1
Permit Administration Fund Total:	81.6	119.1	-	119.1
Fund: EV3031 Emergency Respons	e Fund			
Appropriated				
Personal Services	-	-	-	-
Employee Related Expenditures	-	-	-	-
Subtotal Personal Services and ERE	-	-	-	-
Professional & Outside Services	39.7	-	-	-
Travel In-State	-	-	-	-
Travel Out-Of-State	-	-	-	-
Aid To Organizations & Individuals	(0.0)	-	-	-
Other Operating Expenditures	436.0	132.8	142.2	275.0
Capital Equipment	-	-	-	-
Non-Capital Equipment	-	-	-	-
Cost Allocation & Indirect Costs	-	-	-	-
Transfers-Out	-	-	-	-
Expenditure Categories Total:	475.7	132.8	142.2	275.0
Emergency Response Fund Total:	475.7	132.8	142.2	275.0
Fund: EV4100 Water Quality Fee Fu	Ind			
Appropriated				
Personal Services	11.4	94.6	-	94.6
Employee Related Expenditures	4.0	33.8	-	33.8
Subtotal Personal Services and ERE	15.5	128.4	-	128.4
Professional & Outside Services	3.6	-	-	-
Travel In-State	-	-	-	-
Travel Out-Of-State	-	-	-	-

	Agency: Department of Environmental Quality							
	FY 2023 Actuals	FY 2024 Expenditure Plan	FY 2025 Funding Issue	FY 2025 Total Request				
Program: EVA-3-0 Waste Programs								
Sub Program: EVA-3-3 Emergency Respo	onse							
Fund: EV4100 Water Quality Fee	Fund							
Aid To Organizations & Individuals	-	-	-	-				
Other Operating Expenditures	0.2	0.3	-	0.3				
Capital Equipment	-	-	-	-				
Non-Capital Equipment	-	-	-	-				
Cost Allocation & Indirect Costs	7.0	47.5	-	47.5				
Transfers-Out	-	-	-	-				
Expenditure Categories Total:	26.3	176.2	-	176.2				
Water Quality Fee Fund Total:	26.3	176.2	-	176.2				
Appropriated								
Appropriated Personal Services	11.4	38.9	_	38.9				
	11.4 4.0	38.9 13.9	-					
Personal Services			- - -	13.9				
Personal Services Employee Related Expenditures	4.0	13.9	- - - -	13.9				
Personal Services Employee Related Expenditures Subtotal Personal Services and ERE	4.0	13.9	- - - - - -	13.9				
Personal Services Employee Related Expenditures Subtotal Personal Services and ERE Professional & Outside Services Travel In-State Travel Out-Of-State	4.0	13.9		38.9 13.9 52. 8				
Personal Services Employee Related Expenditures Subtotal Personal Services and ERE Professional & Outside Services Travel In-State Travel Out-Of-State Aid To Organizations & Individuals	4.0 15.5 3.6 - -	13.9 52.8 - - - -	- - - - - - - - -	13.9				
Personal Services Employee Related Expenditures Subtotal Personal Services and ERE Professional & Outside Services Travel In-State Travel Out-Of-State Aid To Organizations & Individuals Other Operating Expenditures	4.0	13.9	- - - - - - - - - -	13.9				
Personal Services Employee Related Expenditures Subtotal Personal Services and ERE Professional & Outside Services Travel In-State Travel Out-Of-State Aid To Organizations & Individuals Other Operating Expenditures Capital Equipment	4.0 15.5 3.6 - -	13.9 52.8 - - - -	- - - - - - - - - - - -	13.9 52. 8				
Personal Services Employee Related Expenditures Subtotal Personal Services and ERE Professional & Outside Services Travel In-State Travel Out-Of-State Aid To Organizations & Individuals Other Operating Expenditures Capital Equipment Non-Capital Equipment	4.0 15.5 3.6 - -	13.9 52.8 - - - -	- - - - - - - - - - - - - - -	13.9 52. 8				
Personal Services Employee Related Expenditures Subtotal Personal Services and ERE Professional & Outside Services Travel In-State Travel Out-Of-State Aid To Organizations & Individuals Other Operating Expenditures Capital Equipment Non-Capital Equipment Cost Allocation & Indirect Costs	4.0 15.5 3.6 - -	13.9 52.8 - - - -	- - - - - - - - - - - - - -	13.9 52.8 - -				
Personal Services Employee Related Expenditures Subtotal Personal Services and ERE Professional & Outside Services Travel In-State Travel Out-Of-State Aid To Organizations & Individuals Other Operating Expenditures Capital Equipment Non-Capital Equipment	4.0 15.5 3.6 - -	13.9 52.8 - - - -	- - - - - - - - - - - - - - -	13.9 52.8 - -				
Personal Services Employee Related Expenditures Subtotal Personal Services and ERE Professional & Outside Services Travel In-State Travel Out-Of-State Aid To Organizations & Individuals Other Operating Expenditures Capital Equipment Non-Capital Equipment Cost Allocation & Indirect Costs	4.0 15.5 3.6 - -	13.9 52.8 - - - -	- - - - - - - - - - - - - - -	13.9 52.8 - - - - - - - - - - - - - - - - - - -				
Personal Services Employee Related Expenditures Subtotal Personal Services and ERE Professional & Outside Services Travel In-State Travel Out-Of-State Aid To Organizations & Individuals Other Operating Expenditures Capital Equipment Non-Capital Equipment Cost Allocation & Indirect Costs Transfers-Out	4.0 15.5 3.6 - - 0.2 - - - - - - - - - - - - -	13.9 52.8 - - - - 0.3 - - - - - -	- - - - - - - - - - - - - - - - - - -	13.9 52.8 - -				

Agency:		Department of Enviror	nmental Quality			
			FY 2023 Actuals	FY 2024 Expenditure Plan	FY 2025 Funding Issue	FY 2025 Total Reques
Program: E	VA-3-0	Waste Programs				
Sub Program: E	VA-3-4	UST and Leaking UST				
Fund: E	V2000	Federal Grants Fund				
Non-Appropria	ted					
Personal Services			448.7	402.1	-	402.1
Employee Related E	Expenditu	ires	171.4	152.2	-	152.2
Subtotal Personal Services and ERE		620.1	554.3	-	554.3	
Professional & Outs	ide Servi	ces	306.0	922.8	-	922.8
Travel In-State			9.0	9.1	-	9.1
Travel Out-Of-State			-	-	-	-
Aid To Organizations & Individuals		iduals	-	-	-	-
Other Operating Expenditures		7.6	9.2	-	9.2	
Capital Equipment			-	-	-	
Non-Capital Equipm	nent		-	-	-	
Cost Allocation & In	direct Co	sts	279.0	269.7	-	269.7
Transfers-Out			-	-	-	-
E	Expenditu	ure Categories Total:	1,221.7	1,765.1	-	1,765.1
	Federa	al Grants Fund Total:	1,221.7	1,765.1	·	1,765.7
Fund: E	V2271	Underground Storage	Tank Revolving	Fund		
Non-Appropria	ted					
Personal Services			3,213.3	4,042.5	-	4,042.5
Employee Related E	Expenditu	ires	1,249.6	1,582.9	-	1,582.9
Subtotal Personal	Services	and ERE	4,462.9	5,625.4	-	5,625.4
Professional & Outs	ide Servi	ces	7,736.2	9,193.3	-	9,193.3
Travel In-State			53.2	11.5	-	11.5
Travel Out-Of-State			2.5	1.7	-	1.7
Aid To Organization	is & Indiv	iduals	15,997.9	21,600.0	-	21,600.0
Other Operating Ex	penditure	s	28.8	35.5	-	35.5
Capital Equipment			-	-	-	
Non-Capital Equipm	nent		1.8	2.2	-	2.2
Cost Allocation & In	direct Co	ete	2,008.3	2,724.9	_	2,724.9

PBU Individual

Agency:		Department of Enviro	onmental Quality			
			FY 2023 Actuals	FY 2024 Expenditure Plan	FY 2025 Funding Issue	FY 2025 Total Request
Program: EV	/A-3-0	Waste Programs				
Fund: EV	/2271	Underground Storag	e Tank Revolving	Fund		
Transfers-Out			-	2.0	-	2.0
E	xpenditu	re Categories Total:	30,291.6	39,196.5	-	39,196.5
Underground St	torage T	ank Revolving Fund Total:	30,291.6	39,196.5	-	39,196.5
Sub Prog	gram To	tal for Select Funds:	31,513.3	40,961.6		40,961.6
Sub Program: EV	/A-3-5	WQARF				
Fund: AA	41000	General Fund				
Appropriated						
Personal Services			-	-	-	-
Employee Related E	xpenditu	res	-	-	-	_
Subtotal Personal S	-			-	-	
Professional & Outsi	de Servio	ces	-	-	-	-
Travel In-State			-	-	-	-
Travel Out-Of-State			-	-	-	-
Aid To Organizations	s & Indivi	duals	-	-	-	-
Other Operating Exp	enditures	6	-	-	-	-
Capital Equipment			-	-	-	-
Non-Capital Equipme	ent		-	-	-	-
Cost Allocation & Ind	lirect Cos	sts	-	-	-	-
Transfers-Out			-	15,000.0	1,400.0	16,400.0
E	xpenditu	re Categories Total:		15,000.0	1,400.0	16,400.0
		General Fund Total:	-	15,000.0	1,400.0	16,400.0
Fund: EV	/2221	Water Quality Assura	ance Revolving Fu	Ind		
Non-Appropriate	ed					
Personal Services			1,965.4	2,036.1	-	2,036.1
Date Printed: 8/30	0/2023 8:4	13·47 AM	PBU Individual	۵	dollars are presented in	thousands (not ETE)

			FY 2023 Actuals	FY 2024 Expenditure Plan	FY 2025 Funding Issue	FY 2025 Total Request
Program:	EVA-3-0	Waste Programs				
Sub Program:	EVA-3-5	WQARF				
Fund:	EV2221	Water Quality Assuran	ce Revolving Fu	Ind		
Employee Relate	d Expenditu	res	693.5	675.0	-	675.0
Subtotal Person	al Services	and ERE	2,658.9	2,711.1	-	2,711.1
Professional & Outside Services		ces	848.1	1,300.1	-	1,300.1
Travel In-State			8.2	9.8	-	9.8
Travel Out-Of-Sta	ate		2.8	4.7	-	4.7
Aid To Organizat	ions & Indivi	duals	-	-	-	-
Other Operating	Expenditure	S	34.4	25.0	-	25.0
Capital Equipmer	nt		-	-	-	-
Non-Capital Equi	pment		0.9	1.5	-	1.5
Cost Allocation &	Indirect Cos	sts	1,196.5	1,094.1	-	1,094.1
Transfers-Out			140.0	140.0	-	140.0
	Expenditu	re Categories Total:	4,889.7	5,286.3	-	5,286.3
Water Quality Assurance Revolving Fund Total:			4,889.7	5,286.3		5,286.3

Personal Services	-	-	-	-
Employee Related Expenditures	-	-	-	-
Subtotal Personal Services and ERE	-	-	-	-
Professional & Outside Services	331.7	975.4	-	975.4
Travel In-State	-	-	-	-
Travel Out-Of-State	-	-	-	-
Aid To Organizations & Individuals	-	-	-	-
Other Operating Expenditures	-	-	-	-
Capital Equipment	-	-	-	-
Non-Capital Equipment	-	-	-	-
Cost Allocation & Indirect Costs	-	68.3	-	68.3
Transfers-Out	-	-	-	-

Agency:	Department of Enviror	nmental Quality			
		FY 2023 Actuals	FY 2024 Expenditure Plan	FY 2025 Funding Issue	FY 2025 Total Request
Program:	EVA-3-0 Waste Programs				
Sub Program	EVA-3-5 WQARF				
Fund:	EV2500 IGA and ISA Fund				
	Expenditure Categories Total:	331.7	1,043.7	-	1,043.7
	IGA and ISA Fund Total:	331.7	1,043.7	· .	1,043.7
Fund:	EV3006 Specific Site Judgmer	it Fund			
Non-Approp	priated				
Personal Service	es	-	-	-	-
Employee Relate	ed Expenditures	-	-	-	-
	nal Services and ERE	-	-	-	
	Dutside Services	0.2	-	-	-
Travel In-State		-	-	-	-
Travel Out-Of-Si		-	-	-	-
	tions & Individuals	-	-	-	
Other Operating		-	-	-	-
Capital Equipme		-	-	-	-
Non-Capital Equ Cost Allocation &		-	-	-	
	& Indirect Costs	-	-	-	
Transfers-Out		-	-	-	-
	Expenditure Categories Total:	0.2	-	-	
Sp	ecific Site Judgment Fund Total:	0.2	-	•	
Sub	Program Total for Select Funds:	5,221.6	21,330.0	1,400.0	22,730.0
Sub Program	EVA-3-6 Voluntary Remediation	n			
Fund:	EV2000 Federal Grants Fund				
Non-Approp	priated				
Personal Service		205.4	384.1	_	384.1
	ed Expenditures	80.5	145.5	-	145.5

Agency:		Department of Environme	ental Quality			
			FY 2023 Actuals	FY 2024 Expenditure Plan	FY 2025 Funding Issue	FY 2025 Total Request
Program:	EVA-3-0	Waste Programs				
Sub Program:	EVA-3-6	Voluntary Remediation				
Fund:	EV2000	Federal Grants Fund				
Subtotal Persor	al Services	and ERE	285.9	529.6	-	529.6
Professional & O	utside Servic	ces	-	-	-	-
Travel In-State			-	-	-	-
Travel Out-Of-Sta	ate		-	-	-	-
Aid To Organizat	ions & Indivi	duals	-	-	-	-
Other Operating Expenditures		3	-	-	-	-
Capital Equipment			-	-	-	-
Non-Capital Equipment			-	-	-	-
Cost Allocation 8	Cost Allocation & Indirect Costs		128.7	204.0	-	204.0
Transfers-Out			-	-	-	-
	Expenditu	re Categories Total:	414.6	733.6	-	733.6
	Federa	I Grants Fund Total:	414.6	733.6	-	733.6
Fund:	EV2563	Institutional & Engineerin	ng Control Fu	nd		
Non-Approp	riated					
Personal Service	s		7.3	-	-	-
Employee Relate	d Expenditu	res	2.9	-	-	-
Subtotal Persor	al Services	and ERE	10.2	-	-	-
Professional & O	utside Servic	ces	-	-	-	-
Travel In-State			-	-	-	-
Travel Out-Of-St	ate		-	-	-	-
Aid To Organizat	ions & Indivi	duals	-	-	-	-
Other Operating	Expenditures	3	-	-	-	-
Capital Equipme	nt		-	-	-	-
Non-Capital Equi	ipment		-	-	-	-
Cost Allocation 8	Indirect Cos	sts	4.6	-	-	-
Transfers-Out			-	-	-	-

Expenditure Categories Total:

14.9

-

-

-

FY 2025 Funding Issue	FY 2025 Total Request 122.4 52.6 175.0 115.0
-	52.6 175.0 115.0
-	175.0 115.0
	115.0
-	
-	0.5
-	-
-	-
-	-
-	-
-	-
-	72.8
-	-
	363.3
-	363.3
	1,096.9
	106.1
-	36.5
-	

Agency: Depart	ment of Enviror	nmental Quality			
		FY 2023 Actuals	FY 2024 Expenditure Plan	FY 2025 Funding Issue	FY 2025 Total Request
Program: EVA-3-0 Waste	Programs				
Sub Program: EVA-3-7 Brown	fields				
Fund: EV2000 Federa	al Grants Fund				
Professional & Outside Services		923.2	1,076.0	-	1,076.0
Travel In-State		2.8	2.0	-	2.0
Travel Out-Of-State		2.7	2.5	-	2.5
Aid To Organizations & Individuals		-	-	-	-
Other Operating Expenditures		0.7	2.6	-	2.6
Capital Equipment		-	-	-	-
Non-Capital Equipment		-	-	-	-
Cost Allocation & Indirect Costs		54.6	127.9	-	127.9
Transfers-Out		-	-	-	-
Expenditure Categ	ories Total:	1,105.4	1,353.6	-	1,353.6
Federal Grants	Fund Total:	1,105.4	1,353.6	<u> </u>	1,353.6
Sub Program Total for Se	elect Funds:	1,105.4	1,353.6		1,353.6
Sub Program: EVA-3-8 Federa	Il Projects				
Fund: EV2000 Federa	I Grants Fund				
Non-Appropriated					
Personal Services		384.1	1,070.9	-	1,070.9
Employee Related Expenditures		118.4	457.3	-	457.3
Subtotal Personal Services and ERE		502.5	1,528.2		1,528.2
Professional & Outside Services		1,257.9	3,749.1	-	3,749.1
Travel In-State		1.8	17.9	-	17.9
Travel Out-Of-State		9.4	31.9	-	31.9
Aid To Organizations & Individuals		-	-	-	-
Other Operating Expenditures		0.2	3.6	-	3.6
Capital Equipment		-	-	-	-
Non-Capital Equipment		-	-	-	-
Cost Allocation & Indirect Costs		226.1	675.4	-	675.4
Transfers-Out		-	-	-	-

PBU Individual

			FY 2023 Actuals	FY 2024 Expenditure Plan	FY 2025 Funding Issue	FY 2025 Total Request
Program:	EVA-3-0	Waste Programs				
Sub Program:	EVA-3-8	Federal Projects				
Fund:	EV2000	Federal Grants Fund				
	Expenditu	ure Categories Total:	1,997.9	6,006.1	·	6,006.1
	Federa	I Grants Fund Total:	1,997.9	6,006.1		6,006.7
Fund:	EV2221	Water Quality Assuran	ce Revolving Fu	ind		
Non-Appropri	iated					
Personal Services	3		35.7	52.3	-	52.3
Employee Related	d Expenditu	res	10.9	14.9	-	14.9
Subtotal Persona	al Services	and ERE	46.6	67.2	-	67.2
Professional & Ou	utside Servi	ces	77.4	173.5	-	173.5
Travel In-State			0.0	-	-	
Travel Out-Of-Sta	te		-	-	-	
Aid To Organizatio	ons & Indivi	iduals	-	-	-	
Other Operating E	Expenditure	S	-	-	-	-
Capital Equipmen	t		-	-	-	
Non-Capital Equip	oment		-	-	-	
Cost Allocation &	Indirect Co	sts	21.0	37.0	-	37.0
Transfers-Out			-	-	-	-
	Expenditu	ure Categories Total:	145.0	277.7	-	277.7
Water Quality Assurance Revolving Fund Total:		ance Revolving Fund Total:	145.0	277.7	-	277.
	Sub Program Total for Select Funds:					

- Fund:

EV2221

Water Quality Assurance Revolving Fund

Non-Appropriated

Personal Services

_

_

Agency: Department of En			mental Quality			
			FY 2023 Actuals	FY 2024 Expenditure Plan	FY 2025 Funding Issue	FY 2025 Total Request
Program:	EVA-3-0	Waste Programs				
Sub Program:	EVA-3-9	SLI WQARF Priority Si	te Remediation			
Fund:	EV2221	Water Quality Assuran	ice Revolving Fi	Ind		
Employee Relate	d Expenditu	res	-	-	-	
Subtotal Person	al Services	and ERE	-	-	-	-
Professional & O	utside Servi	ces	8,336.7	9,775.7	-	9,775.7
Travel In-State			-	-	-	-
Travel Out-Of-Sta	ate		-	-	-	-
Aid To Organizat	ions & Indivi	duals	-	-	-	-
Other Operating	Expenditure	S	-	-	-	-
Capital Equipmer	nt		414.3	-	-	-
Non-Capital Equi	pment		-	-	-	-
Cost Allocation &	Indirect Co	sts	-	684.3	-	684.3
Transfers-Out			-	-	-	-
	Expenditu	ire Categories Total:	8,750.9	10,460.0		10,460.0
Water Qua	ality Assura	nce Revolving Fund Total:	8,750.9	10,460.0	-	10,460.0
Sub Program Total for Select Funds:		tal for Select Funds:	8,750.9	10,460.0	-	10,460.0

Agency: Department of Environ	nmental Quality			
	FY 2023 Actuals	FY 2024 Expenditure Plan	FY 2025 Funding Issue	FY 2025 Total Request
Program: EVA-4-0 Water Quality				
Fund: AA1000 General Fund				
Appropriated				
Personal Services	255.0	403.1	(403.1)	-
Employee Related Expenditures	96.7	154.4	(154.4)	-
Subtotal Personal Services and ERE	351.7	557.5	(557.5)	-
Professional & Outside Services	494.7	5,327.9	(5,327.9)	-
Travel In-State	-	6.0	(6.0)	-
Travel Out-Of-State	6.9	25.0	(25.0)	-
Aid To Organizations & Individuals	83.2	-	-	-
Other Operating Expenditures	3.6	4.4	(4.4)	-
Capital Equipment	-	-	-	-
Non-Capital Equipment	-	-	-	-
Cost Allocation & Indirect Costs	158.3	579.2	(579.2)	-
Transfers-Out	6,400.0	9,500.0	-	9,500.0
Expenditure Categories Total:	7,498.4	16,000.0	(6,500.0)	9,500.0
General Fund Total:	7,498.4	16,000.0	(6,500.0)	9,500.0
Fund: EV2000 Federal Grants Fund				
Non-Appropriated				
Personal Services	2,044.3	2,349.0	_	2,349.0
Employee Related Expenditures	797.2	922.6	-	922.6
Subtotal Personal Services and ERE	2,841.5	3,271.6	-	3,271.6
Professional & Outside Services	1,884.9	2,106.2	-	2,106.2
Travel In-State	21.4	-	-	-
Travel Out-Of-State	-	-	-	-
Aid To Organizations & Individuals	143.6	723.6	-	723.6
Other Operating Expenditures	1.8		-	-
Capital Equipment	-	-	-	-
Non-Capital Equipment	_	-	-	-
Cost Allocation & Indirect Costs	1,278.7	1,357.9	-	1,357.9
		-,	-	-,
Transfers-Out	-	-	-	

Agency:		Department of Enviror	nmental Quality			
			FY 2023 Actuals	FY 2024 Expenditure Plan	FY 2025 Funding Issue	FY 2025 Total Request
Program:	EVA-4-0	Water Quality				
Fund:	EV2000	Federal Grants Fund				
	Expenditu	re Categories Total:	6,171.9	7,459.3	-	7,459.3
	Federa	I Grants Fund Total:	6,171.9	7,459.3	-	7,459.3
Fund:	EV2221	Water Quality Assurar	nce Revolving Fi	und		
Non-Appro	priated					
Personal Servi	ices		649.5	884.8	-	884.8
Employee Rela	ated Expenditu	res	214.7	289.8	-	289.8
Subtotal Pers	onal Services	and ERE	864.2	1,174.6	-	1,174.6
Professional &	Outside Servio	ces	182.2	300.0	-	300.0
Travel In-State	;		-	-	-	-
Travel Out-Of-	State		-	-	-	-
Aid To Organiz	zations & Indivi	duals	-	-	-	-
Other Operatin	ng Expenditures	S	-	-	-	-
Capital Equipm	nent		-	-	-	-
Non-Capital Ec	quipment		-	-	-	-
Cost Allocation	n & Indirect Cos	sts	388.9	455.6	-	455.6
Transfers-Out			-	-	-	-
	Expenditu	re Categories Total:	1,435.3	1,930.2	-	1,930.2
Water C	Quality Assura	nce Revolving Fund Total:	1,435.3	1,930.2	-	1,930.2
Fund:	EV2271	Underground Storage	Tank Revolving	Fund		
Non-Appro	priated					
Personal Servi	ces		-	-	-	-
Employee Rela		res	-	-	-	-
Subtotal Pers	-		-	-	-	-
Professional &	Outside Servio	ces	468.4	-	-	-
Travel In-State	;		-	-	-	-
Travel Out-Of-	State		-	-	-	-
Aid To Organia	zations & Indivi	duala				

Department of Environmental Quality

FY 2024 FY 2023 FY 2025 FY 2025 Expenditure Actuals Funding Issue Total Request Plan **Program:** EVA-4-0 Water Quality Fund: EV2271 **Underground Storage Tank Revolving Fund** Other Operating Expenditures Capital Equipment Non-Capital Equipment 5.3 5.3 Cost Allocation & Indirect Costs 2,083.1 336.9 336.9 Transfers-Out 120.0 120.0 **Expenditure Categories Total:** 2,551.5 462.2 462.2 **Underground Storage Tank Revolving Fund** 462.2 462.2 2,551.5 Total: Fund: EV2308 **Monitoring Assistance Fund Non-Appropriated Personal Services** 34.2 23.2 23.2 **Employee Related Expenditures** 14.5 10.1 10.1 Subtotal Personal Services and ERE 48.7 33.3 33.3 -Professional & Outside Services 740.0 387.4 740.0 Travel In-State Travel Out-Of-State Aid To Organizations & Individuals Other Operating Expenditures Capital Equipment Non-Capital Equipment **Cost Allocation & Indirect Costs** 21.9 64.1 64.1 Transfers-Out **Expenditure Categories Total:** 458.1 837.4 837.4 **Monitoring Assistance Fund Total:** 458.1 837.4 837.4 Fund: EV2500 **IGA and ISA Fund Non-Appropriated Personal Services** 1,394.6

Agency:

Agency:

Department of Environmental Quality

	FY 2023 Actuals	FY 2024 Expenditure Plan	FY 2025 Funding Issue	FY 2025 Total Request
Program: EVA-4-0 Water Quality				
Fund: EV2500 IGA and ISA Fund				
Employee Related Expenditures	514.1	-	-	-
Subtotal Personal Services and ERE	1,908.7	-	-	-
Professional & Outside Services	1,466.4	-	-	-
Travel In-State	28.6	-	-	-
Travel Out-Of-State	-	-	-	-
Aid To Organizations & Individuals	24.2	100.0	-	100.0
Other Operating Expenditures	14.1	-	-	-
Capital Equipment	-	-	-	-
Non-Capital Equipment	-	-	-	-
Cost Allocation & Indirect Costs	858.9	-	-	-
Transfers-Out	-	-	-	-
Expenditure Categories Total:	4,300.8	100.0	-	100.0
IGA and ISA Fund Total:	4,300.8	100.0		100.0
Fund: EV4100 Water Quality Fee Fu	nd			
Appropriated				
Personal Services	4,764.4	6,383.1	0.0	6,383.1
Employee Related Expenditures	1,688.3	2,277.6	0.0	2,277.6
Subtotal Personal Services and ERE	6,452.7	8,660.7	0.0	8,660.7
Professional & Outside Services	2,764.0	4,865.8	(0.0)	4,865.8
Travel In-State	151.6	102.5	-	102.5
Travel Out-Of-State	40.9	56.0	0.0	56.0
Aid To Organizations & Individuals	46.6	2.5	-	2.5
Other Operating Expenditures	219.8	7,061.2	0.0	7,061.2
Capital Equipment	85.0	100.0	-	100.0
Non-Capital Equipment	13.6	14.0	-	14.0
Cost Allocation & Indirect Costs	820.6	3,208.1	-	3,208.1
Transfers-Out	-	-	-	-
Expenditure Categories Total:	10,594.6	24,070.8	0.0	24,070.8
Water Quality Fee Fund Total:	10,594.6	24,070.8	(0.0)	24,070.8
Date Printed: 8/30/2023 8:43:47 AM	PBU Individual	All	dollars are presented in	thousands (not FTE)

Agency:	Department of Enviro	nmental Quality			
		FY 2023 Actuals	FY 2024 Expenditure Plan	FY 2025 Funding Issue	FY 2025 Total Request
Program: EVA-4-0	Water Quality				
Fund: EV4100	Water Quality Fee Fur	nd			
Fund: EV4150	Safe Drinking Water P	Program Fund			
Appropriated					
Personal Services		514.3	993.7	(321.8)	671.9
Employee Related Expenditu	ures	190.8	356.3	(113.9)	242.4
Subtotal Personal Services		705.0	1,350.0	(435.7)	914.3
Professional & Outside Serv	ices	94.6	90.9	182.8	273.7
Travel In-State		28.2	4.1	(2.1)	2.0
Travel Out-Of-State		4.6	13.4	-	13.4
Aid To Organizations & Indiv	iduals	-	-	-	
Other Operating Expenditure	es	155.9	27.6	0.9	28.5
Capital Equipment		-	-	-	
Non-Capital Equipment		-	-	-	
Cost Allocation & Indirect Co	osts	317.3	505.8	(148.4)	357.4
Transfers-Out		-	-	-	-
Expendit	ure Categories Total:	1,305.7	1,991.8	(402.5)	1,589.3
Safe Drinking Water	Program Fund Total:	1,305.7	1,991.8	(402.5)	1,589.3
Program To	otal for Select Funds:	34,316.3	52,851.7	(6,902.5)	45,949.2
Sub Program: EVA-4-1	Groundwater Protecti	on			
Fund: EV2271	Underground Storage	Tank Revolving	Fund		
Non-Appropriated					
Personal Services					
	Iroo	-	-	-	
Employee Related Expenditu Subtotal Personal Services					
Professional & Outside Services	·	389.2			
Travel In-State			-	-	
Travel Out-Of-State		-	-	-	
Aid To Organizations & Indiv	iduals	_	_	-	
Other Operating Expenditure				-	

Agency: De	epartment of Enviror	mental Quality			
		FY 2023 Actuals	FY 2024 Expenditure Plan	FY 2025 Funding Issue	FY 2025 Total Request
Program: EVA-4-0 W	ater Quality				
Sub Program: EVA-4-1 Gr	roundwater Protectio	on			
Fund: EV2271 Ur	nderground Storage	Tank Revolving	Fund		
Capital Equipment		-	-	-	-
Non-Capital Equipment		-	-	-	-
Cost Allocation & Indirect Costs		1,400.0	336.9	-	336.9
Transfers-Out		-	-	-	-
Expenditure C	Categories Total:	1,789.2	336.9	-	336.9
Underground Storage Tank	Revolving Fund Total:	1,789.2 336.	336.9	-	336.9
Fund: EV4100 W	ater Quality Fee Fun	d			
Appropriated					
Personal Services		2,472.5	3,163.0	-	3,163.0
Employee Related Expenditures		901.3	1,162.4	-	1,162.4
Subtotal Personal Services and		3,373.9	4,325.4	-	4,325.4
Professional & Outside Services		1,354.4	2,283.4	-	2,283.4
Travel In-State		46.5	70.0	_	
		1010	72.0	-	72.0
Travel Out-Of-State		5.9	72.0 20.0	-	
Travel Out-Of-State	s			-	
	ls	5.9		-	20.0
Travel Out-Of-State Aid To Organizations & Individual Other Operating Expenditures Capital Equipment	ls	5.9 18.2	20.0		20.0
Travel Out-Of-State Aid To Organizations & Individual Other Operating Expenditures Capital Equipment Non-Capital Equipment	s	5.9 18.2 53.9 - 5.5	20.0	- - - -	20.0
Travel Out-Of-State Aid To Organizations & Individual Other Operating Expenditures Capital Equipment Non-Capital Equipment Cost Allocation & Indirect Costs	ls	5.9 18.2 53.9 -	20.0	- - - - -	20.0 - 6,890.4 -
Travel Out-Of-State Aid To Organizations & Individual Other Operating Expenditures Capital Equipment Non-Capital Equipment	ls	5.9 18.2 53.9 - 5.5	20.0 - 6,890.4 - -	- - - - -	72.0 20.0 - 6,890.4 - 1,423.3 -
Travel Out-Of-State Aid To Organizations & Individual Other Operating Expenditures Capital Equipment Non-Capital Equipment Cost Allocation & Indirect Costs Transfers-Out	ls Categories Total:	5.9 18.2 53.9 - 5.5	20.0 - 6,890.4 - -	- - - - - - - -	20.0 - 6,890.4 -
Travel Out-Of-State Aid To Organizations & Individual Other Operating Expenditures Capital Equipment Non-Capital Equipment Cost Allocation & Indirect Costs Transfers-Out Expenditure C		5.9 18.2 53.9 - 5.5 118.2 -	20.0 - 6,890.4 - - 1,423.3 -	- - - - - - - -	20.0 - 6,890.4 - 1,423.3 -

Sub Program: EVA-4-2 Surface Water Protection

Agency: Do	epartment of Enviror	nmental Quality			
		FY 2023 Actuals	FY 2024 Expenditure Plan	FY 2025 Funding Issue	FY 2025 Total Request
Program: EVA-4-0 W	ater Quality				
Sub Program: EVA-4-2 Si	urface Water Protect	ion			
Fund: EV2000 Fe	ederal Grants Fund				
Non-Appropriated					
Personal Services		1,017.5	1,126.5	-	1,126.5
Employee Related Expenditures		406.6	456.9	-	456.9
Subtotal Personal Services and	d ERE	1,424.2	1,583.4	-	1,583.4
Professional & Outside Services		26.1	362.6	-	362.6
Travel In-State		21.4	-	-	-
Travel Out-Of-State		0.0	-	-	-
Aid To Organizations & Individua	lls	51.2	240.2	-	240.2
Other Operating Expenditures		-	-	-	-
Capital Equipment		-	-	-	-
Non-Capital Equipment		-	-	-	-
Cost Allocation & Indirect Costs		640.9	611.2	-	611.2
Transfers-Out		-	-	-	-
Expenditure	Categories Total:	2,163.7	2,797.4	-	2,797.4
Federal G	rants Fund Total:	2,163.7	2,797.4	-	2,797.4
Fund: EV2271 U	nderground Storage	Tank Povolving	Fund		
Non-Appropriated					
Personal Services		-	-	-	-
Employee Related Expenditures			-	-	-
Subtotal Personal Services and			-	-	-
Professional & Outside Services		-	-	-	-
Travel In-State		-	-	-	-
Travel Out-Of-State		-	-	-	-
Aid To Organizations & Individua	lls	-	-	-	-

Other Operating Expenditures

Cost Allocation & Indirect Costs

Capital Equipment

Non-Capital Equipment

-

_

_

-

189.9

_

_

_

-

		FY 2023 Actuals	FY 2024 Expenditure Plan	FY 2025 Funding Issue	FY 2025 Total Request
Program: EVA-4-0 Wa	ter Quality				
Sub Program: EVA-4-2 Sur	face Water Protecti	on			
Fund: EV2271 Und	derground Storage	Tank Revolving	Fund		
Transfers-Out		-	-	-	-
Expenditure Ca	ategories Total:	189.9	·		
Underground Storage Tank F	Revolving Fund Total:	189.9	-		
Fund: EV4100 Wa	ter Quality Fee Fund	d			
Appropriated]				
Personal Services		582.5	865.1	-	865.1
Employee Related Expenditures		201.4	287.4	-	287.4
Subtotal Personal Services and	ERE	783.9	1,152.5	-	1,152.5
Professional & Outside Services		660.6	812.9	-	812.9
Travel In-State		15.1	20.0	-	20.0
Travel Out-Of-State		13.2	15.0	-	15.0
Aid To Organizations & Individuals		-	-	-	-
Other Operating Expenditures		34.1	53.2	-	53.2
Capital Equipment		-	100.0	-	100.0
Non-Capital Equipment		-	-	-	-
Cost Allocation & Indirect Costs Transfers-Out		162.9 -	483.3	-	483.3
Expenditure Ca	ategories Total:	1,669.8	2,636.9		2,636.9
Water Quality I	Fee Fund Total:	1,669.8	2,636.9	-	2,636.9
Sub Program Total fo	r Select Funds:	4,023.4	5,434.3		5,434.3

Fund: EV2000 Federal Grants Fund

Non-Appropriated

Date Printed: 8/30/2023 8:43:47 AM

Agency:		Department of Environ	mental Quality			
			FY 2023 Actuals	FY 2024 Expenditure Plan	FY 2025 Funding Issue	FY 2025 Total Request
Program:	EVA-4-0	Water Quality				
Sub Program:	EVA-4-3	Surface Water Quality	Improvement Pl	anning		
Fund:	EV2000	Federal Grants Fund				
Personal Service	s		865.9	1,050.1	-	1,050.1
Employee Relate	ed Expenditu	ires	330.8	401.3	-	401.3
Subtotal Persor	al Services	and ERE	1,196.8	1,451.4	-	1,451.4
Professional & O	utside Servi	ces	1,858.8	1,743.6	-	1,743.6
Travel In-State			-	-	-	-
Travel Out-Of-Sta	ate		-	-	-	-
Aid To Organizat	ions & Indivi	iduals	92.4	483.4	-	483.4
Other Operating	Expenditure	s	1.8	-	-	-
Capital Equipme	nt		-	-	-	-
Non-Capital Equi	ipment		-	-	-	-
Cost Allocation 8	Indirect Co	sts	538.5	659.1	-	659.1
Transfers-Out			-	-	-	-
	Expenditu	ure Categories Total:	3,688.3	4,337.5		4,337.5
	Federa	al Grants Fund Total:	3,688.3	4,337.5		4,337.5

Non-Appropriated				
Personal Services	649.5	884.8	-	884.8
Employee Related Expenditures	214.7	289.8	-	289.8
Subtotal Personal Services and El	RE 864.2	1,174.6	-	1,174.6
Professional & Outside Services	182.2	300.0	-	300.0
Travel In-State	-	-	-	-
Travel Out-Of-State	-	-	-	-
Aid To Organizations & Individuals	-	-	-	-
Other Operating Expenditures	-	-	-	-
Capital Equipment	-	-	-	-
Non-Capital Equipment	-	-	-	-
Cost Allocation & Indirect Costs	388.9	455.6	-	455.6
Transfers-Out	-	-	-	-

Т

Agency: Department of Environmental Quality							
		FY 2023 Actuals	FY 2024 Expenditure Plan	FY 2025 Funding Issue	FY 2025 Total Request		
Program: EVA	-4-0 Water Quality						
Sub Program: EVA	-4-3 Surface Water Quality	y Improvement Pl	anning				
Fund: EV22	221 Water Quality Assura	nce Revolving Fu	Ind				
Expe	enditure Categories Total:	1,435.3	1,930.2	-	1,930.2		
Water Quality A	ssurance Revolving Fund Total:	1,435.3	1,930.2	-	1,930.2		
Fund: EV22	271 Underground Storage	e Tank Revolving	Fund				
Non-Appropriated							
Personal Services		-	-	-	-		
Employee Related Expe	enditures	-	-	-	-		
Subtotal Personal Ser	vices and ERE	-	-	-	-		
Professional & Outside	Services	39.2	-	-	-		
Travel In-State		-	-	-	-		
Travel Out-Of-State		-	-	-	-		
Aid To Organizations &	Individuals	-	-	-	-		
Other Operating Expen	ditures	-	-	-	-		
Capital Equipment		-	-	-	-		
Non-Capital Equipment		-	5.3	-	5.3		
Cost Allocation & Indire	ect Costs	456.1	-	-	-		
Transfers-Out		-	120.0	-	120.0		
Expe	enditure Categories Total:	495.2	125.3		125.3		
Underground Stor	age Tank Revolving Fund Total:	495.2	125.3	-	125.3		
Fund: EV2	500 IGA and ISA Fund						
Non-Appropriated							
Personal Services		-	-	-	-		
Employee Related Expe	enditures	-	-	-	-		
Subtotal Personal Ser	vices and ERE	-	-	-	-		
Professional & Outside	Services	-	-	-	-		
Travel In-State		-	-	-	-		

Agency: Department of Environmental Quality						
FY 2023 Actuals	FY 2024 Expenditure Plan	FY 2025 Funding Issue	FY 2025 Total Request			
Improvement PI	anning					
-	-	-	-			
24.2	100.0	-	100.0			
-	-	-	-			
-	-	-	-			
-	-	-	-			
-	-	-	-			
-	-	-	-			
24.2	100.0	-	100.0			
24.2	100.0	-	100.0			
818.0	1,041.7	-	1,041.7			
283.3	373.0	-	373.0			
1,101.3	1,414.7	-	1,414.7			
656.4	972.7	-	972.7			
		-	10.5			
		-	21.0			
		-	2.5			
	113.5	-	113.5			
	-	-	-			
		-	14.0			
39.5 -	591.5 -	-	591.5			
		_	3,140.4			
2,156.9	3,140.4	<u>-</u>	5,140.4			
2,156.9 2,156.9	3,140.4 3,140.4		3,140.4			
	FY 2023 Actuals	FY 2023 Actuals FY 2024 Expenditure Plan Improvement Planning 24.2 100.0 24.2 100.0 - - 24.2 100.0 - - 24.2 100.0 - - 24.2 100.0 - - 24.2 100.0 - - -	FY 2023 Actuals FY 2024 Expenditure Plan FY 2025 Funding Issue Improvement Planning -			

Agency:		Department of Enviror	mental Quality			
, gonoy.			FY 2023 Actuals	FY 2024 Expenditure Plan	FY 2025 Funding Issue	FY 2025 Total Request
Program:	EVA-4-0	Water Quality				
Sub Program:	EVA-4-3	Surface Water Quality	Improvement PI	anning		
Sub Program:	EVA-4-4	Safe Drinking Water				
Fund:	EV2000	Federal Grants Fund				
Non-Approp	riated					
Personal Service	s		160.8	172.4	-	172.4
Employee Relate	ed Expenditu	ires	59.7	64.4	-	64.4
Subtotal Persor	nal Services	and ERE	220.6	236.8	-	236.8
Professional & O	utside Servi	ces	-	-	-	-
Travel In-State			-	-	-	-
Travel Out-Of-Sta	ate		-	-	-	-
Aid To Organizat	tions & Indiv	iduals	-	-	-	-
Other Operating	Expenditure	s	-	-	-	-
Capital Equipme	nt		-	-	-	-
Non-Capital Equi	ipment		-	-	-	-
Cost Allocation 8	Indirect Co	sts	99.3	87.6	-	87.6
Transfers-Out			-	-	-	-
	Expenditu	ure Categories Total:	319.8	324.4	-	324.4
	Federa	al Grants Fund Total:	319.8	324.4	-	324.4
Fund:	EV2271	Underground Storage	Tank Revolving	Fund		
Non-Approp	riated					
Personal Service	es		-	-	-	-
Employee Relate	ed Expenditu	ires	-	-	-	-
Subtotal Personal Services and ERE		-	-	-	-	
Professional & Outside Services		40.0	-	-	-	
Travel In-State			-	-	-	-
Travel Out-Of-Sta	ate		-	-	-	-
Aid To Organizat	tions & Indiv	iduals	-	-	-	-
Other Operating	Expenditure	s	-	-	-	-
Capital Equipme			-	-	-	-
Capital Equiption	• • •					

		Department of Environ	FY 2023 Actuals	FY 2024 Expenditure Plan	FY 2025 Funding Issue	FY 2025 Total Request
Program:	EVA-4-0	Water Quality				
Sub Program: I	EVA-4-4	Safe Drinking Water				
	EV2271	Underground Storage	Tank Poyolving	Fund		
		Underground Storage	Talik Revolving	Fund		
Non-Capital Equip			-	-	-	-
Cost Allocation & I	ndirect Co	sts	26.1	-	-	-
Transfers-Out			-	-	-	-
	Expandite	Ire Categories Total:	66.1			
Underground Storage Tank Revolving Fund Total:			66.1	-	-	
Fund: I	EV2308	Monitoring Assistance	Fund			
Non-Appropria	ated					
Personal Services			34.2	23.2	-	23.2
Employee Related	Expenditu	res	14.5	10.1	-	10.1
Subtotal Persona	I Services	and ERE	48.7	33.3	-	33.3
Professional & Outside Services			387.4	740.0	-	740.0
Travel In-State			-	-	-	-
Travel Out-Of-State	e		-	-	-	-
Aid To Organizations & Individuals			-	-	-	-
Other Operating Expenditures			-	-	-	-
Capital Equipment			-	-	-	-
Non-Capital Equipment			-	-	-	-
Cost Allocation & Indirect Costs			21.9	64.1	-	64.1
Transfers-Out			-	-	-	-
	Expenditu	ire Categories Total:	458.1	837.4	-	837.4
Moni	itoring As	sistance Fund Total:	458.1	837.4	-	837.4
Fund: I	EV2500	IGA and ISA Fund				
Non-Appropria	ated					

Agency:	Department of Environmental Quality						
		FY 2023 Actuals	FY 2024 Expenditure Plan	FY 2025 Funding Issue	FY 2025 Total Request		
Program: EVA-4-0	Water Quality						
Sub Program: EVA-4-4	Safe Drinking Water						
Fund: EV2500	IGA and ISA Fund						
Employee Related Expenditure	s	514.1	-	-	-		
Subtotal Personal Services a	1,908.7	-	-	-			
Professional & Outside Service	s	1,466.4	-	-			
Travel In-State		28.6	-	-	-		
Travel Out-Of-State		-	-	-	-		
Aid To Organizations & Individu	uals	-	-	-	-		
Other Operating Expenditures	14.1	-	-	-			
Capital Equipment	-	-	-	-			
Non-Capital Equipment	-	-	-	-			
Cost Allocation & Indirect Costs	6	858.9	-	-	-		
Transfers-Out		-	-	-	-		
Expenditure	e Categories Total:	4,276.7	-	-	-		
IGA a	nd ISA Fund Total:	4,276.7	-	-	-		
Fund: EV4100	Water Quality Fee Fun	d					
Appropriated							
Personal Services	720.4	963.2	-	963.2			
Employee Related Expenditure	237.2	311.9	-	311.9			
Subtotal Personal Services a	957.6	1,275.1	-	1,275.1			
Professional & Outside Service	92.6	796.8	-	796.8			
Travel In-State		0.0	-	-	-		
Travel Out-Of-State	-	-	-	-			
Aid To Organizations & Individu	-	-	-	-			
Other Operating Expenditures	3.1	4.0	-	4.0			
Capital Equipment	-	-	-	-			
Non-Capital Equipment	-	-	-	-			
Cost Allocation & Indirect Costs	404.8	527.6	-	527.6			
Transfers-Out		-	-	-	-		
Expenditure	• Categories Total:	1,458.2	2,603.5	-	2,603.5		

8/30/2023 8:43:47 AM

PBU Individual

Agency:		Department of Environ		EV 2024		
			FY 2023 Actuals	FY 2024 Expenditure Plan	FY 2025 Funding Issue	FY 2025 Total Request
Program:	EVA-4-0	Water Quality				
Sub Program:	EVA-4-4	Safe Drinking Water				
Fund:	EV4100	Water Quality Fee Fun	d			
	Water Qu	ality Fee Fund Total:	1,458.2	2,603.5		2,603.5
Fund:	EV4150	Safe Drinking Water P	rogram Fund			
Appropriated						
Personal Services	5		-	-	671.9	671.9
Employee Related	d Expenditu	ires	-	-	242.4	242.4
Subtotal Personal Services and ERE			-	-	914.3	914.3
Professional & Ou	itside Servi	ces	-	-	273.7	273.7
Travel In-State			-	-	2.0	2.0
Travel Out-Of-Sta	te		-	-	13.4	13.4
Aid To Organizati	ons & Indivi	iduals	-	-	-	-
Other Operating Expenditures			-	-	28.5	28.5
Capital Equipmen	t		-	-	-	-
Non-Capital Equip	oment		-	-	-	-
Cost Allocation & Indirect Costs			-	-	357.4	357.4
Transfers-Out			-	-	-	-
	Expenditu	ure Categories Total:	-	-	1,589.3	1,589.3
Safe Drink	ing Water	Program Fund Total:	-	-	1,589.3	1,589.3
Sub P	rogram To	tal for Select Funds:	6,578.8	3,765.3	1,589.3	5,354.6
Sub Program:	EVA-4-5	Water Re-Use				
Fund:	AA1000	General Fund				
Appropriated						
Personal Services			_	_	_	_
		Ires	-	-	-	-
Employee Related Expenditures					-	-

Agency:	Departr	ment of Environ	mental Quality			
			FY 2023 Actuals	FY 2024 Expenditure Plan	FY 2025 Funding Issue	FY 2025 Total Request
Program: E	/A-4-0 Water C	Quality				
Sub Program: EV	/A-4-5 Water F	Re-Use				
Fund: A	A1000 Genera	l Fund				
Professional & Outsi	de Services		-	-	-	-
Travel In-State			-	-	-	-
Travel Out-Of-State			-	-	-	-
Aid To Organizations	s & Individuals		-	-	-	-
Other Operating Exp	enditures		-	-	-	-
Capital Equipment			-	-	-	-
Non-Capital Equipm	ent		-	-	-	-
Cost Allocation & Inc	lirect Costs		-	-	-	-
Transfers-Out			-	-	-	-
E	xpenditure Catego	ories Total:	-	-	-	
	General F	Fund Total:		-		
Fund: EV	/2271 Underg	round Storage	Tank Poyolving	Fund		
		round Storage	Tank Revolving	runu		
Non-Appropriat	ed					
Personal Services			-	-	-	-
Employee Related E			-	-	-	
Subtotal Personal S Professional & Outsi				-		
Travel In-State	de Services		-	-	-	-
Travel Out-Of-State			-	-	-	-
Aid To Organizations			-	-	-	-
			-	-	-	-
Other Operating Exp			-	-	-	-
Capital Equipment	opt		-	-	-	-
Non-Capital Equipme			-	-	-	-
Cost Allocation & Inc	arect Costs		11.1	-	-	-
Transfers-Out			-	-	-	

Expenditure Categories Total:

Date Printed: 8/30/2023 8:43:47 AM

11.1

-

-

-

Agency: Department of Enviror	nmental Quality			
	FY 2023 Actuals	FY 2024 Expenditure Plan	FY 2025 Funding Issue	FY 2025 Total Request
Program: EVA-4-0 Water Quality				
Sub Program: EVA-4-5 Water Re-Use				
Fund: EV2271 Underground Storage	Tank Revolving	Fund		
Underground Storage Tank Revolving Fund Total:	11.1	-		
Fund: EV4100 Water Quality Fee Fun	d			
Appropriated				
Personal Services	170.9	350.1	-	350.1
Employee Related Expenditures	65.1	142.9	-	142.9
Subtotal Personal Services and ERE	236.1	493.0	-	493.0
Professional & Outside Services	-	-	-	-
Travel In-State	0.8	-	-	-
Travel Out-Of-State	1.2	-	-	
Aid To Organizations & Individuals	-	-	-	-
Other Operating Expenditures	-	0.1	-	0.1
Capital Equipment	-	-	-	-
Non-Capital Equipment	-	-	-	-
Cost Allocation & Indirect Costs	95.2	182.4	-	182.4
Transfers-Out	-	-	-	-
Expenditure Categories Total:	333.2	675.5	-	675.5
Water Quality Fee Fund Total:	333.2	675.5	· .	675.5
Sub Program Total for Select Funds:	344.3	675.5		675.5
Sub Program: EVA-4-6 SLI Safe Drinking Wat	er			
Fund: EV4150 Safe Drinking Water P	rogram Fund			
Appropriated				
Personal Services	514.3	993.7	(993.7)	-
Employee Related Expenditures	190.8	356.3	(356.3)	0.0
Subtotal Personal Services and ERE	705.0	1,350.0	(1,350.0)	0.0
Deta Drintod: 9/20/2022 9:42:47 AM	DPLL Individual			

Agency: Department of Er		Department of Enviror	mental Quality			
			FY 2023 Actuals	FY 2024 Expenditure Plan	FY 2025 Funding Issue	FY 2025 Total Request
Program:	EVA-4-0	Water Quality				
Sub Program:	EVA-4-6	SLI Safe Drinking Wate	er			
Fund:	EV4150	Safe Drinking Water P	rogram Fund			
Professional & O	utside Servi	ces	94.6	90.9	(90.9)	-
Travel In-State			28.2	4.1	(4.1)	-
Travel Out-Of-Sta	ate		4.6	13.4	(13.4)	-
Aid To Organizat	ions & Indivi	duals	-	-	-	-
Other Operating	Expenditure	S	155.9	27.6	(27.6)	-
Capital Equipmer	nt		-	-	-	-
Non-Capital Equi	pment		-	-	-	-
Cost Allocation &	Indirect Co	sts	317.3	505.8	(505.8)	0.0
Transfers-Out			-	-	-	-
	Expenditu	ire Categories Total:	1,305.7	1,991.8	(1,991.8)	0.0
Safe Drinking Water Program Fund Total:		Program Fund Total:	1,305.7	1,991.8	(1,991.8)	0.0
Sub I	Program To	tal for Select Funds:	1,305.7	1,991.8	(1,991.8)	0.0

Sub Program: EVA-4-7 SLI Direct Potable Reuse of Treated Wastewater Program

Fund: AA1000 General Fund				
Appropriated				
Personal Services	255.0	403.1	(403.1)	-
Employee Related Expenditures	96.7	154.4	(154.4)	-
Subtotal Personal Services and ERE	351.7	557.5	(557.5)	-
Professional & Outside Services	494.7	655.0	(655.0)	-
Travel In-State	-	6.0	(6.0)	-
Travel Out-Of-State	6.9	25.0	(25.0)	-
Aid To Organizations & Individuals	83.2	-	-	-
Other Operating Expenditures	3.6	4.4	(4.4)	-
Capital Equipment	-	-	-	-
Non-Capital Equipment	-	-	-	-
Cost Allocation & Indirect Costs	158.3	252.1	(252.1)	-
Transfers-Out	-	-	-	-

Date Printed: 8/30/2023 8:43:47 AM

Agency: Department of	Environmental Quality			
	FY 2023 Actuals	FY 2024 Expenditure Plan	FY 2025 Funding Issue	FY 2025 Total Request
Program: EVA-4-0 Water Quality				
Sub Program: EVA-4-7 SLI Direct Pota	ble Reuse of Treated W	astewater Progra	im	
Fund: AA1000 General Fund				
Expenditure Categories Tota	al: 1,098.4	1,500.0	(1,500.0)	-
General Fund Tota	al: 1,098.4	1,500.0	(1,500.0)	
Sub Program Total for Select Fund	s: 1,098.4	1,500.0	(1,500.0)	
Sub Program: EVA-4-8 SLI Water Qual	ity Fee Fund Deposit			
Fund: AA1000 General Fund				
Appropriated				
Personal Services	-	-	-	-
Employee Related Expenditures	-	-	-	-
Subtotal Personal Services and ERE	-	-	-	-
Professional & Outside Services	-	-	-	-
Travel In-State	-	-	-	-
Travel Out-Of-State	-	-	-	-
Aid To Organizations & Individuals	-	-	-	-
Other Operating Expenditures	-	-	-	-
Capital Equipment	-	-	-	-
Non-Capital Equipment	-	-	-	-
Cost Allocation & Indirect Costs	-	-	-	-
Transfers-Out	6,400.0	9,500.0	-	9,500.0
Expenditure Categories Tota	al: 6,400.0	9,500.0	-	9,500.0
General Fund Tota	al: 6,400.0	9,500.0	·	9,500.0
Sub Program Total for Select Fund	s: 6,400.0	9,500.0		9,500.0

Sub Program: EVA-4-9 SLI PFAS Mitigation

Agency:		Department of Environ	mental Quality			
			FY 2023 Actuals	FY 2024 Expenditure Plan	FY 2025 Funding Issue	FY 2025 Total Request
Program:	EVA-4-0	Water Quality				
Sub Program:	EVA-4-9	SLI PFAS Mitigation				
Fund:	AA1000	General Fund				
Appropriated	d					
Personal Service	s		-	-	-	-
Employee Relate	ed Expenditu	res	-	-	-	-
Subtotal Person	nal Services	and ERE	-	-	-	-
Professional & O	utside Servi	ces	-	4,672.9	(4,672.9)	-
Travel In-State			-	-	-	-
Travel Out-Of-Sta	ate		-	-	-	-
Aid To Organizat	tions & Indivi	duals	-	-	-	-
Other Operating	Expenditure	s	-	-	-	-
Capital Equipme	nt		-	-	-	-
Non-Capital Equi	ipment		-	-	-	-
Cost Allocation &	Indirect Co	sts	-	327.1	(327.1)	-
Transfers-Out			-	-	-	-
	Expenditu	ire Categories Total:	-	5,000.0	(5,000.0)	-
		General Fund Total:	-	5,000.0	(5,000.0)	
Sub I	Program To	tal for Select Funds:		5,000.0	(5,000.0)	

Agency	Department of Environmental	Quality			
Prograr	n: Support				
Progra	am Summary	FY 2023 Actuals	FY 2024 Expenditure Plan	FY 2025 Funding Issue	FY 2028 Total Reques
EVA-1-1	Support	30,804.8	64,128.1	5,002.5	69,130.6
	Support Summary Total:	30,804.8	64,128.1	5,002.5	69,130.6
Expen	diture Categories				
FTE	FTE	196.4	193.1	-	193.4
6000	Personal Services	12,181.6	15,350.4	9,643.9	24,994.3
5100	Employee Related Expenditures	4,290.6	5,305.2	3,734.8	9,040.0
	Subtotal Personal Services and ERE	16,472.3	20,655.6	13,378.7	34,034.3
6200	Professional & Outside Services	2,401.3	1,861.5	1,751.7	3,613.2
6500	Travel In-State	76.5	782.4	2.1	784.5
600	Travel Out-Of-State	44.4	103.6	-	103.6
6800	Aid To Organizations & Individuals	-	24,900.0	(24,900.0)	
7000	Other Operating Expenditures	8,939.2	11,743.6	-	11,743.0
3400	Capital Equipment	111.9	200.0	-	200.0
3500	Non-Capital Equipment	428.9	125.0	-	125.0
9000	Cost Allocation & Indirect Costs	1,963.1	3,420.9	270.0	3,690.9
9100	Transfers-Out	367.3	335.5	14,500.0	14,835.5
	Expenditure Categories Total:	30,804.8	64,128.1	5,002.5	69,130.6
Fund	Source				
Appropr	iated Funds				
AA1000	General Fund (Appropriated)	(0.0)	-	14,500.0	14,500.0
EV2082	DEQ Emissions Inspection Fund (Appropriated)	59.0	777.3	-	777.3
EV2178	Hazardous Waste Management Fund (Appropriated)	468.6	662.3	-	662.3
EV2226	Air Quality Fund (Appropriated)	663.8	1,031.3	-	1,031.3
EV2289	Recycling Fund (Appropriated)	102.6	224.4	-	224.4
EV2328	Permit Administration Fund (Appropriated)	103.2	1,280.3	-	1,280.3
EV3110	Solid Waste Fee Fund (Appropriated)	559.1	375.1	-	375.
	Water Quality Fee Fund (Appropriated)	1,763.4	3,606.2	-	3,606.2
EV4100		(0,0)	-	1,002.5	1,002.5
EV4100 EV4150	Safe Drinking Water Program Fund (Appropriated)	(0.0)		,	
		(0.0)	18,926.5	14,500.0	33,426.5

PCC Summary

Agency:	Department of Environmental Quality	
Program:	Support	

		FY 2023 Actuals	FY 2024 Expenditure Plan	FY 2025 Funding Issue	FY 2025 Total Request
Non-App	propriated Funds				
EV2000	Federal Grants Fund (Non-Appropriated)	1,055.9	998.4	-	998.4
EV2221	Water Quality Assurance Revolving Fund (Non-Appropriated)	702.0	1,061.3	-	1,061.3
EV2271	Underground Storage Tank Revolving Fund (Non-Appropriated)	6,085.3	9,721.4	-	9,721.4
EV2308	Monitoring Assistance Fund (Non- Appropriated)	35.5	21.3	-	21.3
EV2449	Employee Recognition Fund (Non- Appropriated)	1.3	1.4	-	1.4
EV2500	IGA and ISA Fund (Non-Appropriated)	480.8	440.9	-	440.9
EV2985	Coronavirus State and Local Fiscal Recovery Fund (Non-Appropriated)	-	25,000.0	(25,000.0)	-
	Non-Appropriated Funds Total:	8,360.7	37,244.7	(25,000.0)	12,244.7
	Support Summary Total:	30,804.8	64,128.1	5,002.5	69,130.6

Program	n: Air Quality				
Progra	am Summary	FY 2023 Actuals	FY 2024 Expenditure Plan	FY 2025 Funding Issue	FY 2025 Total Request
EVA-2-1	Monitoring & Assessment	4,225.4	4,346.7	200.0	4,546.7
EVA-2-2	Facility Emissions Control	3,943.9	5,647.5	-	5,647.5
EVA-2-3	Air Improvement Planning	3,461.0	4,321.4	760.5	5,081.9
EVA-2-4	Oil & Gas	1,719.5	11,167.1	-	11,167.1
EVA-2-5	Vehicle Emissions Control	7,039.8	5,145.7	4,653.6	9,799.3
EVA-2-6	SLI Emissions Control Contractor Payments	22,947.9	26,219.5	-	26,219.5
	Air Quality Summary Total:	43,337.6	56,847.9	5,614.1	62,462.0
Expen	diture Categories				
FTE	FTE	102.2	99.7	-	99.7
6000	Personal Services	6,585.3	7,927.7	370.5	8,298.2
6100	Employee Related Expenditures	2,439.9	2,945.3	144.5	3,089.8
	Subtotal Personal Services and ERE	9,025.2	10,873.0	515.0	11,388.0
6200	Professional & Outside Services	27,362.4	35,556.1	2,897.2	38,453.3
6500	Travel In-State	272.5	115.1	38.0	153.1
6600	Travel Out-Of-State	33.4	62.0	-	62.0
6800	Aid To Organizations & Individuals	2,039.8	3,056.3	443.6	3,499.9
7000	Other Operating Expenditures	376.4	1,184.8	17.0	1,201.8
8400	Capital Equipment	124.6	271.7	-	271.7
8500	Non-Capital Equipment	41.9	40.2	-	40.2
9000	Cost Allocation & Indirect Costs	4,061.3	5,688.7	1,703.3	7,392.0
9100	Transfers-Out	-	-	-	
	Expenditure Categories Total:	43,337.6	56,847.9	5,614.1	62,462.0
	Source				
which	iated Funds				
EV2082	DEQ Emissions Inspection Fund (Appropriated)	27,238.5	29,701.5	1,310.0	31,011.5
EV2226	Air Quality Fund (Appropriated)	4,015.1	4,637.0	4,304.1	8,941.1
EV2328	Permit Administration Fund (Appropriated)	4,254.1	5,857.4		5,857.4
Non-App	Appropriated Funds Total:	35,507.7	40,195.9	5,614.1	45,810.0
-		5,115.5	15,020.8		15,020.8

Agency	r: Department of Environmental Quality							
Program	m: Air Quality							
		FY 2023 Actuals	FY 2024 Expenditure Plan	FY 2025 Funding Issue	FY 2025 Total Request			
Non-App	propriated Funds							
EV2365	Voluntary Vehicle Repair & Retrofit Program Fund (Non-Appropriated)	2,714.5	1,631.2	-	1,631.2			
	Non-Appropriated Funds Total:	7,829.9	16,652.0	-	16,652.0			
	Air Quality Summary Total:	43,337.6	56,847.9	5,614.1	62,462.0			

Agency:

Department of Environmental Quality

Program:

Waste Programs

Progra	am Summary	FY 2023 Actuals	FY 2024 Expenditure Plan	FY 2025 Funding Issue	FY 2025 Total Request
EVA-3-1	Solid Waste	3,539.9	7,035.2	1,105.4	8,140.6
EVA-3-2	Hazardous Waste	2,381.2	2,617.0	184.6	2,801.6
EVA-3-3	Emergency Response	1,646.6	1,816.8	142.2	1,959.0
EVA-3-4	UST and Leaking UST	31,513.3	40,961.6	-	40,961.6
EVA-3-5	WQARF	5,221.6	21,330.0	1,400.0	22,730.0
EVA-3-6	Voluntary Remediation	808.8	1,096.9	-	1,096.9
EVA-3-7	Brownfields	1,105.4	1,353.6	-	1,353.6
EVA-3-8	Federal Projects	2,142.9	6,283.8	-	6,283.8
EVA-3-9	SLI WQARF Priority Site Remediation	8,750.9	10,460.0	-	10,460.0
	Waste Programs Summary Total:	57,110.6	92,954.9	2,832.2	95,787.1
Exper	nditure Categories				
FTE	FTE	139.6	156.1	-	156.1
6000	Personal Services	8,987.0	11,753.7	(296.6)	11,457.1
6100	Employee Related Expenditures	3,377.9	4,484.9	(147.2)	4,337.7
	Subtotal Personal Services and ERE	12,364.8	16,238.6	(443.8)	15,794.8
6200	Professional & Outside Services	20,369.7	28,042.1	163.1	28,205.2
6500	Travel In-State	160.7	64.2	7.2	71.4
6600	Travel Out-Of-State	25.3	73.2	5.6	78.8
6800	Aid To Organizations & Individuals	16,154.3	22,810.1	2,000.0	24,810.1
7000	Other Operating Expenditures	667.5	2,602.0	172.5	2,774.5
8400	Capital Equipment	414.3	-	-	-
8500	Non-Capital Equipment	8.2	7.7	-	7.7
9000	Cost Allocation & Indirect Costs	5,557.2	7,807.0	(472.4)	7,334.6
9100	Transfers-Out	1,388.7	15,310.0	1,400.0	16,710.0
	Expenditure Categories Total:	57,110.6	92,954.9	2,832.2	95,787.1
Fund	Source				
Appropr	riated Funds				
AA1000	General Fund (Appropriated)	-	15,000.0	2,505.4	17,505.4
EV2178	Hazardous Waste Management Fund (Appropriated)	1,137.9	1,277.1	184.6	1,461.7
EV2226	Air Quality Fund (Appropriated)	108.6	170.3	-	170.3
EV2289	Recycling Fund (Appropriated)	2,166.3	4,291.5	0.0	4,291.5
EV2328	Permit Administration Fund (Appropriated)	81.6	119.1	-	119.1
Date Print	ted: 8/30/2023 8:43:47 AM P	CC Summary	All c	ollars are presented in	thousands (not FTE)

Agency:	Department of Environmental Quality
Program:	Waste Programs

		FY 2023 Actuals	FY 2024 Expenditure Plan	FY 2025 Funding Issue	FY 2025 Total Request
Appropr	iated Funds				
EV3031	Emergency Response Fund (Appropriated)	475.7	132.8	142.2	275.0
EV3110	Solid Waste Fee Fund (Appropriated)	1,370.0	2,209.8	-	2,209.8
EV4100	Water Quality Fee Fund (Appropriated)	26.3	176.2	-	176.2
EV9000	Indirect Cost Recovery Fund (Appropriated)	19.3	53.1	-	53.1
	Appropriated Funds Total:	5,385.7	23,429.9	2,832.2	26,262.1
Non-App	propriated Funds				
EV2000	Federal Grants Fund (Non-Appropriated)	6,282.3	11,978.1	-	11,978.1
EV2221	Water Quality Assurance Revolving Fund (Non-Appropriated)	14,133.0	16,257.1	-	16,257.1
EV2271	Underground Storage Tank Revolving Fund (Non-Appropriated)	30,583.4	39,882.8	-	39,882.8
EV2500	IGA and ISA Fund (Non-Appropriated)	331.7	1,043.7	-	1,043.7
EV2563	Institutional & Engineering Control Fund (Non-Appropriated)	14.9	-	-	-
EV2564	Voluntary Remediation Fund (Non- Appropriated)	379.4	363.3	-	363.3
EV3006	Specific Site Judgment Fund (Non- Appropriated)	0.2	-	-	-
	Non-Appropriated Funds Total:	51,724.9	69,525.0	-	69,525.0
	Waste Programs Summary Total:	57,110.6	92,954.9	2,832.2	95,787.1

 Agency:
 Department of Environmental Quality

 Program:
 Water Quality

Progra	am Summary	FY 2023 Actuals	FY 2024 Expenditure Plan	FY 2025 Funding Issue	FY 2025 Total Request
EVA-4-1	Groundwater Protection	6,765.8	15,351.4	-	15,351.4
EVA-4-2	Surface Water Protection	4,023.4	5,434.3	-	5,434.3
EVA-4-3	Surface Water Quality Improvement Planning	7,799.9	9,633.4	-	9,633.4
EVA-4-4	Safe Drinking Water	6,578.8	3,765.3	1,589.3	5,354.6
EVA-4-5	Water Re-Use	344.3	675.5	-	675.5
EVA-4-6	SLI Safe Drinking Water	1,305.7	1,991.8	(1,991.8)	0.0
EVA-4-7	SLI Direct Potable Reuse of Treated Wastewater Program	1,098.4	1,500.0	(1,500.0)	-
EVA-4-8	SLI Water Quality Fee Fund Deposit	6,400.0	9,500.0	-	9,500.0
EVA-4-9	SLI PFAS Mitigation	-	5,000.0	(5,000.0)	-
	Water Quality Summary Total:	34,316.3	52,851.7	(6,902.5)	45,949.2
Expen	diture Categories				
FTE	FTE	147.5	136.8	-	136.8
6000	Personal Services	9,656.3	11,036.9	(724.9)	10,312.0
6100	Employee Related Expenditures	3,516.2	4,010.8	(268.3)	3,742.5
	Subtotal Personal Services and ERE	13,172.5	15,047.7	(993.2)	14,054.5
6200	Professional & Outside Services	7,742.6	13,430.8	(5,145.1)	8,285.7
6500	Travel In-State	229.8	112.6	(8.1)	104.5
6600	Travel Out-Of-State	52.4	94.4	(25.0)	69.4
6800	Aid To Organizations & Individuals	297.5	826.1	-	826.1
7000	Other Operating Expenditures	395.2	7,093.2	(3.5)	7,089.7
8400	Capital Equipment	85.0	100.0	-	100.0
8500	Non-Capital Equipment	13.6	19.3	-	19.3
9000	Cost Allocation & Indirect Costs	5,927.6	6,507.6	(727.6)	5,780.0
9100	Transfers-Out	6,400.0	9,620.0	-	9,620.0
	Expenditure Categories Total:	34,316.3	52,851.7	(6,902.5)	45,949.2
	Source				
Appropr	iated Funds				
AA1000	General Fund (Appropriated)	7,498.4	16,000.0	(6,500.0)	9,500.0
EV4100	Water Quality Fee Fund (Appropriated)	10,594.6	24,070.8	(0.0)	24,070.8
EV4150	Safe Drinking Water Program Fund (Appropriated)	1,305.7	1,991.8	(402.5)	1,589.3

Agency	: Department of Environmental	Quality			
Program	n: Water Quality				
		FY 2023 Actuals	FY 2024 Expenditure Plan	FY 2025 Funding Issue	FY 2025 Total Request
Appropr	iated Funds				
	Appropriated Funds Total:	19,398.7	42,062.6	(6,902.5)	35,160.1
Non-App	propriated Funds				
EV2000	Federal Grants Fund (Non-Appropriated)	6,171.9	7,459.3	-	7,459.3
EV2221	Water Quality Assurance Revolving Fund (Non-Appropriated)	1,435.3	1,930.2	-	1,930.2
EV2271	Underground Storage Tank Revolving Fund (Non-Appropriated)	2,551.5	462.2	-	462.2
EV2308	Monitoring Assistance Fund (Non- Appropriated)	458.1	837.4	-	837.4
EV2500	IGA and ISA Fund (Non-Appropriated)	4,300.8	100.0	-	100.0
	Non-Appropriated Funds Total:	14,917.6	10,789.1	-	10,789.1
	Water Quality Summary Total:	34,316.3	52,851.7	(6,902.5)	45,949.2

Agenc	y: Department of Environmental Qu	uality			
Progra	m: Support				
Fund:	AA1000 General Fund (Appropriated)				
Prog	ram Expenditures	FY 2023 Actuals	FY 2024 Expenditure Plan	FY 2025 Funding Issue	FY 2025 Total Request
EVA-1-1	Support	(0.0)	-	14,500.0	14,500.0
	General Fund (Appropriated) Summary Total:	(0.0)	-	14,500.0	14,500.0
Appr	opriated Funding				
6000	Personal Services	-	-	-	-
6100	Employee Related Expenditures	(0.0)	-	-	-
	Subtotal Personal Services and ERE	(0.0)	-	-	-
6200	Professional & Outside Services	-	-	-	-
6500	Travel In-State	-	-	-	-
6600	Travel Out-Of-State	-	-	-	-
6800	Aid To Organizations & Individuals	-	-	-	-
7000	Other Operating Expenditures	-	-	-	-
8400	Capital Equipment	-	-	-	-
8500	Non-Capital Equipment	-	-	-	-
9000	Cost Allocation & Indirect Costs	-	-	-	-
9100	Transfers-Out	-	-	14,500.0	14,500.0
	Expenditure Categories Total:	(0.0)	-	14,500.0	14,500.0
	Fund AA1000 - A Total:	(0.0)	-	14,500.0	14,500.0

Agency	Department of Environmental Q	uality			
Progra	m: Support				
Fund:	EV2000 Federal Grants Fund (Non-Appr	opriated)			
Progr	am Expenditures	FY 2023 Actuals	FY 2024 Expenditure Plan	FY 2025 Funding Issue	FY 2025 Total Request
EVA-1-1	Support	1,055.9	998.4	-	998.4
	Federal Grants Fund (Non-Appropriated) Summary Total:	1,055.9	998.4	-	998.4
Non-A	Appropriated Funding				
6000	Personal Services	428.5	361.5	-	361.5
6100	Employee Related Expenditures	153.9	130.6	-	130.6
	Subtotal Personal Services and ERE	582.4	492.1	-	492.1
6200	Professional & Outside Services	-	44.5	-	44.5
6500	Travel In-State	-	-	-	-
6600	Travel Out-Of-State	-	1.6	-	1.6
6800	Aid To Organizations & Individuals	-	-	-	-
7000	Other Operating Expenditures	211.5	285.5	-	285.5
8400	Capital Equipment	-	-	-	-
8500	Non-Capital Equipment	-	-	-	-
9000	Cost Allocation & Indirect Costs	262.1	174.7	-	174.7
9100	Transfers-Out	-	-	-	-
	Expenditure Categories Total:	1,055.9	998.4	-	998.4
	Fund EV2000 - N Total:	1,055.9	998.4	-	998.4

Agency	C Department of Environmental Qu	uality			
Progra	m: Support				
Fund:	EV2082 DEQ Emissions Inspection Fund	(Appropriated)		
Progr	am Expenditures	FY 2023 Actuals	FY 2024 Expenditure Plan	FY 2025 Funding Issue	FY 2025 Total Request
EVA-1-1	Support	59.0	777.3	-	777.3
D	EQ Emissions Inspection Fund (Appropriated) Summary Total:	59.0	777.3	-	777.3
Appro	opriated Funding				
6000	Personal Services	26.0	387.6	-	387.6
6100	Employee Related Expenditures	9.0	150.4	-	150.4
	Subtotal Personal Services and ERE	35.0	538.0	-	538.0
6200	Professional & Outside Services	0.7	0.6	-	0.6
6500	Travel In-State	-	-	-	-
6600	Travel Out-Of-State	-	-	-	-
6800	Aid To Organizations & Individuals	-	-	-	-
7000	Other Operating Expenditures	7.5	39.6	-	39.6
8400	Capital Equipment	-	-	-	-
8500	Non-Capital Equipment	-	-	-	-
9000	Cost Allocation & Indirect Costs	15.7	199.1	-	199.1
9100	Transfers-Out	-	-	-	-
	Expenditure Categories Total:	59.0	777.3	-	777.3
	Fund EV2082 - A Total:	59.0	777.3	-	777.3

Agency	Department of Environmental Qu	uality				
Program	m: Support					
Fund: EV2178 Hazardous Waste Management Fund (Appropriated)						
Progra	am Expenditures	FY 2023 Actuals	FY 2024 Expenditure Plan	FY 2025 Funding Issue	FY 2025 Total Request	
EVA-1-1	Support	468.6	662.3		662.3	
	Hazardous Waste Management Fund (Appropriated) Summary Total:	468.6	662.3	-	662.3	
Appro	opriated Funding					
6000	Personal Services	231.3	354.9	-	354.9	
6100	Employee Related Expenditures	85.6	127.0	-	127.0	
	Subtotal Personal Services and ERE	316.9	481.9	-	481.9	
6200	Professional & Outside Services	0.8	1.4	-	1.4	
6500	Travel In-State	0.6	0.6	-	0.6	
6600	Travel Out-Of-State	-	-	-	-	
6800	Aid To Organizations & Individuals	-	-	-	-	
7000	Other Operating Expenditures	7.7	-	-	-	
8400	Capital Equipment	-	-	-	-	
8500	Non-Capital Equipment	-	-	-	-	
9000	Cost Allocation & Indirect Costs	142.6	178.4	-	178.4	
9100	Transfers-Out	-	-	-	-	
	Expenditure Categories Total:	468.6	662.3	-	662.3	
	Fund EV2178 - A Total:	468.6	662.3	-	662.3	

Agenc	y: Department of Environmental Qu	uality					
Progra	im: Support						
Fund: EV2221 Water Quality Assurance Revolving Fund (Non-Appropriated)							
Prog	ram Expenditures	FY 2023 Actuals	FY 2024 Expenditure Plan	FY 2025 Funding Issue	FY 2025 Total Request		
EVA-1-1	Support	702.0	1,061.3	-	1,061.3		
١	Water Quality Assurance Revolving Fund (Non- Appropriated) Summary Total:	702.0	1,061.3	-	1,061.3		
Non-	Appropriated Funding						
6000	Personal Services	349.9	559.7	-	559.7		
6100	Employee Related Expenditures	126.1	211.3	-	211.3		
	Subtotal Personal Services and ERE	476.1	771.0	-	771.0		
6200	Professional & Outside Services	0.1	0.6	-	0.6		
6500	Travel In-State	0.7	-	-	-		
6600	Travel Out-Of-State	-	-	-	-		
6800	Aid To Organizations & Individuals	-	-	-	-		
7000	Other Operating Expenditures	10.8	4.4	-	4.4		
8400	Capital Equipment	-	-	-	-		
8500	Non-Capital Equipment	-	-	-	-		
9000	Cost Allocation & Indirect Costs	214.2	285.3	-	285.3		
9100	Transfers-Out	-	-	-	-		
	Expenditure Categories Total:	702.0	1,061.3	-	1,061.3		
	Fund EV2221 - N Total:	702.0	1,061.3	-	1,061.3		

Agenc	y: Department of Environmental Qu	uality			
Progra	m: Support				
Fund:	EV2226 Air Quality Fund (Appropriated)				
Prog	ram Expenditures	FY 2023 Actuals	FY 2024 Expenditure Plan	FY 2025 Funding Issue	FY 2025 Total Request
EVA-1-1	Support	663.8	1,031.3	-	1,031.3
A	ir Quality Fund (Appropriated) Summary Total:	663.8	1,031.3	-	1,031.3
Appr	opriated Funding				
6000	Personal Services	305.8	550.5	-	550.5
6100	Employee Related Expenditures	105.5	195.4	-	195.4
	Subtotal Personal Services and ERE	411.3	745.9	-	745.9
6200	Professional & Outside Services	0.6	0.6	-	0.6
6500	Travel In-State	2.0	0.6	-	0.6
6600	Travel Out-Of-State	-	1.0	-	1.0
6800	Aid To Organizations & Individuals	-	-	-	-
7000	Other Operating Expenditures	64.8	7.2	-	7.2
8400	Capital Equipment	-	-	-	-
8500	Non-Capital Equipment	-	-	-	-
9000	Cost Allocation & Indirect Costs	185.1	276.0	-	276.0
9100	Transfers-Out	-	-	-	-
	Expenditure Categories Total:	663.8	1,031.3	<u> </u>	1,031.3
	Fund EV2226 - A Total:	663.8	1,031.3	-	1,031.3

Agenc	y: Department of Environmental Q	uality			
Progra	m: Support				
Fund:	EV2271 Underground Storage Tank Rev	olving Fund (No	on-Appropriated)		
Prog	ram Expenditures	FY 2023 Actuals	FY 2024 Expenditure Plan	FY 2025 Funding Issue	FY 2025 Total Request
EVA-1-1	Support	6,085.3	9,721.4	-	9,721.4
Un	derground Storage Tank Revolving Fund (Non- Appropriated) Summary Total:	6,085.3	9,721.4	-	9,721.4
Non-	Appropriated Funding				
6000	Personal Services	919.1	1,661.3	-	1,661.3
6100	Employee Related Expenditures	344.3	607.2	-	607.2
	Subtotal Personal Services and ERE	1,263.4	2,268.5	-	2,268.5
6200	Professional & Outside Services	1,423.5	151.4	-	151.4
6500	Travel In-State	1.3	0.9	-	0.9
6600	Travel Out-Of-State	-	-	-	-
6800	Aid To Organizations & Individuals	-	-	-	-
7000	Other Operating Expenditures	2,339.7	6,375.6	-	6,375.6
8400	Capital Equipment	108.2	-	-	-
8500	Non-Capital Equipment	356.2	75.0	-	75.0
9000	Cost Allocation & Indirect Costs	568.6	850.0	-	850.0
9100	Transfers-Out	24.4	-	-	-
	Expenditure Categories Total:	6,085.3	9,721.4	-	9,721.4
	Fund EV2271 - N Total:	6,085.3	9,721.4	-	9,721.4

Agenc	y: Department of Environmental Qu	ality			
Progra	m: Support				
Fund:	EV2289 Recycling Fund (Appropriated)				
Prog	ram Expenditures	FY 2023 Actuals	FY 2024 Expenditure Plan	FY 2025 Funding Issue	FY 2025 Total Request
EVA-1-1	Support	102.6	224.4	-	224.4
I	Recycling Fund (Appropriated) Summary Total:	102.6	224.4	-	224.4
Appr	opriated Funding				
6000	Personal Services	52.9	118.6	-	118.6
6100	Employee Related Expenditures	17.9	45.2	-	45.2
	Subtotal Personal Services and ERE	70.7	163.8	-	163.8
6200	Professional & Outside Services	-	-	-	-
6500	Travel In-State	-	-	-	-
6600	Travel Out-Of-State	-	-	-	-
6800	Aid To Organizations & Individuals	-	-	-	-
7000	Other Operating Expenditures	-	-	-	-
8400	Capital Equipment	-	-	-	-
8500	Non-Capital Equipment	-	-	-	-
9000	Cost Allocation & Indirect Costs	31.8	60.6	-	60.6
9100	Transfers-Out	-	-	-	-
	Expenditure Categories Total:	102.6	224.4	<u> </u>	224.4
	Fund EV2289 - A Total:	102.6	224.4	-	224.4

Agenc	y: Department of Environmental Qu	uality			
Progra	im: Support				
Fund:	EV2308 Monitoring Assistance Fund (No	n-Appropriated	1)		
Prog	ram Expenditures	FY 2023 Actuals	FY 2024 Expenditure Plan	FY 2025 Funding Issue	FY 2025 Total Request
EVA-1-1	Support	35.5	21.3	-	21.3
Μ	lonitoring Assistance Fund (Non-Appropriated) Summary Total:	35.5	21.3	-	21.3
Non-	Appropriated Funding				
6000	Personal Services	18.5	11.2	-	11.2
6100	Employee Related Expenditures	6.0	4.4	-	4.4
	Subtotal Personal Services and ERE	24.5	15.6	-	15.6
6200	Professional & Outside Services	-	-	-	-
6500	Travel In-State	-	-	-	-
6600	Travel Out-Of-State	-	-	-	-
6800	Aid To Organizations & Individuals	-	-	-	-
7000	Other Operating Expenditures	-	-	-	-
8400	Capital Equipment	-	-	-	-
8500	Non-Capital Equipment	-	-	-	-
9000	Cost Allocation & Indirect Costs	11.0	5.7	-	5.7
9100	Transfers-Out	-	-	-	-
	Expenditure Categories Total:	35.5	21.3	-	21.3
	Fund EV2308 - N Total:	35.5	21.3	-	21.3

Agency	: Department of Environmental Qu	uality			
Program	n: Support				
Fund:	EV2328 Permit Administration Fund (App	propriated)			
Progra	am Expenditures	FY 2023 Actuals	FY 2024 Expenditure Plan	FY 2025 Funding Issue	FY 2025 Total Request
EVA-1-1	Support	103.2	1,280.3	-	1,280.3
	Permit Administration Fund (Appropriated) Summary Total:	103.2	1,280.3	-	1,280.3
Appro	priated Funding				
6000	Personal Services	28.4	588.0	-	588.0
6100	Employee Related Expenditures	9.7	228.1	-	228.1
	Subtotal Personal Services and ERE	38.2	816.1	-	816.1
6200	Professional & Outside Services	1.1	1.4	-	1.4
6500	Travel In-State	-	0.2	-	0.2
6600	Travel Out-Of-State	-	-	-	-
6800	Aid To Organizations & Individuals	-	-	-	-
7000	Other Operating Expenditures	45.1	160.6	-	160.6
8400	Capital Equipment	-	-	-	-
8500	Non-Capital Equipment	1.6	-	-	-
9000	Cost Allocation & Indirect Costs	17.2	302.0	-	302.0
9100	Transfers-Out	-	-	-	-
	Expenditure Categories Total:	103.2	1,280.3	-	1,280.3
	Fund EV2328 - A Total:	103.2	1,280.3	-	1,280.3

Agenc	y: Department of Environmental Q	uality			
Progra	m: Support				
Fund:	EV2449 Employee Recognition Fund (No	on-Appropriated	(k		
Prog	ram Expenditures	FY 2023 Actuals	FY 2024 Expenditure Plan	FY 2025 Funding Issue	FY 2025 Total Request
EVA-1-1	Support	1.3	1.4	-	1.4
E	mployee Recognition Fund (Non-Appropriated) Summary Total:	1.3	1.4	-	1.4
Non-	Appropriated Funding				
6000	Personal Services	-	-	-	-
6100	Employee Related Expenditures	-	-	-	-
	Subtotal Personal Services and ERE	-	-	-	-
6200	Professional & Outside Services	-	-	-	-
6500	Travel In-State	-	-	-	-
6600	Travel Out-Of-State	-	-	-	-
6800	Aid To Organizations & Individuals	-	-	-	-
7000	Other Operating Expenditures	1.3	1.4	-	1.4
8400	Capital Equipment	-	-	-	-
8500	Non-Capital Equipment	-	-	-	-
9000	Cost Allocation & Indirect Costs	-	-	-	-
9100	Transfers-Out	-	-	-	-
	Expenditure Categories Total:	1.3	1.4	-	1.4
	Fund EV2449 - N Total:	1.3	1.4	-	1.4

Agenc	y: Department of Environmental Qu	uality			
Progra	m: Support				
Fund:	EV2500 IGA and ISA Fund (Non-Appropr	iated)			
Prog	ram Expenditures	FY 2023 Actuals	FY 2024 Expenditure Plan	FY 2025 Funding Issue	FY 2025 Total Request
EVA-1-1	Support	480.8	440.9	-	440.9
IC	GA and ISA Fund (Non-Appropriated) Summary Total:	480.8	440.9	-	440.9
Non-	Appropriated Funding				
6000	Personal Services	180.1	185.3	-	185.3
6100	Employee Related Expenditures	70.9	72.8	-	72.8
	Subtotal Personal Services and ERE	251.0	258.1	-	258.1
6200	Professional & Outside Services	175.4	55.0	-	55.0
6500	Travel In-State	1.0	-	-	-
6600	Travel Out-Of-State	15.6	47.1	-	47.1
6800	Aid To Organizations & Individuals	-	-	-	-
7000	Other Operating Expenditures	4.6	16.8	-	16.8
8400	Capital Equipment	-	-	-	-
8500	Non-Capital Equipment	3.2	-	-	-
9000	Cost Allocation & Indirect Costs	-	33.9	-	33.9
9100	Transfers-Out	30.0	30.0	-	30.0
	Expenditure Categories Total:	480.8	440.9	-	440.9
	Fund EV2500 - N Total:	480.8	440.9	-	440.9

Agency	Department of Environmental	Quality					
Progra	m: Support						
Fund: EV2985 Coronavirus State and Local Fiscal Recovery Fund (Non-Appropriated)							
Progr	am Expenditures	FY 2023 Actuals	FY 2024 Expenditure Plan	FY 2025 Funding Issue	FY 2025 Total Request		
EVA-1-1	Support	-	25,000.0	(25,000.0)	-		
	Coronavirus State and Local Fiscal Recovery Fund (Non-Appropriated) Summary Total:	-	25,000.0	(25,000.0)	-		
Non-A	Appropriated Funding						
6000	Personal Services	-	-	-	-		
6100	Employee Related Expenditures	-	-	-	-		
	Subtotal Personal Services and ERE	-	-	-	-		
6200	Professional & Outside Services	-	100.0	(100.0)	-		
6500	Travel In-State	-	-	-	-		
6600	Travel Out-Of-State	-	-	-	-		
6800	Aid To Organizations & Individuals	-	24,900.0	(24,900.0)	-		
7000	Other Operating Expenditures	-	-	-	-		
8400	Capital Equipment	-	-	-	-		
8500	Non-Capital Equipment	-	-	-	-		
9000	Cost Allocation & Indirect Costs	-	-	-	-		
9100	Transfers-Out	-	-	-	-		
	Expenditure Categories Total:	-	25,000.0	(25,000.0)	-		
	Fund EV2985 - N Total:	-	25,000.0	(25,000.0)	-		

Agenc	y: Department of Environmental Qu	uality			
Progra	m: Support				
Fund:	EV3110 Solid Waste Fee Fund (Appropri	ated)			
Prog	ram Expenditures	FY 2023 Actuals	FY 2024 Expenditure Plan	FY 2025 Funding Issue	FY 2025 Total Request
EVA-1-1	Support	559.1	375.1	-	375.1
:	Solid Waste Fee Fund (Appropriated) Summary Total:	559.1	375.1	-	375.1
Appr	opriated Funding				
6000	Personal Services	191.1	200.9	-	200.9
6100	Employee Related Expenditures	67.9	70.5	-	70.5
	Subtotal Personal Services and ERE	259.1	271.4	-	271.4
6200	Professional & Outside Services	1.1	1.1	-	1.1
6500	Travel In-State	0.8	0.6	-	0.6
6600	Travel Out-Of-State	-	-	-	-
6800	Aid To Organizations & Individuals	-	-	-	-
7000	Other Operating Expenditures	181.5	1.5	-	1.5
8400	Capital Equipment	-	-	-	-
8500	Non-Capital Equipment	-	-	-	-
9000	Cost Allocation & Indirect Costs	116.6	100.5	-	100.5
9100	Transfers-Out	-	-	-	-
	Expenditure Categories Total:	559.1	375.1	-	375.1
	Fund EV3110 - A Total:	559.1	375.1	-	375.1

Agenc	y: Department of Environmental Q	uality			
Progra	m: Support				
Fund:	EV4100 Water Quality Fee Fund (Approp	oriated)			
Prog	ram Expenditures	FY 2023 Actuals	FY 2024 Expenditure Plan	FY 2025 Funding Issue	FY 2025 Total Request
EVA-1-1	Support	1,763.4	3,606.2	-	3,606.2
W	ater Quality Fee Fund (Appropriated) Summary Total:	1,763.4	3,606.2	-	3,606.2
Appr	opriated Funding				
6000	Personal Services	652.1	1,892.4	-	1,892.4
6100	Employee Related Expenditures	232.8	675.5	-	675.5
	Subtotal Personal Services and ERE	884.9	2,567.9	-	2,567.9
6200	Professional & Outside Services	86.1	64.8	-	64.8
6500	Travel In-State	1.4	9.6	-	9.6
6600	Travel Out-Of-State	-	-	-	-
6800	Aid To Organizations & Individuals	-	-	-	-
7000	Other Operating Expenditures	392.9	9.2	-	9.2
8400	Capital Equipment	-	-	-	-
8500	Non-Capital Equipment	-	-	-	-
9000	Cost Allocation & Indirect Costs	398.2	954.7	-	954.7
9100	Transfers-Out	-	-	-	-
	Expenditure Categories Total:	1,763.4	3,606.2	-	3,606.2
	Fund EV4100 - A Total:	1,763.4	3,606.2	-	3,606.2

Agency	Department of Environmental Qu	ality			
Program	m: Support				
Fund:	EV4150 Safe Drinking Water Program Fu	nd (Appropriat	ed)		
Progr	am Expenditures	FY 2023 Actuals	FY 2024 Expenditure Plan	FY 2025 Funding Issue	FY 2025 Total Request
EVA-1-1	Support	(0.0)	-	1,002.5	1,002.5
	Safe Drinking Water Program Fund (Appropriated) Summary Total:	(0.0)	-	1,002.5	1,002.5
Appro	opriated Funding				
6000	Personal Services	(0.0)	-	543.8	543.8
6100	Employee Related Expenditures	(0.0)	-	185.8	185.8
	Subtotal Personal Services and ERE	(0.0)	-	729.6	729.6
6200	Professional & Outside Services	0.0	-	0.8	0.8
6500	Travel In-State	(0.0)	-	2.1	2.1
6600	Travel Out-Of-State	-	-	-	-
6800	Aid To Organizations & Individuals	-	-	-	-
7000	Other Operating Expenditures	0.0	-	-	-
8400	Capital Equipment	-	-	-	-
8500	Non-Capital Equipment	-	-	-	-
9000	Cost Allocation & Indirect Costs	0.0	-	270.0	270.0
9100	Transfers-Out	-	-	-	-
	Expenditure Categories Total:	(0.0)	-	1,002.5	1,002.5
	Fund EV4150 - A Total:	(0.0)	-	1,002.5	1,002.5

Agency	: Department of Environmental Q	luality						
Program	n: Support							
Fund: EV9000 Indirect Cost Recovery Fund (Appropriated)								
Progra	am Expenditures	FY 2023 Actuals	FY 2024 Expenditure Plan	FY 2025 Funding Issue	FY 2025 Total Request			
EVA-1-1	Support	18,724.4	18,926.5	14,500.0	33,426.5			
	Indirect Cost Recovery Fund (Appropriated) Summary Total:	18,724.4	18,926.5	14,500.0	33,426.5			
Appro	priated Funding							
6000	Personal Services	8,797.8	8,478.5	9,100.1	17,578.6			
6100	Employee Related Expenditures	3,061.0	2,786.8	3,549.0	6,335.8			
	Subtotal Personal Services and ERE	11,858.8	11,265.3	12,649.1	23,914.4			
6200	Professional & Outside Services	711.7	1,440.1	1,850.9	3,291.0			
6500	Travel In-State	68.8	769.9	-	769.9			
6600	Travel Out-Of-State	28.8	53.9	-	53.9			
6800	Aid To Organizations & Individuals	-	-	-	-			
7000	Other Operating Expenditures	5,671.7	4,841.8	-	4,841.8			
8400	Capital Equipment	3.6	200.0	-	200.0			
8500	Non-Capital Equipment	67.9	50.0	-	50.0			
9000	Cost Allocation & Indirect Costs	-	-	-	-			
9100	Transfers-Out	312.9	305.5	-	305.5			
	Expenditure Categories Total:	18,724.4	18,926.5	14,500.0	33,426.5			
	Fund EV9000 - A Total:	18,724.4	18,926.5	14,500.0	33,426.5			
	Support Total:	30,804.8	64,128.1	5,002.5	69,130.6			

Agency	: Department of Environmental Q	uality			
Progran	n: Air Quality				
Fund:	EV2000 Federal Grants Fund (Non-Appr	opriated)			
Progra	am Expenditures	FY 2023 Actuals	FY 2024 Expenditure Plan	FY 2025 Funding Issue	FY 2025 Total Request
EVA-2-1	Monitoring & Assessment	1,970.1	2,151.5	-	2,151.5
EVA-2-2	Facility Emissions Control	161.8	341.9	-	341.9
EVA-2-3	Air Improvement Planning	1,444.8	1,595.0	-	1,595.0
EVA-2-4	Oil & Gas	1,538.7	10,920.0	-	10,920.0
EVA-2-5	Vehicle Emissions Control	-	12.4	-	12.4
	Federal Grants Fund (Non-Appropriated) Summary Total:	5,115.5	15,020.8	-	15,020.8
Non-A	ppropriated Funding				
6000	Personal Services	1,620.9	2,161.3	-	2,161.3
6100	Employee Related Expenditures	568.6	765.8	-	765.8
	Subtotal Personal Services and ERE	2,189.5	2,927.1	-	2,927.1
6200	Professional & Outside Services	919.7	9,649.4	-	9,649.4
6500	Travel In-State	79.5	20.0	-	20.0
6600	Travel Out-Of-State	7.9	4.5	-	4.5
6800	Aid To Organizations & Individuals	734.8	1,081.0	-	1,081.0
7000	Other Operating Expenditures	121.6	168.5	-	168.5
8400	Capital Equipment	44.3	222.7	-	222.7
8500	Non-Capital Equipment	32.8	12.3	-	12.3
9000	Cost Allocation & Indirect Costs	985.3	935.3	-	935.3
9100	Transfers-Out	-	-	-	-
	Expenditure Categories Total:	5,115.5	15,020.8	-	15,020.8
	Fund EV2000 - N Total:	5,115.5	15,020.8	-	15,020.8

Agency	: Department of Environmental Q	Quality			
Program	n: Air Quality				
Fund:	EV2082 DEQ Emissions Inspection Fun	d (Appropriated)		
Progra	am Expenditures	FY 2023 Actuals	FY 2024 Expenditure Plan	FY 2025 Funding Issue	FY 2025 Tota Request
EVA-2-5		4,290.5	3,482.0	1,310.0	4,792.0
EVA-2-6	SLI Emissions Control Contractor Payments	22,947.9	26,219.5	-	26,219.5
DI	EQ Emissions Inspection Fund (Appropriated) Summary Total:	27,238.5	29,701.5	1,310.0	31,011.5
Appro	priated Funding				
6000	Personal Services	1,259.2	1,337.6	-	1,337.6
6100	Employee Related Expenditures	501.1	554.0	-	554.0
	Subtotal Personal Services and ERE	1,760.4	1,891.6	-	1,891.6
6200	Professional & Outside Services	23,388.3	23,889.0	-	23,889.0
6500	Travel In-State	24.6	2.0	-	2.0
6600	Travel Out-Of-State	3.2	12.0	-	12.0
6800	Aid To Organizations & Individuals	1,234.6	1,512.1	-	1,512.1
7000	Other Operating Expenditures	34.7	21.7	-	21.7
8400	Capital Equipment	-	-	-	-
8500	Non-Capital Equipment	0.7	1.0	-	1.0
9000	Cost Allocation & Indirect Costs	792.2	2,372.1	1,310.0	3,682.1
9100	Transfers-Out	-	-	-	-
	Expenditure Categories Total:	27,238.5	29,701.5	1,310.0	31,011.5
	Fund EV2082 - A Total:	27,238.5	29,701.5	1,310.0	31,011.5

Agency	Department of Environmental Q	uality			
Program	n: Air Quality				
Fund:	EV2226 Air Quality Fund (Appropriated)				
Progra	am Expenditures	FY 2023 Actuals	FY 2024 Expenditure Plan	FY 2025 Funding Issue	FY 2025 Total Request
EVA-2-1	Monitoring & Assessment	2,051.5	1,946.7	200.0	2,146.7
EVA-2-2	Facility Emissions Control	91.1	223.3	-	223.3
EVA-2-3	Air Improvement Planning	1,837.6	2,446.9	760.5	3,207.4
EVA-2-5	Vehicle Emissions Control	34.9	20.1	3,343.6	3,363.7
Ai	r Quality Fund (Appropriated) Summary Total:	4,015.1	4,637.0	4,304.1	8,941.1
Appro	priated Funding				
6000	Personal Services	1,734.8	2,031.6	370.5	2,402.1
6100	Employee Related Expenditures	637.1	722.7	144.5	867.2
	Subtotal Personal Services and ERE	2,371.9	2,754.3	515.0	3,269.3
6200	Professional & Outside Services	222.3	186.1	2,897.2	3,083.3
6500	Travel In-State	78.9	21.6	38.0	59.6
6600	Travel Out-Of-State	11.4	20.5	-	20.5
6800	Aid To Organizations & Individuals	70.5	463.2	443.6	906.8
7000	Other Operating Expenditures	109.9	116.7	17.0	133.7
8400	Capital Equipment	77.3	35.0	-	35.0
8500	Non-Capital Equipment	5.3	7.5	-	7.5
9000	Cost Allocation & Indirect Costs	1,067.4	1,032.1	393.3	1,425.4
9100	Transfers-Out	-	-	-	-
	Expenditure Categories Total:	4,015.1	4,637.0	4,304.1	8,941.1
	Fund EV2226 - A Total:	4,015.1	4,637.0	4,304.1	8,941.1

Agency	Department of Environmental Q	uality			
Program	n: Air Quality				
Fund:	EV2328 Permit Administration Fund (Ap	propriated)			
Progra	am Expenditures	FY 2023 Actuals	FY 2024 Expenditure Plan	FY 2025 Funding Issue	FY 2025 Total Request
EVA-2-1	Monitoring & Assessment	203.8	248.5	-	248.5
EVA-2-2	Facility Emissions Control	3,690.9	5,082.3	-	5,082.3
EVA-2-3	Air Improvement Planning	178.6	279.5	-	279.5
EVA-2-4	Oil & Gas	180.8	247.1	-	247.1
	Permit Administration Fund (Appropriated) Summary Total:	4,254.1	5,857.4	-	5,857.4
Appro	priated Funding				
6000	Personal Services	1,970.3	2,397.2	-	2,397.2
6100	Employee Related Expenditures	733.1	902.8	-	902.8
	Subtotal Personal Services and ERE	2,703.4	3,300.0	-	3,300.0
6200	Professional & Outside Services	117.6	307.1	-	307.1
6500	Travel In-State	89.5	71.5	-	71.5
6600	Travel Out-Of-State	10.9	25.0	-	25.0
6800	Aid To Organizations & Individuals	-	-	-	-
7000	Other Operating Expenditures	110.2	877.9	-	877.9
8400	Capital Equipment	3.0	14.0	-	14.0
8500	Non-Capital Equipment	3.1	19.4	-	19.4
9000	Cost Allocation & Indirect Costs	1,216.5	1,242.5	-	1,242.5
9100	Transfers-Out	-	-	-	-
	Expenditure Categories Total:	4,254.1	5,857.4	<u> </u>	5,857.4
	Fund EV2328 - A Total:	4,254.1	5,857.4	-	5,857.4

Agency: Department of Environmental Qu Program: Air Quality		uality							
Fund:	EV2365 Voluntary Vehicle Repair & Retr	5 Voluntary Vehicle Repair & Retrofit Program Fund (Non-Appropriated)							
Prog	ram Expenditures	FY 2023 Actuals	FY 2024 Expenditure Plan	FY 2025 Funding Issue	FY 2025 Total Request				
EVA-2-5	– Vehicle Emissions Control	2,714.5	1,631.2	-	1,631.2				
Voluntary Vehicle Repair & Retrofit Program Fund (Non-Appropriated) Summary Total:		2,714.5	1,631.2	-	1,631.2				
Non-/	Appropriated Funding								
6000	Personal Services	-	-	-	-				
6100	Employee Related Expenditures	-	-	-	-				
	Subtotal Personal Services and ERE	-	-	-	-				
6200	Professional & Outside Services	2,714.5	1,524.5	-	1,524.5				
6500	Travel In-State	-	-	-	-				
6600	Travel Out-Of-State	-	-	-	-				
6800	Aid To Organizations & Individuals	-	-	-	-				
7000	Other Operating Expenditures	-	-	-	-				
8400	Capital Equipment	-	-	-	-				
8500	Non-Capital Equipment	-	-	-	-				
9000	Cost Allocation & Indirect Costs	-	106.7	-	106.7				
9100	Transfers-Out	-	-	-	-				
	Expenditure Categories Total:	2,714.5	1,631.2	-	1,631.2				
	Fund EV2365 - N Total:	2,714.5	1,631.2	-	1,631.2				
	Air Quality Total:	43,337.6	56,847.9	5,614.1	62,462.0				

Agency	Department of Environmental Qu	ality			
Program	m: Waste Programs				
Fund:	AA1000 General Fund (Appropriated)				
Progra	am Expenditures	FY 2023 Actuals	FY 2024 Expenditure Plan	FY 2025 Funding Issue	FY 2025 Total Request
EVA-3-1	Solid Waste	-	-	1,105.4	1,105.4
EVA-3-5	WQARF	-	15,000.0	1,400.0	16,400.0
	General Fund (Appropriated) Summary Total:	-	15,000.0	2,505.4	17,505.4
Appro	opriated Funding				
6000	Personal Services	-	-	683.2	683.2
6100	Employee Related Expenditures	-	-	233.9	233.9
	Subtotal Personal Services and ERE	-	-	917.1	917.1
6200	Professional & Outside Services	-	-	107.7	107.7
6500	Travel In-State	-	-	6.8	6.8
6600	Travel Out-Of-State	-	-	4.8	4.8
6800	Aid To Organizations & Individuals	-	-	-	-
7000	Other Operating Expenditures	-	-	27.4	27.4
8400	Capital Equipment	-	-	-	-
8500	Non-Capital Equipment	-	-	-	-
9000	Cost Allocation & Indirect Costs	-	-	41.6	41.6
9100	Transfers-Out	-	15,000.0	1,400.0	16,400.0
	Expenditure Categories Total:	-	15,000.0	2,505.4	17,505.4
	Fund AA1000 - A Total:	-	15,000.0	2,505.4	17,505.4

Agency	: Department of Environmental Q	uality			
Progran	n: Waste Programs				
Fund:	EV2000 Federal Grants Fund (Non-Appr	opriated)			
Progra	am Expenditures	FY 2023 Actuals	FY 2024 Expenditure Plan	FY 2025 Funding Issue	FY 2025 Tota Reques
EVA-3-1	Solid Waste	3.6	308.9	-	308.9
EVA-3-2	Hazardous Waste	1,101.5	1,276.2	-	1,276.2
EVA-3-3	Emergency Response	437.7	534.6	-	534.6
EVA-3-4	UST and Leaking UST	1,221.7	1,765.1	-	1,765.1
EVA-3-6	Voluntary Remediation	414.6	733.6	-	733.6
EVA-3-7	Brownfields	1,105.4	1,353.6	-	1,353.6
EVA-3-8	Federal Projects	1,997.9	6,006.1	-	6,006.1
	Federal Grants Fund (Non-Appropriated) Summary Total:	6,282.3	11,978.1	-	11,978.1
Non-A	ppropriated Funding				
6000	Personal Services	1,703.5	2,835.2	-	2,835.2
6100	Employee Related Expenditures	635.0	1,130.8	-	1,130.8
	Subtotal Personal Services and ERE	2,338.5	3,966.0	-	3,966.0
6200	Professional & Outside Services	2,526.9	5,791.5	-	5,791.5
6500	Travel In-State	14.1	30.6	-	30.6
600	Travel Out-Of-State	18.5	58.1	-	58.1
6800	Aid To Organizations & Individuals	156.3	210.1	-	210.1
7000	Other Operating Expenditures	9.9	25.6	-	25.6
3400	Capital Equipment	-	-	-	-
3500	Non-Capital Equipment	-	-	-	-
9000	Cost Allocation & Indirect Costs	1,052.3	1,728.2	-	1,728.2
9100	Transfers-Out	165.8	168.0	-	168.0
	Expenditure Categories Total:	6,282.3	11,978.1	-	11,978.1
	Fund EV2000 - N Total:	6,282.3	11,978.1	-	11,978.1

Agency	: Department of Environmental Qu	uality			
Program	n: Waste Programs				
Fund:	EV2178 Hazardous Waste Management I	Fund (Appropri	ated)		
Progra	am Expenditures	FY 2023 Actuals	FY 2024 Expenditure Plan	FY 2025 Funding Issue	FY 2025 Total Request
EVA-3-2	Hazardous Waste	1,065.3	1,243.3	184.6	1,427.9
EVA-3-3	Emergency Response	72.6	33.8	-	33.8
	Hazardous Waste Management Fund (Appropriated) Summary Total:	1,137.9	1,277.1	184.6	1,461.7
Appro	priated Funding				
6000	Personal Services	445.1	493.3	70.5	563.8
6100	Employee Related Expenditures	177.1	198.4	28.5	226.9
	Subtotal Personal Services and ERE	622.2	691.7	99.0	790.7
6200	Professional & Outside Services	179.2	373.4	55.4	428.8
6500	Travel In-State	14.4	3.0	0.4	3.4
6600	Travel Out-Of-State	1.4	5.1	0.8	5.9
6800	Aid To Organizations & Individuals	-	-	-	-
7000	Other Operating Expenditures	89.0	19.4	2.9	22.3
8400	Capital Equipment	-	-	-	-
8500	Non-Capital Equipment	1.5	-	-	-
9000	Cost Allocation & Indirect Costs	147.4	184.5	26.1	210.6
9100	Transfers-Out	82.9	-	-	-
	Expenditure Categories Total:	1,137.9	1,277.1	184.6	1,461.7
	Fund EV2178 - A Total:	1,137.9	1,277.1	184.6	1,461.7

Agency	: Department of Environmental C	uality					
Program	n: Waste Programs						
Fund: EV2221 Water Quality Assurance Revolving Fund (Non-Appropriated)							
Progra	am Expenditures	FY 2023 Actuals	FY 2024 Expenditure Plan	FY 2025 Funding Issue	FY 2025 Total Request		
EVA-3-3	 Emergency Response	347.4	233.1		233.1		
EVA-3-5	WQARF	4,889.7	5,286.3	-	5,286.3		
EVA-3-8	Federal Projects	145.0	277.7	-	277.7		
EVA-3-9	SLI WQARF Priority Site Remediation	8,750.9	10,460.0	-	10,460.0		
W	/ater Quality Assurance Revolving Fund (Non- Appropriated) Summary Total:	14,133.0	16,257.1	-	16,257.1		
Non-A	Appropriated Funding						
6000	Personal Services	2,169.5	2,210.6	-	2,210.6		
6100	Employee Related Expenditures	760.6	733.9	-	733.9		
	Subtotal Personal Services and ERE	2,930.1	2,944.5	-	2,944.5		
6200	Professional & Outside Services	9,273.6	11,249.3	-	11,249.3		
6500	Travel In-State	14.5	10.8	-	10.8		
6600	Travel Out-Of-State	2.9	4.7	-	4.7		
6800	Aid To Organizations & Individuals	-	-	-	-		
7000	Other Operating Expenditures	38.2	29.4	-	29.4		
8400	Capital Equipment	414.3	-	-	-		
8500	Non-Capital Equipment	0.9	1.5	-	1.5		
9000	Cost Allocation & Indirect Costs	1,318.5	1,876.9	-	1,876.9		
9100	Transfers-Out	140.0	140.0	-	140.0		
	Expenditure Categories Total:	14,133.0	16,257.1	-	16,257.1		
	Fund EV2221 - N Total:	14,133.0	16,257.1	-	16,257.1		

Agency	y: Department of Environmental Qu	uality			
Progra	m: Waste Programs				
Fund:	EV2226 Air Quality Fund (Appropriated)				
Prog	ram Expenditures	FY 2023 Actuals	FY 2024 Expenditure Plan	FY 2025 Funding Issue	FY 2025 Total Request
EVA-3-3	Emergency Response	108.6	170.3	-	170.3
Α	ir Quality Fund (Appropriated) Summary Total:	108.6	170.3	-	170.3
Appr	opriated Funding				
6000	Personal Services	54.9	93.0	-	93.0
6100	Employee Related Expenditures	17.4	31.1	-	31.1
	Subtotal Personal Services and ERE	72.3	124.1	-	124.1
6200	Professional & Outside Services	3.6	-	-	-
6500	Travel In-State	-	-	-	-
6600	Travel Out-Of-State	-	-	-	-
6800	Aid To Organizations & Individuals	-	-	-	-
7000	Other Operating Expenditures	0.2	0.3	-	0.3
8400	Capital Equipment	-	-	-	-
8500	Non-Capital Equipment	-	-	-	-
9000	Cost Allocation & Indirect Costs	32.5	45.9	-	45.9
9100	Transfers-Out	-	-	-	-
	Expenditure Categories Total:	108.6	170.3	<u> </u>	170.3
	Fund EV2226 - A Total:	108.6	170.3	-	170.3

Agency	Department of Environmental C	uality					
Program	n: Waste Programs						
Fund: EV2271 Underground Storage Tank Revolving Fund (Non-Appropriated)							
Progra	am Expenditures	FY 2023 Actuals	FY 2024 Expenditure Plan	FY 2025 Funding Issue	FY 2025 Total Request		
EVA-3-1	Solid Waste	-	225.0		225.0		
EVA-3-2	Hazardous Waste	214.5	97.5	-	97.5		
EVA-3-3	Emergency Response	77.4	363.8	-	363.8		
EVA-3-4	UST and Leaking UST	30,291.6	39,196.5	-	39,196.5		
Und	lerground Storage Tank Revolving Fund (Non- Appropriated) Summary Total:	30,583.4	39,882.8	-	39,882.8		
Non-A	Appropriated Funding						
6000	Personal Services	3,221.0	4,069.0	-	4,069.0		
6100	Employee Related Expenditures	1,252.4	1,592.4	-	1,592.4		
	Subtotal Personal Services and ERE	4,473.4	5,661.4	-	5,661.4		
6200	Professional & Outside Services	7,800.8	9,412.3	-	9,412.3		
6500	Travel In-State	83.3	14.0	-	14.0		
6600	Travel Out-Of-State	2.5	1.7	-	1.7		
6800	Aid To Organizations & Individuals	15,997.9	21,600.0	-	21,600.0		
7000	Other Operating Expenditures	75.4	109.2	-	109.2		
8400	Capital Equipment	-	-	-	-		
8500	Non-Capital Equipment	4.3	6.2	-	6.2		
9000	Cost Allocation & Indirect Costs	2,145.7	3,076.0	-	3,076.0		
9100	Transfers-Out	-	2.0	-	2.0		
	Expenditure Categories Total:	30,583.4	39,882.8	-	39,882.8		
	Fund EV2271 - N Total:	30,583.4	39,882.8	-	39,882.8		

Agenc	y: Department of Environmental Q	uality			
Progra	m: Waste Programs				
Fund:	EV2289 Recycling Fund (Appropriated)				
Prog	ram Expenditures	FY 2023 Actuals	FY 2024 Expenditure Plan	FY 2025 Funding Issue	FY 2025 Total Request
EVA-3-1	Solid Waste	2,166.3	4,291.5	(0.0)	4,291.5
I	Recycling Fund (Appropriated) Summary Total:	2,166.3	4,291.5	(0.0)	4,291.5
Appr	opriated Funding				
6000	Personal Services	559.4	1,227.9	(1,050.3)	177.6
6100	Employee Related Expenditures	231.7	503.9	(409.6)	94.3
	Subtotal Personal Services and ERE	791.1	1,731.8	(1,459.9)	271.9
6200	Professional & Outside Services	18.7	45.8	-	45.8
6500	Travel In-State	0.1	0.3	-	0.3
6600	Travel Out-Of-State	-	-	-	-
6800	Aid To Organizations & Individuals	-	1,000.0	2,000.0	3,000.0
7000	Other Operating Expenditures	0.3	869.6	-	869.6
8400	Capital Equipment	-	-	-	-
8500	Non-Capital Equipment	-	-	-	-
9000	Cost Allocation & Indirect Costs	356.0	644.0	(540.1)	103.9
9100	Transfers-Out	1,000.0	-	-	-
	Expenditure Categories Total:	2,166.3	4,291.5	<u> </u>	4,291.5
	Fund EV2289 - A Total:	2,166.3	4,291.5	0.0	4,291.5

Agency	Department of Environmental Qu	uality			
Program	n: Waste Programs				
Fund:	EV2328 Permit Administration Fund (App	propriated)			
Progra	am Expenditures	FY 2023 Actuals	FY 2024 Expenditure Plan	FY 2025 Funding Issue	FY 2025 Total Request
EVA-3-3	Emergency Response	81.6	119.1	-	119.1
	Permit Administration Fund (Appropriated) Summary Total:	81.6	119.1	-	119.1
Appro	ppriated Funding				
6000	Personal Services	42.9	65.2	-	65.2
6100	Employee Related Expenditures	13.4	21.7	-	21.7
	Subtotal Personal Services and ERE	56.3	86.9	-	86.9
6200	Professional & Outside Services	-	-		-
6500	Travel In-State	-	-	-	-
6600	Travel Out-Of-State	-	-	-	-
6800	Aid To Organizations & Individuals	-	-	-	-
7000	Other Operating Expenditures	-	-	-	-
8400	Capital Equipment	-	-	-	-
8500	Non-Capital Equipment	-	-	-	-
9000	Cost Allocation & Indirect Costs	25.3	32.2	-	32.2
9100	Transfers-Out	-	-	-	-
	Expenditure Categories Total:	81.6	119.1	-	119.1
	Fund EV2328 - A Total:	81.6	119.1	-	119.1

Agenc	y: Department of Environmental Qu	uality						
Progra	m: Waste Programs							
Fund: EV2500 IGA and ISA Fund (Non-Appropriated)								
Prog	ram Expenditures	FY 2023 Actuals	FY 2024 Expenditure Plan	FY 2025 Funding Issue	FY 2025 Total Request			
EVA-3-5	WQARF	331.7	1,043.7	-	1,043.7			
IC	GA and ISA Fund (Non-Appropriated) Summary Total:	331.7	1,043.7	-	1,043.7			
Non-	Appropriated Funding							
6000	Personal Services	-	-	-	-			
6100	Employee Related Expenditures	-	-	-	-			
	Subtotal Personal Services and ERE	-	-	-	-			
6200	Professional & Outside Services	331.7	975.4	-	975.4			
6500	Travel In-State	-	-	-	-			
6600	Travel Out-Of-State	-	-	-	-			
6800	Aid To Organizations & Individuals	-	-	-	-			
7000	Other Operating Expenditures	-	-	-	-			
8400	Capital Equipment	-	-	-	-			
8500	Non-Capital Equipment	-	-	-	-			
9000	Cost Allocation & Indirect Costs	-	68.3	-	68.3			
9100	Transfers-Out	-	-	-	-			
	Expenditure Categories Total:	331.7	1,043.7	-	1,043.7			
	Fund EV2500 - N Total:	331.7	1,043.7	-	1,043.7			

Agency	y: Department of Environmental C	Quality				
Progra	m: Waste Programs					
Fund: EV2563 Institutional & Engineering Control Fund (Non-Appropriated)						
Prog	ram Expenditures	FY 2023 Actuals	FY 2024 Expenditure Plan	FY 2025 Funding Issue	FY 2025 Total Request	
EVA-3-6	Voluntary Remediation	14.9	-	-	-	
	Institutional & Engineering Control Fund (Non- Appropriated) Summary Total:	14.9	-	-	-	
Non-/	Appropriated Funding					
6000	Personal Services	7.3	-	-	-	
6100	Employee Related Expenditures	2.9	-	-	-	
	Subtotal Personal Services and ERE	10.2	-	-	-	
6200	Professional & Outside Services	-	-	-	-	
6500	Travel In-State	-	-	-	-	
6600	Travel Out-Of-State	-	-	-	-	
6800	Aid To Organizations & Individuals	-	-	-	-	
7000	Other Operating Expenditures	-	-	-	-	
8400	Capital Equipment	-	-	-	-	
8500	Non-Capital Equipment	-	-	-	-	
9000	Cost Allocation & Indirect Costs	4.6	-	-	-	
9100	Transfers-Out	-	-	-	-	
	Expenditure Categories Total:	14.9	-	-	-	
	Fund EV2563 - N Total:	14.9	-	-	-	

Agenc	y: Department of Environmental Qu	uality			
Progra	m: Waste Programs				
Fund:	EV2564 Voluntary Remediation Fund (No	on-Appropriated	d)		
Prog	ram Expenditures	FY 2023 Actuals	FY 2024 Expenditure Plan	FY 2025 Funding Issue	FY 2025 Total Request
EVA-3-6	Voluntary Remediation	379.4	363.3	-	363.3
Ve	oluntary Remediation Fund (Non-Appropriated) Summary Total:	379.4	363.3	-	363.3
Non-	Appropriated Funding				
6000	Personal Services	123.6	122.4	-	122.4
6100	Employee Related Expenditures	48.3	52.6	-	52.6
	Subtotal Personal Services and ERE	171.8	175.0	-	175.0
6200	Professional & Outside Services	130.0	115.0	-	115.0
6500	Travel In-State	0.3	0.5	-	0.5
6600	Travel Out-Of-State	-	-	-	-
6800	Aid To Organizations & Individuals	-	-	-	-
7000	Other Operating Expenditures	-	-	-	-
8400	Capital Equipment	-	-	-	-
8500	Non-Capital Equipment	-	-	-	-
9000	Cost Allocation & Indirect Costs	77.3	72.8	-	72.8
9100	Transfers-Out	-	-	-	-
	Expenditure Categories Total:	379.4	363.3	-	363.3
	Fund EV2564 - N Total:	379.4	363.3	-	363.3

Agenc	y: Department of Environmental Q	uality				
Progra	m: Waste Programs					
Fund: EV3006 Specific Site Judgment Fund (Non-Appropriated)						
Prog	ram Expenditures	FY 2023 Actuals	FY 2024 Expenditure Plan	FY 2025 Funding Issue	FY 2025 Total Request	
EVA-3-5	WQARF	0.2		-	-	
Sp	Decific Site Judgment Fund (Non-Appropriated) Summary Total:	0.2	-	-	-	
Non-	Appropriated Funding					
6000	Personal Services	-	-	-	-	
6100	Employee Related Expenditures	-	-	-	-	
	Subtotal Personal Services and ERE	-	-	-	-	
6200	Professional & Outside Services	0.2	-	-	-	
6500	Travel In-State	-	-	-	-	
6600	Travel Out-Of-State	-	-	-	-	
6800	Aid To Organizations & Individuals	-	-	-	-	
7000	Other Operating Expenditures	-	-	-	-	
8400	Capital Equipment	-	-	-	-	
8500	Non-Capital Equipment	-	-	-	-	
9000	Cost Allocation & Indirect Costs	-	-	-	-	
9100	Transfers-Out	-	-	-	-	
	Expenditure Categories Total:	0.2	-	<u> </u>	-	
	Fund EV3006 - N Total:	0.2	-	-	-	

Agency	Department of Environmental Qu	uality			
Program	m: Waste Programs				
Fund:	EV3031 Emergency Response Fund (App				
Progra	am Expenditures	FY 2023 Actuals	FY 2024 Expenditure Plan	FY 2025 Funding Issue	FY 2025 Total Request
EVA-3-3	Emergency Response	475.7	132.8	142.2	275.0
	Emergency Response Fund (Appropriated) Summary Total:	475.7	132.8	142.2	275.0
Appro	opriated Funding				
6000	Personal Services	-	-	-	-
6100	Employee Related Expenditures	-	-	-	-
	Subtotal Personal Services and ERE	-	-	-	-
6200	Professional & Outside Services	39.7	-	-	-
6500	Travel In-State	-	-	-	-
6600	Travel Out-Of-State	-	-	-	-
6800	Aid To Organizations & Individuals	(0.0)	-	-	-
7000	Other Operating Expenditures	436.0	132.8	142.2	275.0
8400	Capital Equipment	-	-	-	-
8500	Non-Capital Equipment	-	-	-	-
9000	Cost Allocation & Indirect Costs	-	-	-	-
9100	Transfers-Out	-	-	-	-
	Expenditure Categories Total:	475.7	132.8	142.2	275.0
	Fund EV3031 - A Total:	475.7	132.8	142.2	275.0

Agency	y: Department of Environmental Q	uality			
Progra	m: Waste Programs				
Fund:	EV3110 Solid Waste Fee Fund (Appropri	ated)			
Progi	ram Expenditures	FY 2023 Actuals	FY 2024 Expenditure Plan	FY 2025 Funding Issue	FY 2025 Total Request
EVA-3-1	Solid Waste	1,370.0	2,209.8	-	2,209.8
\$	Solid Waste Fee Fund (Appropriated) Summary Total:	1,370.0	2,209.8	-	2,209.8
Appro	opriated Funding				
6000	Personal Services	636.9	503.6	-	503.6
6100	Employee Related Expenditures	231.1	172.4	-	172.4
	Subtotal Personal Services and ERE	868.0	676.0	-	676.0
6200	Professional & Outside Services	58.0	79.4	-	79.4
6500	Travel In-State	33.9	5.0	-	5.0
6600	Travel Out-Of-State	0.1	3.6	-	3.6
6800	Aid To Organizations & Individuals	-	-	-	-
7000	Other Operating Expenditures	17.9	1,415.1	-	1,415.1
8400	Capital Equipment	-	-	-	-
8500	Non-Capital Equipment	1.5	-	-	-
9000	Cost Allocation & Indirect Costs	390.6	30.7	-	30.7
9100	Transfers-Out	-	-	-	-
	Expenditure Categories Total:	1,370.0	2,209.8	-	2,209.8
	Fund EV3110 - A Total:	1,370.0	2,209.8	-	2,209.8

Agenc	y: Department of Environmental Qu	uality			
Progra	m: Waste Programs				
Fund:	EV4100 Water Quality Fee Fund (Approp	riated)			
Prog	ram Expenditures	FY 2023 Actuals	FY 2024 Expenditure Plan	FY 2025 Funding Issue	FY 2025 Total Request
EVA-3-3	Emergency Response	26.3	176.2		176.2
W	ater Quality Fee Fund (Appropriated) Summary Total:	26.3	176.2	-	176.2
Appr	opriated Funding				
6000	Personal Services	11.4	94.6	-	94.6
6100	Employee Related Expenditures	4.0	33.8	-	33.8
	Subtotal Personal Services and ERE	15.5	128.4	-	128.4
6200	Professional & Outside Services	3.6	-	-	-
6500	Travel In-State	-	-	-	-
6600	Travel Out-Of-State	-	-	-	-
6800	Aid To Organizations & Individuals	-	-	-	-
7000	Other Operating Expenditures	0.2	0.3	-	0.3
8400	Capital Equipment	-	-	-	-
8500	Non-Capital Equipment	-	-	-	-
9000	Cost Allocation & Indirect Costs	7.0	47.5	-	47.5
9100	Transfers-Out	-	-	-	-
	Expenditure Categories Total:	26.3	176.2	-	176.2
	Fund EV4100 - A Total:	26.3	176.2	-	176.2

Agency	Department of Environmental Q	uality			
Program	m: Waste Programs				
Fund:	EV9000 Indirect Cost Recovery Fund (A	ppropriated)			
Progr	am Expenditures	FY 2023 Actuals	FY 2024 Expenditure Plan	FY 2025 Funding Issue	FY 2025 Total Request
EVA-3-3	Emergency Response	19.3	53.1	-	53.1
	Indirect Cost Recovery Fund (Appropriated) Summary Total:	19.3	53.1	-	53.1
Appro	opriated Funding				
6000	Personal Services	11.4	38.9	-	38.9
6100	Employee Related Expenditures	4.0	13.9	-	13.9
	Subtotal Personal Services and ERE	15.5	52.8	-	52.8
6200	Professional & Outside Services	3.6	-	-	-
6500	Travel In-State	-	-	-	-
6600	Travel Out-Of-State	-	-	-	-
6800	Aid To Organizations & Individuals	-	-	-	-
7000	Other Operating Expenditures	0.2	0.3	-	0.3
8400	Capital Equipment	-	-	-	-
8500	Non-Capital Equipment	-	-	-	-
9000	Cost Allocation & Indirect Costs	-	-	-	-
9100	Transfers-Out	-	-	-	-
	Expenditure Categories Total:	19.3	53.1	-	53.1
	Fund EV9000 - A Total:	19.3	53.1	-	53.1
	Waste Programs Total:	57,110.6	92,954.9	2,832.2	95,787.1

Agency	:	Department of Environmental Q	uality			
Program	n: '	Water Quality				
Fund:	AA1000	General Fund (Appropriated)				
Progra	am Expenditur	res	FY 2023 Actuals	FY 2024 Expenditure Plan	FY 2025 Funding Issue	FY 2025 Tota Request
EVA-4-5	Water Re-Use		-	-	-	-
EVA-4-7	SLI Direct Pota Wastewater Pr	ble Reuse of Treated ogram	1,098.4	1,500.0	(1,500.0)	-
EVA-4-8	SLI Water Qua	lity Fee Fund Deposit	6,400.0	9,500.0	-	9,500.0
EVA-4-9	SLI PFAS Mitig	gation	-	5,000.0	(5,000.0)	-
	General Fund (Appropriated) Summary Total:	7,498.4	16,000.0	(6,500.0)	9,500.0
Appro	priated Fundi	ng				
6000	Personal Servi	ces	255.0	403.1	(403.1)	-
6100	Employee Rela	ated Expenditures	96.7	154.4	(154.4)	-
	Subtotal Pers	onal Services and ERE	351.7	557.5	(557.5)	-
6200	Professional &	Outside Services	494.7	5,327.9	(5,327.9)	-
6500	Travel In-State		-	6.0	(6.0)	-
6600	Travel Out-Of-	State	6.9	25.0	(25.0)	-
6800	Aid To Organiz	ations & Individuals	83.2	-	-	-
7000	Other Operatin	g Expenditures	3.6	4.4	(4.4)	-
8400	Capital Equipm	nent	-	-	-	-
8500	Non-Capital Ec	quipment	-	-	-	-
9000	Cost Allocation	& Indirect Costs	158.3	579.2	(579.2)	-
9100	Transfers-Out		6,400.0	9,500.0	-	9,500.0
		Expenditure Categories Total:	7,498.4	16,000.0	(6,500.0)	9,500.0
		Fund AA1000 - A Total:	7,498.4	16,000.0	(6,500.0)	9,500.0

Agency	: Department of Environmental Q	uality			
Program	n: Water Quality				
Fund:	EV2000 Federal Grants Fund (Non-Appr	opriated)			
Progra	am Expenditures	FY 2023 Actuals	FY 2024 Expenditure Plan	FY 2025 Funding Issue	FY 2025 Total Request
EVA-4-2		2,163.7	2,797.4	-	2,797.4
EVA-4-3	Surface Water Quality Improvement Planning	3,688.3	4,337.5	-	4,337.5
EVA-4-4	Safe Drinking Water	319.8	324.4	-	324.4
	Federal Grants Fund (Non-Appropriated) Summary Total:	6,171.9	7,459.3	-	7,459.3
Non-A	ppropriated Funding				
6000	Personal Services	2,044.3	2,349.0	-	2,349.0
6100	Employee Related Expenditures	797.2	922.6	-	922.6
	Subtotal Personal Services and ERE	2,841.5	3,271.6	-	3,271.6
6200	Professional & Outside Services	1,884.9	2,106.2		2,106.2
6500	Travel In-State	21.4	-	-	-
6600	Travel Out-Of-State	-	-	-	-
6800	Aid To Organizations & Individuals	143.6	723.6	-	723.6
7000	Other Operating Expenditures	1.8	-	-	-
8400	Capital Equipment	-	-	-	-
8500	Non-Capital Equipment	-	-	-	-
9000	Cost Allocation & Indirect Costs	1,278.7	1,357.9	-	1,357.9
9100	Transfers-Out	-	-	-	-
	Expenditure Categories Total:	6,171.9	7,459.3	<u> </u>	7,459.3
	Fund EV2000 - N Total:	6,171.9	7,459.3	-	7,459.3

Agency	C Department of Environmental Q	uality			
Progra	m: Water Quality				
Fund:	EV2221 Water Quality Assurance Revolv	ving Fund (Non-	Appropriated)		
Progr	am Expenditures	FY 2023 Actuals	FY 2024 Expenditure Plan	FY 2025 Funding Issue	FY 2025 Tota Request
EVA-4-3	Surface Water Quality Improvement Planning	1,435.3	1,930.2	-	1,930.2
v	Vater Quality Assurance Revolving Fund (Non- Appropriated) Summary Total:	1,435.3	1,930.2	-	1,930.2
Non-A	Appropriated Funding				
6000	Personal Services	649.5	884.8	-	884.8
6100	Employee Related Expenditures	214.7	289.8	-	289.8
	Subtotal Personal Services and ERE	864.2	1,174.6	-	1,174.6
6200	Professional & Outside Services	182.2	300.0	-	300.0
6500	Travel In-State	-	-	-	-
6600	Travel Out-Of-State	-	-	-	-
6800	Aid To Organizations & Individuals	-	-	-	-
7000	Other Operating Expenditures	-	-	-	-
8400	Capital Equipment	-	-	-	-
8500	Non-Capital Equipment	-	-	-	-
9000	Cost Allocation & Indirect Costs	388.9	455.6	-	455.6
9100	Transfers-Out	-	-	-	-
	Expenditure Categories Total:	1,435.3	1,930.2	-	1,930.2
	Fund EV2221 - N Total:	1,435.3	1,930.2	-	1,930.2

	S	elected Funds	6		
Agency	Department of Environmental	Quality			
Program	m: Water Quality				
Fund:	EV2271 Underground Storage Tank Re	volving Fund (No	on-Appropriated)		
Progra	am Expenditures	FY 2023 Actuals	FY 2024 Expenditure Plan	FY 2025 Funding Issue	FY 2025 Total Request
EVA-4-1	Groundwater Protection	1,789.2	336.9		336.9
EVA-4-2	Surface Water Protection	189.9	-	-	-
EVA-4-3	Surface Water Quality Improvement Planning	495.2	125.3	-	125.3
EVA-4-4	Safe Drinking Water	66.1	-	-	-
EVA-4-5	Water Re-Use	11.1	-	-	-
Und	lerground Storage Tank Revolving Fund (Non- Appropriated) Summary Total:	2,551.5	462.2	-	462.2
Non-A	Appropriated Funding				
6000	Personal Services	-	-	-	-
6100	Employee Related Expenditures	-	-	-	-
	Subtotal Personal Services and ERE	-	-	-	-
6200	Professional & Outside Services	468.4	-	-	-
6500	Travel In-State	-	-	-	-
6600	Travel Out-Of-State	-	-	-	-
6800	Aid To Organizations & Individuals	-	-	-	-
7000	Other Operating Expenditures	-	-	-	-
8400	Capital Equipment	-	-	-	-
8500	Non-Capital Equipment	-	5.3	-	5.3
9000	Cost Allocation & Indirect Costs	2,083.1	336.9	-	336.9
9100	Transfers-Out	-	120.0	-	120.0
	Expenditure Categories Total:	2,551.5	462.2	-	462.2
	Fund EV2271 - N Total:	2,551.5	462.2	-	462.2

Agenc	y: Department of Environmental Qu	uality			
Progra	m: Water Quality				
Fund:	EV2308 Monitoring Assistance Fund (No	n-Appropriated	1)		
Prog	ram Expenditures	FY 2023 Actuals	FY 2024 Expenditure Plan	FY 2025 Funding Issue	FY 2025 Total Request
EVA-4-4	Safe Drinking Water	458.1	837.4	-	837.4
м	onitoring Assistance Fund (Non-Appropriated) Summary Total:	458.1	837.4	-	837.4
Non-	Appropriated Funding				
6000	Personal Services	34.2	23.2	-	23.2
6100	Employee Related Expenditures	14.5	10.1	-	10.1
	Subtotal Personal Services and ERE	48.7	33.3	-	33.3
6200	Professional & Outside Services	387.4	740.0	-	740.0
6500	Travel In-State	-	-	-	-
6600	Travel Out-Of-State	-	-	-	-
6800	Aid To Organizations & Individuals	-	-	-	-
7000	Other Operating Expenditures	-	-	-	-
8400	Capital Equipment	-	-	-	-
8500	Non-Capital Equipment	-	-	-	-
9000	Cost Allocation & Indirect Costs	21.9	64.1	-	64.1
9100	Transfers-Out	-	-	-	-
	Expenditure Categories Total:	458.1	837.4	-	837.4
	Fund EV2308 - N Total:	458.1	837.4	-	837.4

Agency	: Department of Environmental Q	uality			
Program	n: Water Quality				
Fund:	EV2500 IGA and ISA Fund (Non-Approp	riated)			
Progra	am Expenditures	FY 2023 Actuals	FY 2024 Expenditure Plan	FY 2025 Funding Issue	FY 2025 Total Request
EVA-4-3	Surface Water Quality Improvement Planning	24.2	100.0	-	100.0
EVA-4-4	Safe Drinking Water	4,276.7	-	-	-
IG	A and ISA Fund (Non-Appropriated) Summary Total:	4,300.8	100.0	-	100.0
Non-A	ppropriated Funding				
6000	Personal Services	1,394.6	-	-	-
6100	Employee Related Expenditures	514.1	-	-	-
	Subtotal Personal Services and ERE	1,908.7	-	-	-
6200	Professional & Outside Services	1,466.4	-	-	-
6500	Travel In-State	28.6	-	-	-
6600	Travel Out-Of-State	-	-	-	-
6800	Aid To Organizations & Individuals	24.2	100.0	-	100.0
7000	Other Operating Expenditures	14.1	-	-	-
8400	Capital Equipment	-	-	-	-
8500	Non-Capital Equipment	-	-	-	-
9000	Cost Allocation & Indirect Costs	858.9	-	-	-
9100	Transfers-Out	-	-	-	-
	Expenditure Categories Total:	4,300.8	100.0	-	100.0
	Fund EV2500 - N Total:	4,300.8	100.0	-	100.0

	Se	elected Funds	6		
Agency	C Department of Environmental Q	uality			
Program	m: Water Quality				
Fund:	EV4100 Water Quality Fee Fund (Approp	oriated)			
Progra	am Expenditures	FY 2023 Actuals	FY 2024 Expenditure Plan	FY 2025 Funding Issue	FY 2025 Total Request
EVA-4-1	Groundwater Protection	4,976.5	15,014.5	-	15,014.5
EVA-4-2	Surface Water Protection	1,669.8	2,636.9	-	2,636.9
EVA-4-3	Surface Water Quality Improvement Planning	2,156.9	3,140.4	-	3,140.4
EVA-4-4	Safe Drinking Water	1,458.2	2,603.5	-	2,603.5
EVA-4-5	Water Re-Use	333.2	675.5	-	675.5
Wa	ter Quality Fee Fund (Appropriated) Summary Total:	10,594.6	24,070.8	-	24,070.8
Appro	opriated Funding				
6000	Personal Services	4,764.4	6,383.1	0.0	6,383.1
6100	Employee Related Expenditures	1,688.3	2,277.6	0.0	2,277.6
	Subtotal Personal Services and ERE	6,452.7	8,660.7	0.0	8,660.7
6200	Professional & Outside Services	2,764.0	4,865.8	(0.0)	4,865.8
6500	Travel In-State	151.6	102.5	-	102.5
6600	Travel Out-Of-State	40.9	56.0	0.0	56.0
6800	Aid To Organizations & Individuals	46.6	2.5	-	2.5
7000	Other Operating Expenditures	219.8	7,061.2	0.0	7,061.2
8400	Capital Equipment	85.0	100.0	-	100.0
8500	Non-Capital Equipment	13.6	14.0	-	14.0
9000	Cost Allocation & Indirect Costs	820.6	3,208.1	-	3,208.1
9100	Transfers-Out	-	-	-	-
	Expenditure Categories Total:	10,594.6	24,070.8	0.0	24,070.8
	Fund EV4100 - A Total:	10,594.6	24,070.8	(0.0)	24,070.8

Agency	Department of Environmental Q	uality				
Program	n: Water Quality					
Fund: EV4150 Safe Drinking Water Program Fund (Appropriated)						
Progra	am Expenditures	FY 2023 Actuals	FY 2024 Expenditure Plan	FY 2025 Funding Issue	FY 2025 Total Request	
EVA-4-4	 Safe Drinking Water	-	-	1,589.3	1,589.3	
EVA-4-6	SLI Safe Drinking Water	1,305.7	1,991.8	(1,991.8)	0.0	
	Safe Drinking Water Program Fund (Appropriated) Summary Total:	1,305.7	1,991.8	(402.5)	1,589.3	
Appro	priated Funding					
6000	Personal Services	514.3	993.7	(321.8)	671.9	
6100	Employee Related Expenditures	190.8	356.3	(113.9)	242.4	
	Subtotal Personal Services and ERE	705.0	1,350.0	(435.7)	914.3	
6200	Professional & Outside Services	94.6	90.9	182.8	273.7	
6500	Travel In-State	28.2	4.1	(2.1)	2.0	
6600	Travel Out-Of-State	4.6	13.4	-	13.4	
6800	Aid To Organizations & Individuals	-	-	-	-	
7000	Other Operating Expenditures	155.9	27.6	0.9	28.5	
8400	Capital Equipment	-	-	-	-	
8500	Non-Capital Equipment	-	-	-	-	
9000	Cost Allocation & Indirect Costs	317.3	505.8	(148.4)	357.4	
9100	Transfers-Out	-	-	-	-	
	Expenditure Categories Total:	1,305.7	1,991.8	(402.5)	1,589.3	
	Fund EV4150 - A Total:	1,305.7	1,991.8	(402.5)	1,589.3	
	Water Quality Total:	34,316.3	52,851.7	(6,902.5)	45,949.2	

Program	n: Support				
FTE		FY 2023 Actuals	FY 2024 Expenditure Plan	FY 2025 Funding Issue	FY 2025 Tota Reques
	FTE	196.4	193.1	-	193. ⁻
	Expenditure Category Total:	-	-	-	
Fund	Source				
ppropr	iated Funds				
EV2082	DEQ Emissions Inspection Fund (Appropriated)	0.4	5.0	-	5.
EV2178	Hazardous Waste Management Fund (Appropriated)	3.6	4.4	-	4.
EV2226	Air Quality Fund (Appropriated)	5.0	6.5	-	6.
V2289	Recycling Fund (Appropriated)	0.7	1.5	-	1.
V2328	Permit Administration Fund (Appropriated)	0.4	6.7	-	6.
V3110	Solid Waste Fee Fund (Appropriated)	3.0	2.5	-	2.
V4100	Water Quality Fee Fund (Appropriated)	10.8	23.9	-	23
EV4150	Safe Drinking Water Program Fund (Appropriated)	-	-	-	
EV9000	Indirect Cost Recovery Fund (Appropriated)	144.0	106.9	-	106.
lon-App	Appropriated Funds Total:	167.9	157.4		157.
EV2000	Federal Grants Fund (Non-Appropriated)	5.6	3.9	-	3.
V2221	Water Quality Assurance Revolving Fund (Non-Appropriated)	6.3	7.0	-	7.
EV2271	Underground Storage Tank Revolving Fund (Non-Appropriated)	14.3	20.7	-	20.
EV2308	Monitoring Assistance Fund (Non- Appropriated)	0.3	0.1	-	0.
V2500	IGA and ISA Fund (Non-Appropriated)	2.0	4.0	-	4.
	Non-Appropriated Funds Total:	28.5	35.7	-	35.
	Fund Source Total:	196.4	193.1		193.
Perso	nal Services	FY 2023 Actuals	FY 2024 Expenditure Plan	FY 2025 Funding Issue	FY 202 Tota Reques
	Personal Services	12,181.6	15,350.4	9,643.9	24,994.
	Expenditure Category Total:	12,181.6	15,350.4	9,643.9	24,994.

Agency	2: Department of Environmental Q	uality			
Program	n: Support				
		FY 2023 Actuals	FY 2024 Expenditure Plan	FY 2025 Funding Issue	FY 2025 Tota Request
AA1000	General Fund (Appropriated)	-	-	-	-
EV2082	DEQ Emissions Inspection Fund (Appropriated)	26.0	387.6	-	387.6
EV2178	Hazardous Waste Management Fund (Appropriated)	231.3	354.9	-	354.9
EV2226	Air Quality Fund (Appropriated)	305.8	550.5	-	550.5
EV2289	Recycling Fund (Appropriated)	52.9	118.6	-	118.6
EV2328	Permit Administration Fund (Appropriated)	28.4	588.0	-	588.0
EV3110	Solid Waste Fee Fund (Appropriated)	191.1	200.9	-	200.9
EV4100	Water Quality Fee Fund (Appropriated)	652.1	1,892.4	-	1,892.4
EV4150	Safe Drinking Water Program Fund (Appropriated)	(0.0)	-	543.8	543.8
EV9000	Indirect Cost Recovery Fund (Appropriated)	8,797.8	8,478.5	9,100.1	17,578.6
Non Ann	Appropriated Funds Total:	10,285.5	12,571.4	9,643.9	22,215.3
NON-APP	propriated Funds				
EV2000	Federal Grants Fund (Non-Appropriated)	428.5	361.5	-	361.5
EV2221	Water Quality Assurance Revolving Fund (Non-Appropriated)	349.9	559.7	-	559.7
EV2271	Underground Storage Tank Revolving Fund (Non-Appropriated)	919.1	1,661.3	-	1,661.3
EV2308	Monitoring Assistance Fund (Non- Appropriated)	18.5	11.2	-	11.2
EV2500	IGA and ISA Fund (Non-Appropriated)	180.1	185.3	-	185.3
	Non-Appropriated Funds Total:	1,896.2	2,779.0	-	2,779.0
	Fund Source Total:	12,181.6	15,350.4	9,643.9	24,994.3

Employee Related Expenditures	FY 2023 Actuals	FY 2024 Expenditure Plan	FY 2025 Funding Issue	FY 2025 Total Request
Employee Related Expenses	(0.0)	5,305.2	3,734.8	9,040.0
FICA Taxes	898.8	-	-	-
Medical Insurance	1,718.7	-	-	-
Basic Life	1.0	-	-	-
Long-Term Disability (ASRS)	15.3	-	-	-
Unemployment Compensation & Other State' Taxes	2.5	-	-	-
Dental Insurance	12.5	-	-	-

Agency	•	uanty			
Progra	m: Support				
		FY 2023 Actuals	FY 2024 Expenditure Plan	FY 2025 Funding Issue	FY 2025 Total Request
	Workers' Compensation	102.0	-	-	-
	Arizona State Retirement System	1,311.7	-	-	-
	Alternate Retirement Contributions – Contracted Retirees	5.3	-	-	-
	Personnel Board Pro-Rata Charges	104.8	-	-	-
	Information Technology Pro Rata Charge	69.7	-	-	-
	Accumulated Sick Leave Fund Charge	48.4	-	-	-
	Expenditure Category Total:	4,290.6	5,305.2	3,734.8	9,040.0
Fund	Source				
Approp	riated Funds				
AA1000	General Fund (Appropriated)	(0.0)	-	-	-
EV2082	DEQ Emissions Inspection Fund (Appropriated)	9.0	150.4	-	150.4
EV2178	Hazardous Waste Management Fund (Appropriated)	85.6	127.0	-	127.0
EV2226	Air Quality Fund (Appropriated)	105.5	195.4	-	195.4
EV2289	Recycling Fund (Appropriated)	17.9	45.2	-	45.2
EV2328	Permit Administration Fund (Appropriated)	9.7	228.1	-	228.1
EV3110	Solid Waste Fee Fund (Appropriated)	67.9	70.5	-	70.5
EV4100	Water Quality Fee Fund (Appropriated)	232.8	675.5	-	675.5
EV4150	Safe Drinking Water Program Fund (Appropriated)	(0.0)	-	185.8	185.8
EV9000	Indirect Cost Recovery Fund (Appropriated)	3,061.0	2,786.8	3,549.0	6,335.8
Non-Ap	Appropriated Funds Total:	3,589.4	4,278.9	3,734.8	8,013.7
EV2000	Federal Grants Fund (Non-Appropriated)	153.9	130.6		130.6
EV2000	Water Quality Assurance Revolving Fund	133.9	211.3	-	211.3
	(Non-Appropriated)	120.1	211.5	-	211.0
EV2271	Underground Storage Tank Revolving Fund (Non-Appropriated)	344.3	607.2	-	607.2
EV2308	Monitoring Assistance Fund (Non- Appropriated)	6.0	4.4	-	4.4
EV2500	IGA and ISA Fund (Non-Appropriated)	70.9	72.8		72.8
	Non-Appropriated Funds Total:	701.2	1,026.3	-	1,026.3
	Fund Source Total:	4,290.6	5,305.2	3,734.8	9,040.0

Program	n: Support				
Profes	ssional & Outside Services	FY 2023 Actuals	FY 2024 Expenditure Plan	FY 2025 Funding Issue	FY 2028 Tota Reques
	Professional and Outside Services	-	1,861.5	1,751.7	3,613.2
	Attorney General Legal Services	489.5	-	-	
	External Legal Services	18.4	-	-	
	Temporary Agency Services	735.3	-	-	
	Other Medical Services	4.4	-	-	
	Education & Training	44.8	-	-	
	Vendor Travel – Tax Reportable	153.2	-	-	
	External Information and Communications Technology Consulting Services	855.8	-	-	
	Other Professional & Outside Services	99.9	-	-	
	Expenditure Category Total:	2,401.3	1,861.5	1,751.7	3,613.
Appropr AA1000	iated Funds General Fund (Appropriated)	-	-	-	
EV2082	DEQ Emissions Inspection Fund (Appropriated)	0.7	0.6	-	0.
EV2178	Hazardous Waste Management Fund (Appropriated)	0.8	1.4	-	1.
EV2226	Air Quality Fund (Appropriated)	0.6	0.6	-	0.
EV2328	Permit Administration Fund (Appropriated)	1.1	1.4	-	1.
EV3110	Solid Waste Fee Fund (Appropriated)	1.1	1.1	-	1.
EV4100	Water Quality Fee Fund (Appropriated)	86.1	64.8	-	64.
EV4150	Safe Drinking Water Program Fund (Appropriated)	0.0	-	0.8	0.
EV9000	Indirect Cost Recovery Fund (Appropriated)	711.7	1,440.1	1,850.9	3,291.
Non-App	Appropriated Funds Total:	802.2	1,510.0	1,851.7	3,361.
EV2000	Federal Grants Fund (Non-Appropriated)	-	44.5	-	44.
EV2221	Water Quality Assurance Revolving Fund (Non-Appropriated)	0.1	0.6	-	0.
EV2271	Underground Storage Tank Revolving Fund (Non-Appropriated)	1,423.5	151.4	-	151.
EV2500	IGA and ISA Fund (Non-Appropriated)	175.4	55.0	-	55.
EV2985	Coronavirus State and Local Fiscal Recovery Fund (Non-Appropriated)	-	100.0	(100.0)	
	Non-Appropriated Funds Total:	1,599.1	351.5	(100.0)	251.

Prograr	n: Support				
	Fund Source Total:	2,401.3	1,861.5	1,751.7	3,613.2
Trave	In-State	FY 2023 Actuals	FY 2024 Expenditure Plan	FY 2025 Funding Issue	FY 2025 Total Request
	Travel In-State	-	782.4	2.1	784.5
	Mileage - Private Vehicle	5.7	-	-	-
	Motor Pool Charges	53.5	-	-	-
	Car Rental In-State	0.7	-	-	-
	Lodging	13.2	-	-	
	Meals with Overnight Stay	2.2	-	-	
	Meals without Overnight Stay	0.1	-	-	-
	Other Miscellaneous In- State Travel	1.1	-	-	-
	Expenditure Category Total:	76.5	782.4	2.1	784.5
	Source iated Funds				
EV2178	Hazardous Waste Management Fund (Appropriated)	0.6	0.6	-	0.6
EV2226	Air Quality Fund (Appropriated)	2.0	0.6	-	0.6
EV2328	Permit Administration Fund (Appropriated)	-	0.2	-	0.2
EV3110	Solid Waste Fee Fund (Appropriated)	0.8	0.6	-	0.6
EV4100	Water Quality Fee Fund (Appropriated)	1.4	9.6	-	9.6
EV4150	Safe Drinking Water Program Fund (Appropriated)	(0.0)	-	2.1	2.1
EV9000	Indirect Cost Recovery Fund (Appropriated)	68.8	769.9	-	769.9
Non-App	Appropriated Funds Total:	73.6	781.5	2.1	783.6
EV2221	Water Quality Assurance Revolving Fund (Non-Appropriated)	0.7	-	-	
EV2271	Underground Storage Tank Revolving Fund (Non-Appropriated)	1.3	0.9	-	0.9
EV2500	IGA and ISA Fund (Non-Appropriated)	1.0	-	-	
	Non-Appropriated Funds Total:	2.9	0.9	-	0.9
	Fund Source Total:	76.5	782.4	2.1	784.
Trave	Out-Of-State	FY 2023 Actuals	FY 2024 Expenditure Plan	FY 2025 Funding Issue	FY 2029 Tota Reques
			103.6		

Program	n: Support				
		FY 2023 Actuals	FY 2024 Expenditure Plan	FY 2025 Funding Issue	FY 2028 Tota Reques
	Airfare and Other Common Carrier Charges	16.5	-	-	
	Car Rental Out-of-State	0.2	-	-	
	Lodging Out-of-State	20.5	-	-	
	Lodging Out-of-Country	0.3	-	-	
	Meals with Overnight Stay	5.3	-	-	
	Meals with Overnight Stay Out-of-Country	0.0	-	-	
	Other Miscellaneous Out-of- State Travel	1.6	-	-	
	Expenditure Category Total:	44.4	103.6	-	103.6
Fund	Source				
Appropr	iated Funds				
EV2226	Air Quality Fund (Appropriated)	-	1.0	-	1.0
EV9000	Indirect Cost Recovery Fund (Appropriated)	28.8	53.9	-	53.9
lon-App	Appropriated Funds Total:	28.8	54.9	-	54.9
EV2000	Federal Grants Fund (Non-Appropriated)	-	1.6	-	1.6
EV2500	IGA and ISA Fund (Non-Appropriated)	15.6	47.1	-	47.1
	Non-Appropriated Funds Total:	15.6	48.7	-	48.7
	Fund Source Total:	44.4	103.6	-	103.6
Aid To	o Organizations & Individuals	FY 2023 Actuals	FY 2024 Expenditure Plan	FY 2025 Funding Issue	FY 2029 Tota Reques
	Aid to Organizations and Individuals	·	24,900.0	(24,900.0)	
	Expenditure Category Total:	-	24,900.0	(24,900.0)	
	Source				
Non-App	propriated Funds				
EV2985	Coronavirus State and Local Fiscal Recovery Fund (Non-Appropriated)	-	24,900.0	(24,900.0)	
	Non-Appropriated Funds Total:	-	24,900.0	(24,900.0)	
	Fund Source Total:	-	24,900.0	(24,900.0)	
Other	Operating Expenditures	FY 2023 Actuals	FY 2024 Expenditure Plan	FY 2025 Funding Issue	FY 202 Tota Reques

Agency: Department of Environmental Quality

Program:

Support

_	FY 2023 Actuals	FY 2024 Expenditure Plan	FY 2025 Funding Issue	FY 2025 Total Request
Other Operating Expenses	-	11,743.6	-	11,743.6
Risk Management Charges to State Agencies	250.2	-	-	-
External Programming and System Development Costs	2,929.7	-	-	-
Charges Imposed Related to AFIS.	120.1	-	-	-
External Telecommunications Charges	346.7	-	-	-
Gas & Fuel Oil for Buildings	1.5	-	-	-
Building Rent Charges to State Agencies	160.8	-	-	-
Certificate of Participation (COP) Building Rent Charges to State Agencies	1,945.8	-	-	-
Miscellaneous Rent	0.3	-	-	-
Late Charges on Overdue Payments	0.0	-	-	-
Other Internal Services	10.0	-	-	-
Repair & Maintenance - Buildings	4.2	-	-	-
Repair & Maintenance - Vehicles	7.4	-	-	-
Repair & Maintenance - Computer Equipment	14.5	-	-	-
Repair & Maintenance - Other Equipment	5.3	-	-	-
Repair & Maintenance - Other	11.8	-	-	-
Software Support, Maintenance Short-term Licensing	2,629.8	-	-	-
Uniforms	0.1	-	-	-
Office Supplies	2.0	-	-	-
Computer Supplies	42.7	-	-	-
Other Operating Supplies	4.5	-	-	-
Employee Tuition Reimbursement	8.1	-	-	-
Conference Registration / Attendance Fees	33.9	-	-	-
Other Education & Training Costs	2.0	-	-	-
Advertising	0.5	-	-	-
External Printing	47.3	-	-	-
Postage & Delivery	25.2	-	-	-
Document Shredding and Destruction Services	0.8	-	-	-
Awards	0.6	-	-	-
Entertainment & Promotional Items	0.4	-	-	-
Dues	35.3	-	-	-

Agency	: Department of Environmental Q	uality			
Progran	n: Support				
		FY 2023 Actuals	FY 2024 Expenditure Plan	FY 2025 Funding Issue	FY 2025 Tota Reques
	Books, Subscriptions & Publications	281.0	-	-	
	Costs for Digital Imaging or Producing Microfilm & Microfiche	13.6	-	-	
	Judgments - Non- confidential Restitution	(0.1)	-	-	
	Other Miscellaneous Operating	3.0	-	-	
	Expenditure Category Total:	8,939.2	11,743.6	-	11,743.0
Fund	Source				
Appropr	iated Funds				
EV2082	DEQ Emissions Inspection Fund (Appropriated)	7.5	39.6	-	39.6
EV2178	Hazardous Waste Management Fund (Appropriated)	7.7	-	-	
EV2226	Air Quality Fund (Appropriated)	64.8	7.2	-	7.:
EV2328	Permit Administration Fund (Appropriated)	45.1	160.6	-	160.
EV3110	Solid Waste Fee Fund (Appropriated)	181.5	1.5	-	1.
EV4100	Water Quality Fee Fund (Appropriated)	392.9	9.2	-	9.2
EV4150	Safe Drinking Water Program Fund (Appropriated)	0.0	-	-	
EV9000	Indirect Cost Recovery Fund (Appropriated)	5,671.7	4,841.8	-	4,841.8
Non-App	Appropriated Funds Total:	6,371.3	5,059.9	-	5,059.9
EV2000	· Federal Grants Fund (Non-Appropriated)	211.5	285.5	-	285.5
EV2221	Water Quality Assurance Revolving Fund (Non-Appropriated)	10.8	4.4	-	4.4
EV2271	Underground Storage Tank Revolving Fund (Non-Appropriated)	2,339.7	6,375.6	-	6,375.6
EV2449	Employee Recognition Fund (Non- Appropriated)	1.3	1.4	-	1.4
EV2500	IGA and ISA Fund (Non-Appropriated)	4.6	16.8	-	16.8
	Non-Appropriated Funds Total:	2,568.0	6,683.7	-	6,683.
	Fund Source Total:	8,939.2	11,743.6	-	11,743.
Canita	al Equipment	FY 2023 Actuals	FY 2024 Expenditure Plan	FY 2025 Funding Issue	FY 202 Tota
Supito			Fidn	155UC	Reques
	Capital Equipment	-	200.0	-	200.0

Agency	: Department of Environmental Q	uality			
Program	n: Support				
		FY 2023 Actuals	FY 2024 Expenditure Plan	FY 2025 Funding Issue	FY 2025 Total Request
	Computer Equipment - Capitalized Purchase	103.5	-	-	-
	Other Equipment - Capital Purchase	6.9	-	-	-
	Purchased or licensed software / website	1.5	-	-	-
	Expenditure Category Total:	111.9	200.0	-	200.0
Fund	Source				
Appropr	iated Funds				
EV9000	Indirect Cost Recovery Fund (Appropriated)	3.6	200.0	-	200.0
Non-App	Appropriated Funds Total:	3.6	200.0	-	200.0
EV2271	Underground Storage Tank Revolving Fund (Non-Appropriated)	108.2	-	-	-
	Non-Appropriated Funds Total:	108.2	-	-	
	Fund Source Total:	111.9	200.0		200.0
Non-C	apital Equipment	FY 2023 Actuals	FY 2024 Expenditure Plan	FY 2025 Funding Issue	FY 2025 Tota Request
			125.0		125.0
	Non-Capital Resources Furniture - Non-Capital Purchase	- 6.3	125.0	-	125.0
	Computer Equipment – Non- Capitalized Purchases	396.2	-	-	-
	Telecommunications Equipment - Non- Capital Purchase	4.8	-	-	
	Other Equipment - Non- Capital Purchase	2.5	-	-	-
	Purchased or licensed software / website	19.1	-		-
	Expenditure Category Total:	428.9	125.0	-	125.0
Fund	Source				
Appropr	iated Funds				
EV2328	Permit Administration Fund (Appropriated)	1.6	-	-	-
EV9000	Indirect Cost Recovery Fund (Appropriated)	67.9	50.0	-	50.0
	Appropriated Funds Total:	69.5	50.0	-	50.0

Program	m: Support				
		FY 2023 Actuals	FY 2024 Expenditure Plan	FY 2025 Funding Issue	FY 2025 Tota Reques
Non-App	propriated Funds				
EV2271	Underground Storage Tank Revolving Fund (Non-Appropriated)	356.2	75.0	-	75.0
EV2500	IGA and ISA Fund (Non-Appropriated)	3.2	-	-	
	Non-Appropriated Funds Total:	359.4	75.0	-	75.0
	Fund Source Total:	428.9	125.0	<u> </u>	125.0
Cost	Allocation & Indirect Costs	FY 2023 Actuals	FY 2024 Expenditure Plan	FY 2025 Funding Issue	FY 2025 Tota Request
	Cost Allocation	-	3,420.9	270.0	3,690.9
	Indirect Cost Charges	1,963.1			
	Expenditure Category Total:	1,963.1	3,420.9	270.0	3,690.9
	Source riated Funds				
EV2082	DEQ Emissions Inspection Fund (Appropriated)	15.7	199.1	-	199. <i>*</i>
EV2178	Hazardous Waste Management Fund (Appropriated)	142.6	178.4	-	178.4
EV2226	Air Quality Fund (Appropriated)	185.1	276.0	-	276.0
EV2289	Recycling Fund (Appropriated)	31.8	60.6	-	60.6
EV2328	Permit Administration Fund (Appropriated)	17.2	302.0	-	302.0
EV3110	Solid Waste Fee Fund (Appropriated)	116.6	100.5	-	100.5
EV4100	Water Quality Fee Fund (Appropriated)	398.2	954.7	-	954.
EV4150	Safe Drinking Water Program Fund (Appropriated)	0.0	-	270.0	270.0
Non-App	Appropriated Funds Total:	907.2	2,071.3	270.0	2,341.3
EV2000	Federal Grants Fund (Non-Appropriated)	262.1	174.7	-	174.7
EV2221	Water Quality Assurance Revolving Fund (Non-Appropriated)	214.2	285.3	-	285.3
EV2271	Underground Storage Tank Revolving Fund (Non-Appropriated)	568.6	850.0	-	850.0
EV2308	Monitoring Assistance Fund (Non- Appropriated)	11.0	5.7	-	5.7
EV2500	IGA and ISA Fund (Non-Appropriated)	-	33.9	-	33.9
	Non-Appropriated Funds Total:	1,055.9	1,349.6	-	1,349.6

Agency	Department of Environmental Q	uality			
Program	n: Support				
		FY 2023 Actuals	FY 2024 Expenditure Plan	FY 2025 Funding Issue	FY 2025 Total Request
	Fund Source Total:	1,963.1	3,420.9	270.0	3,690.9
Trans	fers-Out	FY 2023 Actuals	FY 2024 Expenditure Plan	FY 2025 Funding Issue	FY 2025 Total Request
	Transfers	-	335.5	14,500.0	14,835.5
	Transfers Out – Not Subject to Cost Allocation	337.3	-	-	-
	Indirect Cost Transfers Out – Not Subject to Cost Allocation	30.0	-	-	-
	Expenditure Category Total:	367.3	335.5	14,500.0	14,835.5
	Source iated Funds				
AA1000	General Fund (Appropriated)	-	-	14,500.0	14,500.0
EV9000	Indirect Cost Recovery Fund (Appropriated)	312.9	305.5	-	305.5
Non-App	Appropriated Funds Total:	312.9	305.5	14,500.0	14,805.5
EV2271	Underground Storage Tank Revolving Fund (Non-Appropriated)	24.4	-	-	-
EV2500	IGA and ISA Fund (Non-Appropriated)	30.0	30.0	-	30.0
	Non-Appropriated Funds Total:	54.4	30.0	-	30.0
	Fund Source Total:	367.3	335.5	14,500.0	14,835.5

Progra	m: Air Quality				
FTE		FY 2023 Actuals	FY 2024 Expenditure Plan	FY 2025 Funding Issue	FY 2025 Total Request
	FTE	102.2	99.7	-	99.7
	Expenditure Category Total:	-	-	-	-
Fund	Source				
Approp	riated Funds				
EV2082	DEQ Emissions Inspection Fund (Appropriated)	19.0	17.0	-	17.0
EV2226	Air Quality Fund (Appropriated)	27.9	25.3	-	25.3
EV2328	Permit Administration Fund (Appropriated)	29.2	29.6	-	29.6
Non-Ap	Appropriated Funds Total:	76.1	71.9		71.9
EV2000	Federal Grants Fund (Non-Appropriated)	26.1	27.8	-	27.8
	Non-Appropriated Funds Total:	26.1	27.8	-	27.8
	Fund Source Total:	102.2	99.7	-	99.7
Perso	onal Services	FY 2023 Actuals	FY 2024 Expenditure Plan	FY 2025 Funding Issue	FY 2025 Total Request
	Personal Services	6,585.3	7,927.7	370.5	8,298.2
	Expenditure Category Total:	6,585.3	7,927.7	370.5	8,298.2
Fund	Source				
Approp	riated Funds				
EV2082	DEQ Emissions Inspection Fund (Appropriated)	1,259.2	1,337.6	-	1,337.6
EV2226	Air Quality Fund (Appropriated)	1,734.8	2,031.6	370.5	2,402.1
EV2328	Permit Administration Fund (Appropriated)	1,970.3	2,397.2	-	2,397.2
Non-Ap	Appropriated Funds Total:	4,964.4	5,766.4	370.5	6,136.9
EV2000	Federal Grants Fund (Non-Appropriated)	1,620.9	2,161.3	-	2,161.3
	Non-Appropriated Funds Total:	1,620.9	2,161.3	-	2,161.3
	Fund Source Total:	6,585.3	7,927.7	370.5	8,298.2
	—				
Emplo	oyee Related Expenditures	FY 2023 Actuals	FY 2024 Expenditure Plan	FY 2025 Funding Issue	FY 2025 Total Request

Agency:	Department of Environmental Quality		
Program:	Air Quality		

		FY 2023 Actuals	FY 2024 Expenditure Plan	FY 2025 Funding Issue	FY 2025 Total Request
	FICA Taxes	488.2	-	-	-
	Medical Insurance	1,049.8	-	-	-
	Basic Life	0.6	-	-	-
	Long-Term Disability (ASRS)	8.0	-	-	-
	Unemployment Compensation & Other State' Taxes	1.4	-	-	-
	Dental Insurance	7.4	-	-	-
	Workers' Compensation	55.6	-	-	-
	Arizona State Retirement System	697.6	-	-	-
	Alternate Retirement Contributions – Reemployed Retirees	10.6	-	-	-
	Personnel Board Pro-Rata Charges	56.7	-	-	-
	Information Technology Pro Rata Charge	37.5	-	-	-
	Accumulated Sick Leave Fund Charge	26.3	-	-	-
	Expenditure Category Total:	2,439.9	2,945.3	144.5	3,089.8
Appropr	iated Funds DEQ Emissions Inspection Fund	501.1	554.0	_	554.0
2002	(Appropriated)	001.1	004.0	-	004.0
EV2226	Air Quality Fund (Appropriated)	637.1	722.7	144.5	867.2
EV2328	Permit Administration Fund (Appropriated)	733.1	902.8		902.8
Non-App	Appropriated Funds Total:	1,871.4	2,179.5	144.5	2,324.0
EV2000	Federal Grants Fund (Non-Appropriated)	568.6	765.8	-	765.8
	Non-Appropriated Funds Total:	568.6	765.8	-	765.8
	Fund Source Total:	2,439.9	2,945.3	144.5	3,089.8
Profes	ssional & Outside Services	FY 2023 Actuals	FY 2024 Expenditure Plan	FY 2025 Funding Issue	FY 2025 Total Request
	Professional and Outside Services		35,556.1	2,897.2	38,453.3
	Attorney General Legal Services	71.0	-	-	-
	Education & Training	21.8	-	-	-
	Other Professional & Outside Services	27,269.7	-	-	-
	Expenditure Category Total:	27,362.4	35,556.1	2,897.2	38,453.3

Fund Source

Agency: Department of Environmental Quality							
Progra	m: Air Quality						
		FY 2023 Actuals	FY 2024 Expenditure Plan	FY 2025 Funding Issue	FY 2025 Total Request		
Appropi	riated Funds						
EV2082	DEQ Emissions Inspection Fund (Appropriated)	23,388.3	23,889.0	-	23,889.0		
EV2226	Air Quality Fund (Appropriated)	222.3	186.1	2,897.2	3,083.3		
EV2328	Permit Administration Fund (Appropriated)	117.6	307.1	-	307.1		
	Appropriated Funds Total:	23,728.2	24,382.2	2,897.2	27,279.4		
Non-Ap	propriated Funds						
EV2000	Federal Grants Fund (Non-Appropriated)	919.7	9,649.4	-	9,649.4		
EV2365	Voluntary Vehicle Repair & Retrofit Program Fund (Non-Appropriated)	2,714.5	1,524.5	-	1,524.5		
	Non-Appropriated Funds Total:	3,634.2	11,173.9	-	11,173.9		
	Fund Source Total:	27,362.4	35,556.1	2,897.2	38,453.3		
Trave	Fund Source Total:	27,362.4 FY 2023 Actuals	35,556.1 FY 2024 Expenditure Plan	2,897.2 FY 2025 Funding Issue	38,453.3 FY 2025 Total Request		
Trave		FY 2023	FY 2024 Expenditure	FY 2025 Funding	FY 2025 Total		
Trave	el In-State	FY 2023	FY 2024 Expenditure Plan	FY 2025 Funding Issue	FY 2025 Total Request		
Trave	Travel In-State Airfare and Other Common Carrier	FY 2023 Actuals	FY 2024 Expenditure Plan	FY 2025 Funding Issue	FY 2025 Total Request		
Trave	e <mark>l In-State</mark> Travel In-State Airfare and Other Common Carrier Charges	FY 2023 Actuals	FY 2024 Expenditure Plan	FY 2025 Funding Issue	FY 2025 Total Request		
Trave	In-State Travel In-State Airfare and Other Common Carrier Charges Mileage - Private Vehicle	FY 2023 Actuals - 0.2 1.0	FY 2024 Expenditure Plan	FY 2025 Funding Issue	FY 2025 Total Request		
Trave	el In-State Travel In-State Airfare and Other Common Carrier Charges Mileage - Private Vehicle Motor Pool Charges	FY 2023 Actuals - 0.2 1.0 219.0	FY 2024 Expenditure Plan	FY 2025 Funding Issue	FY 2025 Total Request		
Trave	In-State Travel In-State Airfare and Other Common Carrier Charges Mileage - Private Vehicle Motor Pool Charges Car Rental In-State	FY 2023 Actuals - 0.2 1.0 219.0 0.4	FY 2024 Expenditure Plan	FY 2025 Funding Issue	FY 2025 Total Request		
Trave	In-State Travel In-State Airfare and Other Common Carrier Charges Mileage - Private Vehicle Motor Pool Charges Car Rental In-State Lodging	FY 2023 Actuals 0.2 1.0 219.0 0.4 34.6	FY 2024 Expenditure Plan	FY 2025 Funding Issue	FY 2025 Total Request		
Trave	el In-State Travel In-State Airfare and Other Common Carrier Charges Mileage - Private Vehicle Motor Pool Charges Car Rental In-State Lodging Meals with Overnight Stay	FY 2023 Actuals - 0.2 1.0 219.0 0.4 34.6 15.8	FY 2024 Expenditure Plan	FY 2025 Funding Issue	FY 2025 Total Request		
Trave	In-State Travel In-State Airfare and Other Common Carrier Charges Mileage - Private Vehicle Motor Pool Charges Car Rental In-State Lodging Meals with Overnight Stay Meals without Overnight Stay	FY 2023 Actuals 0.2 1.0 219.0 0.4 34.6 15.8 0.5	FY 2024 Expenditure Plan	FY 2025 Funding Issue	FY 2025 Total Request		
Fund	In-State Travel In-State Airfare and Other Common Carrier Charges Mileage - Private Vehicle Motor Pool Charges Car Rental In-State Lodging Meals with Overnight Stay Meals without Overnight Stay Other Miscellaneous In- State Travel Expenditure Category Total: Source	FY 2023 Actuals 0.2 1.0 219.0 0.4 34.6 15.8 0.5 1.0	FY 2024 Expenditure Plan 115.1 - - - - - - - - - - - - - - - - - - -	FY 2025 Funding Issue 38.0 - - - - - - - - - - - - - - - - - - -	FY 2025 Total Request 153.1 - - - - - - - - - - - - - - - - - - -		
Fund	In-State Travel In-State Airfare and Other Common Carrier Charges Mileage - Private Vehicle Motor Pool Charges Car Rental In-State Lodging Meals with Overnight Stay Meals without Overnight Stay Other Miscellaneous In- State Travel Expenditure Category Total:	FY 2023 Actuals 0.2 1.0 219.0 0.4 34.6 15.8 0.5 1.0	FY 2024 Expenditure Plan 115.1 - - - - - - - - - - - - - - - - - - -	FY 2025 Funding Issue 38.0 - - - - - - - - - - - - - - - - - - -	FY 2025 Total Request 153.1 - - - - - - - - - - - - - - - - - - -		
Fund	In-State Travel In-State Airfare and Other Common Carrier Charges Mileage - Private Vehicle Motor Pool Charges Car Rental In-State Lodging Meals with Overnight Stay Meals without Overnight Stay Other Miscellaneous In- State Travel Expenditure Category Total: Source	FY 2023 Actuals 0.2 1.0 219.0 0.4 34.6 15.8 0.5 1.0	FY 2024 Expenditure Plan 115.1 - - - - - - - - - - - - - - - - - - -	FY 2025 Funding Issue 38.0 - - - - - - - - - - - - - - - - - - -	FY 2025 Total Request 153.1 - - - - - - - - - - - - - - - - - - -		
Fund Appropr	In-State Travel In-State Airfare and Other Common Carrier Charges Mileage - Private Vehicle Motor Pool Charges Car Rental In-State Lodging Meals with Overnight Stay Meals without Overnight Stay Other Miscellaneous In- State Travel Expenditure Category Total: Source riated Funds DEQ Emissions Inspection Fund	FY 2023 Actuals 0.2 1.0 219.0 0.4 34.6 15.8 0.5 1.0 272.5	FY 2024 Expenditure Plan 115.1 - - - - - - - - - - - - - - - - - - -	FY 2025 Funding Issue 38.0 - - - - - - - - - - - - - - - - - - -	FY 2025 Total Request 153.1 - - - - - - - - - - - - - - - - - - -		

192.9

95.1

38.0

133.1

Agency: Department of Environmental Quality						
Progra	m: Air Quality					
		FY 2023 Actuals	FY 2024 Expenditure Plan	FY 2025 Funding Issue	FY 2025 Total Request	
Non-Ap	propriated Funds					
EV2000	Federal Grants Fund (Non-Appropriated)	79.5	20.0	-	20.0	
	Non-Appropriated Funds Total:	79.5	20.0	-	20.0	
	Fund Source Total:	272.5	115.1	38.0	153.1	
Trave	I Out-Of-State	FY 2023 Actuals	FY 2024 Expenditure Plan	FY 2025 Funding Issue	FY 2025 Total Request	
Thave				1550e	Request	
	Travel Out of State	-	62.0	-	62.0	
	Airfare and Other Common Carrier Charges	13.3	-	-	-	
	Car Rental Out-of-State	0.2	-	-	-	
	Lodging Out-of-State	13.5	-	-	-	
	Meals with Overnight Stay	5.4	-	-	-	
	Other Miscellaneous Out-of- State Travel	1.1	-	-	-	
	Expenditure Category Total:	33.4	62.0		62.0	
	Source					
	riated Funds					
EV2082	DEQ Emissions Inspection Fund (Appropriated)	3.2	12.0	-	12.0	
EV2226	Air Quality Fund (Appropriated)	11.4	20.5	-	20.5	
EV2328	Permit Administration Fund (Appropriated)	10.9	25.0		25.0	
Non-Ap	Appropriated Funds Total:	25.5	57.5	-	57.5	
EV2000	Federal Grants Fund (Non-Appropriated)	7.9	4.5	-	4.5	
	Non-Appropriated Funds Total:	7.9	4.5	-	4.5	
	Fund Source Total:	33.4	62.0	-	62.0	
Aid To	o Organizations & Individuals	FY 2023 Actuals	FY 2024 Expenditure Plan	FY 2025 Funding Issue	FY 2025 Tota Request	
	Aid to Organizations and Individuals	· ·	3,056.3	443.6	3,499.9	
	Aid to Counties	1,363.0	-	-		
	Aid to Other Governments	11.0	-	-	-	

Aid to Other Organizations

Interagency Aid & Assistance Transfers

493.5

172.4

_

-

Agency	2: Department of Environmental Q	uality			
Program	m: Air Quality				
		FY 2023 Actuals	FY 2024 Expenditure Plan	FY 2025 Funding Issue	FY 2025 Total Request
	Expenditure Category Total:	2,039.8	3,056.3	443.6	3,499.9
Fund	Source				
Appropr	iated Funds				
EV2082	DEQ Emissions Inspection Fund (Appropriated)	1,234.6	1,512.1	-	1,512.1
EV2226	Air Quality Fund (Appropriated)	70.5	463.2	443.6	906.8
Non-App	Appropriated Funds Total:	1,305.1	1,975.3	443.6	2,418.9
EV2000	Federal Grants Fund (Non-Appropriated)	734.8	1,081.0	-	1,081.0
	Non-Appropriated Funds Total:	734.8	1,081.0	-	1,081.0
	Fund Source Total:	2,039.8	3,056.3	443.6	3,499.9
Other	Operating Expenditures	FY 2023 Actuals	FY 2024 Expenditure Plan	FY 2025 Funding Issue	FY 2025 Total Request

Other Operating Expenses	-	1,184.8	17.0	1,201.8
External Programming and System Development Costs	19.6	-	-	-
External Telecommunications Charges	48.0	-	-	-
Electricity	16.9	-	-	-
Building Rent Charges to State Agencies	8.4	-	-	-
Rental of Land & Buildings	2.5	-	-	-
Rental of Other Machinery & Equipment	1.7	-	-	-
Miscellaneous Rent	0.7	-	-	-
Late Charges on Overdue Payments	0.0	-	-	-
Repair & Maintenance - Other Equipment	29.7	-	-	-
Repair & Maintenance - Other	64.1	-	-	-
Software Support, Maintenance Short-term Licensing	18.0	-	-	-
Uniforms	0.9	-	-	-
Office Supplies	0.7	-	-	-
Computer Supplies	1.4	-	-	-
Automotive and Transportation Fuels	0.8	-	-	-
Repair & Maintenance Supplies - Neither Automotive Nor Related to Buildings	6.3	-	-	-
Other Operating Supplies	20.8	-	-	-

Progran	n: Air Quality				
		FY 2023 Actuals	FY 2024 Expenditure Plan	FY 2025 Funding Issue	FY 2029 Tota Reques
	Employee Tuition Reimbursement	6.7		-	
	Conference Registration / Attendance Fees	11.3	-	-	
	Other Education & Training Costs	1.4	-	-	
	Advertising	61.3	-	-	
	External Printing	19.9	-	-	
	Postage & Delivery	9.4	-	-	
	Document Shredding and Destruction Services	0.4	-	-	
	Dues	18.0	-	-	
	Books, Subscriptions & Publications	2.2	-	-	
	Employee Relocations	4.6	-	-	
	Other Miscellaneous Operating	0.9	-	-	
	Expenditure Category Total:	376.4	1,184.8	17.0	1,201.
Appropr EV2082	iated Funds DEQ Emissions Inspection Fund (Appropriated)	34.7	21.7	-	21.
EV2226	Air Quality Fund (Appropriated)	109.9	116.7	17.0	133.
EV2328	Permit Administration Fund (Appropriated)	110.2	877.9		877.
Non-App	Appropriated Funds Total:	254.8	1,016.3	17.0	1,033.
EV2000	Federal Grants Fund (Non-Appropriated)	121.6	168.5	-	168.
	Non-Appropriated Funds Total:	121.6	168.5	-	168.
	Fund Source Total:	376.4	1,184.8	17.0	1,201.
Capita	al Equipment	FY 2023 Actuals	FY 2024 Expenditure Plan	FY 2025 Funding Issue	FY 202 Tota Reques
	Capital Equipment	·	271.7		271.
	Other Equipment - Capital Purchase	124.6	-	-	
	Expenditure Category Total:	124.6	271.7	-	271.
	Source				
	iated Funds				
EV2226	Air Quality Fund (Appropriated)	77.3	35.0	-	35.
EV2328	Permit Administration Fund (Appropriated)	3.0	14.0	-	14.

Program	m: Air Quality				
		FY 2023 Actuals	FY 2024 Expenditure Plan	FY 2025 Funding Issue	FY 2025 Total Request
Non An	Appropriated Funds Total:	80.3	49.0	-	49.0
EV2000	Federal Grants Fund (Non-Appropriated)	44.3	222.7		222.7
	Non-Appropriated Funds Total:	44.3	222.7	·	222.
	Fund Source Total:	124.6	271.7		271.7
Non-C	Capital Equipment	FY 2023 Actuals	FY 2024 Expenditure Plan	FY 2025 Funding Issue	FY 2025 Tota Reques
	Non-Capital Resources	·	40.2		40.2
	Computer Equipment – Non- Capitalized Purchases	8.4	-	-	
	Telecommunications Equipment - Non- Capital Purchase	2.0	-	-	
	Other Equipment - Non- Capital Purchase	31.5	-	-	
	Expenditure Category Total:	41.9	40.2	-	40.2
Fund	Source				
Appropr	iated Funds				
EV2082	DEQ Emissions Inspection Fund (Appropriated)	0.7	1.0	-	1.0
EV2226	Air Quality Fund (Appropriated)	5.3	7.5	-	7.5
EV2328	Permit Administration Fund (Appropriated)	3.1	19.4	-	19.4
Non-Apr	Appropriated Funds Total:	9.1	27.9	-	27.9
 ≣V2000	Federal Grants Fund (Non-Appropriated)	32.8	12.3	_	12.3
	Non-Appropriated Funds Total:	32.8	12.3	<u> </u>	12.3
	Fund Source Total:	41.9	40.2	-	40.2
Cost	Allocation & Indirect Costs	FY 2023 Actuals	FY 2024 Expenditure Plan	FY 2025 Funding Issue	FY 2029 Tota Reques
	Cost Allocation	·	5,688.7	1,703.3	7,392.0
	Indirect Cost Charges	4,061.3	-	-	1,002.0
	Expenditure Category Total:	4,061.3	5,688.7	1,703.3	7,392.0

Appropriated Funds

Agency	2: Department of Environmental C	uality			
Program	n: Air Quality				
		FY 2023 Actuals	FY 2024 Expenditure Plan	FY 2025 Funding Issue	FY 2025 Total Request
EV2082	DEQ Emissions Inspection Fund (Appropriated)	792.2	2,372.1	1,310.0	3,682.1
EV2226	Air Quality Fund (Appropriated)	1,067.4	1,032.1	393.3	1,425.4
EV2328	Permit Administration Fund (Appropriated)	1,216.5	1,242.5	-	1,242.5
Non-App	Appropriated Funds Total:	3,076.1	4,646.7	1,703.3	6,350.0
EV2000	Federal Grants Fund (Non-Appropriated)	985.3	935.3	-	935.3
EV2365	Voluntary Vehicle Repair & Retrofit Program Fund (Non-Appropriated)	-	106.7	-	106.7
	Non-Appropriated Funds Total:	985.3	1,042.0	-	1,042.0
	Fund Source Total:	4,061.3	5,688.7	1,703.3	7,392.0

Agency: Department of Environmental Quality							
Program: Waste Programs							
FTE		FY 2023 Actuals	FY 2024 Expenditure Plan	FY 2025 Funding Issue	FY 2025 Tota Request		
	FTE	139.6	156.1	-	156.1		
	Expenditure Category Total:	-	-	-	-		
	Source riated Funds						
EV2178	Hazardous Waste Management Fund (Appropriated)	6.5	6.2	-	6.2		
EV2226	Air Quality Fund (Appropriated)	0.8	1.1	-	1.1		
EV2289	Recycling Fund (Appropriated)	8.7	16.0	-	16.0		
EV2328	Permit Administration Fund (Appropriated)	0.6	0.8	-	0.8		
EV3110	Solid Waste Fee Fund (Appropriated)	10.0	6.0	-	6.0		
EV4100	Water Quality Fee Fund (Appropriated)	0.2	1.2	-	1.2		
EV9000	Indirect Cost Recovery Fund (Appropriated)	0.2	0.5	-	0.5		
Non-App	Appropriated Funds Total:	27.0	31.8		31.8		
EV2000	Federal Grants Fund (Non-Appropriated)	25.1	35.2	-	35.2		
EV2221	Water Quality Assurance Revolving Fund (Non-Appropriated)	34.9	32.0	-	32.0		
EV2271	Underground Storage Tank Revolving Fund (Non-Appropriated)	51.1	55.5	-	55.5		
EV2563	Institutional & Engineering Control Fund (Non-Appropriated)	0.1	-	-	-		
EV2564	Voluntary Remediation Fund (Non- Appropriated)	1.4	1.6	-	1.6		
	Non-Appropriated Funds Total:	112.6	124.3	-	124.3		
	Fund Source Total:	139.6	156.1		156.1		
Perso	nal Services	FY 2023 Actuals	FY 2024 Expenditure Plan	FY 2025 Funding Issue	FY 2025 Total Request		
	Personal Services	8,987.0	11,753.7	(296.6)	11,457.1		
	Expenditure Category Total:	8,987.0	11,753.7	(296.6)	11,457.1		
Fund	Source						
Appropr	iated Funds						
AA1000	General Fund (Appropriated)	-	-	683.2	683.2		
EV2178	Hazardous Waste Management Fund (Appropriated)	445.1	493.3	70.5	563.8		

Agency	2: Department of Environmental Q	uality			
Progran	n: Waste Programs				
		FY 2023 Actuals	FY 2024 Expenditure Plan	FY 2025 Funding Issue	FY 2025 Total Request
EV2226	Air Quality Fund (Appropriated)	54.9	93.0	-	93.0
EV2289	Recycling Fund (Appropriated)	559.4	1,227.9	(1,050.3)	177.6
EV2328	Permit Administration Fund (Appropriated)	42.9	65.2	-	65.2
EV3110	Solid Waste Fee Fund (Appropriated)	636.9	503.6	-	503.6
EV4100	Water Quality Fee Fund (Appropriated)	11.4	94.6	-	94.6
EV9000	Indirect Cost Recovery Fund (Appropriated)	11.4	38.9	-	38.9
	Appropriated Funds Total:	1,762.1	2,516.5	(296.6)	2,219.9
Non-App	propriated Funds				
EV2000	Federal Grants Fund (Non-Appropriated)	1,703.5	2,835.2	-	2,835.2
EV2221	Water Quality Assurance Revolving Fund (Non-Appropriated)	2,169.5	2,210.6	-	2,210.6
EV2271	Underground Storage Tank Revolving Fund (Non-Appropriated)	3,221.0	4,069.0	-	4,069.0
EV2563	Institutional & Engineering Control Fund (Non-Appropriated)	7.3	-	-	-
EV2564	Voluntary Remediation Fund (Non- Appropriated)	123.6	122.4	-	122.4
	Non-Appropriated Funds Total:	7,224.9	9,237.2	-	9,237.2
	Fund Source Total:	8,987.0	11,753.7	(296.6)	11,457.1

Employee Related Expenditures	FY 2023 Actuals	FY 2024 Expenditure Plan	FY 2025 Funding Issue	FY 2025 Total Request
Employee Related Expenses	-	4,484.9	(147.2)	4,337.7
FICA Taxes	663.7	-	-	-
Medical Insurance	1,456.1	-	-	-
Basic Life	0.8	-	-	-
Long-Term Disability (ASRS)	11.5	-	-	-
Unemployment Compensation & Other State' Taxes	2.0	-	-	-
Dental Insurance	10.2	-	-	-
Workers' Compensation	76.3	-	-	-
Arizona State Retirement System	989.1	-	-	-
Alternate Retirement Contributions – Reemployed Retirees	4.3	-	-	-
Personnel Board Pro-Rata Charges	77.2	-	-	-
Information Technology Pro Rata Charge	51.0	-	-	-

Agency	C Department of Environmental Q	uality			
Progra	m: Waste Programs				
		FY 2023 Actuals	FY 2024 Expenditure Plan	FY 2025 Funding Issue	FY 2025 Total Request
	Accumulated Sick Leave Fund Charge	35.6	-		-
	Expenditure Category Total:	3,377.9	4,484.9	(147.2)	4,337.7
Fund	Source				
	riated Funds				
AA1000	General Fund (Appropriated)	_	_	233.9	233.9
EV2178	Hazardous Waste Management Fund (Appropriated)	177.1	198.4	28.5	226.9
EV2226	Air Quality Fund (Appropriated)	17.4	31.1	-	31.1
EV2289	Recycling Fund (Appropriated)	231.7	503.9	(409.6)	94.3
EV2328	Permit Administration Fund (Appropriated)	13.4	21.7	-	21.7
EV3110	Solid Waste Fee Fund (Appropriated)	231.1	172.4	-	172.4
EV4100	Water Quality Fee Fund (Appropriated)	4.0	33.8	-	33.8
EV9000	Indirect Cost Recovery Fund (Appropriated)	4.0	13.9	-	13.9
Non-Ap	Appropriated Funds Total:	678.7	975.2	(147.2)	828.0
EV2000	Federal Grants Fund (Non-Appropriated)	635.0	1,130.8	-	1,130.8
EV2221	Water Quality Assurance Revolving Fund (Non-Appropriated)	760.6	733.9	-	733.9
EV2271	Underground Storage Tank Revolving Fund (Non-Appropriated)	1,252.4	1,592.4	-	1,592.4
EV2563	Institutional & Engineering Control Fund (Non-Appropriated)	2.9	-	-	-
EV2564	Voluntary Remediation Fund (Non- Appropriated)	48.3	52.6	-	52.6
	Non-Appropriated Funds Total:	2,699.1	3,509.7	-	3,509.7
	Fund Source Total:	3,377.9	4,484.9	(147.2)	4,337.7
Profe	ssional & Outside Services	FY 2023 Actuals	FY 2024 Expenditure Plan	FY 2025 Funding Issue	FY 2025 Total Request
	Professional and Outside Services	-	28,042.1	163.1	28,205.2
	Attorney General Legal Services	807.7	-	-	-

1.0

5.8

235.3

-

-

_

_

External Legal Services

Other Medical Services

Temporary Agency Services

_

_

-

_

_

Agency: Department of Environmental Quality						
Prograr	m: Waste Programs					
		FY 2023 Actuals	FY 2024 Expenditure Plan	FY 2025 Funding Issue	FY 2025 Total Request	
	Vendor Travel – Tax Reportable	1.7	-	-	-	
	Other Professional & Outside Services	19,199.0	-	-	-	
	Expenditure Category Total:	20,369.7	28,042.1	163.1	28,205.2	
Fund	Source					
Appropr	iated Funds					
AA1000	General Fund (Appropriated)	-	-	107.7	107.7	
EV2178	Hazardous Waste Management Fund (Appropriated)	179.2	373.4	55.4	428.8	
EV2226	Air Quality Fund (Appropriated)	3.6	-	-	-	
EV2289	Recycling Fund (Appropriated)	18.7	45.8	-	45.8	
EV3031	Emergency Response Fund (Appropriated)	39.7	-	-	-	
EV3110	Solid Waste Fee Fund (Appropriated)	58.0	79.4	-	79.4	
EV4100	Water Quality Fee Fund (Appropriated)	3.6	-	-	-	
EV9000	Indirect Cost Recovery Fund (Appropriated)	3.6	-	-	-	
Non-App	Appropriated Funds Total:	306.5	498.6	163.1	661.7	
EV2000	Federal Grants Fund (Non-Appropriated)	2,526.9	5,791.5	-	5,791.5	
EV2221	Water Quality Assurance Revolving Fund (Non-Appropriated)	9,273.6	11,249.3	-	11,249.3	
EV2271	Underground Storage Tank Revolving Fund (Non-Appropriated)	7,800.8	9,412.3	-	9,412.3	
EV2500	IGA and ISA Fund (Non-Appropriated)	331.7	975.4	-	975.4	
EV2564	Voluntary Remediation Fund (Non- Appropriated)	130.0	115.0	-	115.0	
EV3006	Specific Site Judgment Fund (Non- Appropriated)	0.2	-	-	-	
	Non-Appropriated Funds Total:	20,063.2	27,543.5	-	27,543.5	
	Fund Source Total:	20,369.7	28,042.1	163.1	28,205.2	
Trave	I In-State	FY 2023 Actuals	FY 2024 Expenditure Plan	FY 2025 Funding Issue	FY 2025 Total Request	
	Travel In-State	-	64.2	7.2	71.4	
	Airfare and Other Common Carrier Charges	0.3	-	-	-	
	Mileage - Private Vehicle	2.0	-	-	-	

Agency	2: Department of Environmental Q	uality			
Program	n: Waste Programs				
		FY 2023 Actuals	FY 2024 Expenditure Plan	FY 2025 Funding Issue	FY 2025 Tota Request
	Motor Pool Charges	135.5		-	-
	Car Rental In-State	1.8	-	-	-
	Lodging	14.6	-	-	-
	Meals with Overnight Stay	4.2	-	-	-
	Meals without Overnight Stay	1.3	-	-	-
	Other Miscellaneous In- State Travel	1.1	-	-	-
	Expenditure Category Total:	160.7	64.2	7.2	71.4
	Source iated Funds				
AA1000	General Fund (Appropriated)	-	-	6.8	6.8
EV2178	Hazardous Waste Management Fund (Appropriated)	14.4	3.0	0.4	3.4
EV2289	Recycling Fund (Appropriated)	0.1	0.3	-	0.3
EV3110	Solid Waste Fee Fund (Appropriated)	33.9	5.0	-	5.0
Non-App	Appropriated Funds Total:	48.4	8.3	7.2	15.5
EV2000	Federal Grants Fund (Non-Appropriated)	14.1	30.6	-	30.6
EV2221	Water Quality Assurance Revolving Fund (Non-Appropriated)	14.5	10.8	-	10.8
EV2271	Underground Storage Tank Revolving Fund (Non-Appropriated)	83.3	14.0	-	14.0
EV2564	Voluntary Remediation Fund (Non- Appropriated)	0.3	0.5	-	0.5
	Non-Appropriated Funds Total:	112.3	55.9	-	55.9
	Fund Source Total:	160.7	64.2	7.2	71.4

Travel Out-Of-State	FY 2023 Actuals	FY 2024 Expenditure Plan	FY 2025 Funding Issue	FY 2025 Total Request
Travel Out of State	-	73.2	5.6	78.8
Airfare and Other Common Carrier Charges	10.2	-	-	-
Car Rental Out-of-State	1.0	-	-	-
Lodging Out-of-State	10.0	-	-	-
Meals with Overnight Stay	3.2	-	-	-
Other Miscellaneous Out-of- State Travel	0.9	-	-	-
Expenditure Category Total:	25.3	73.2	5.6	78.8

Agency: Department of Environmental Quality

Waste Programs

Program:

		FY 2023 Actuals	FY 2024 Expenditure Plan	FY 2025 Funding Issue	FY 2025 Total Request
Fund	Source				
Appropr	iated Funds				
AA1000	General Fund (Appropriated)	-	-	4.8	4.8
EV2178	Hazardous Waste Management Fund (Appropriated)	1.4	5.1	0.8	5.9
EV3110	Solid Waste Fee Fund (Appropriated)	0.1	3.6	-	3.6
Non-App	Appropriated Funds Total:	1.4	8.7	5.6	14.3
EV2000	Federal Grants Fund (Non-Appropriated)	18.5	58.1	-	58.1
EV2221	Water Quality Assurance Revolving Fund (Non-Appropriated)	2.9	4.7	-	4.7
EV2271	Underground Storage Tank Revolving Fund (Non-Appropriated)	2.5	1.7	-	1.7
	Non-Appropriated Funds Total:	23.8	64.5	-	64.5
	Fund Source Total:	25.3	73.2	5.6	78.8

Aid To	Organizations & Individuals	FY 2023 Actuals	FY 2024 Expenditure Plan	FY 2025 Funding Issue	FY 2025 Total Request
	Aid to Organizations and Individuals	-	22,810.1	2,000.0	24,810.1
	Aid to Counties	44.3	-	-	-
	Aid to Municipalities	270.3	-	-	-
	Aid to Other Governments	47.3	-	-	-
	Aid to Other Organizations	15,292.5	-	-	-
	Environmental Aid	499.9	-	-	-
	Expenditure Category Total:	16,154.3	22,810.1	2,000.0	24,810.1
	Source iated Funds				
EV2289	Recycling Fund (Appropriated)	-	1,000.0	2,000.0	3,000.0
EV3031	Emergency Response Fund (Appropriated)	(0.0)	-	-	-
Non-App	Appropriated Funds Total:	(0.0)	1,000.0	2,000.0	3,000.0
EV2000	Federal Grants Fund (Non-Appropriated)	156.3	210.1	-	210.1
EV2271	Underground Storage Tank Revolving Fund (Non-Appropriated)	15,997.9	21,600.0	-	21,600.0
	Non-Appropriated Funds Total:	16,154.3	21,810.1		21,810.1

rogram	: Waste Programs				
		FY 2023 Actuals	FY 2024 Expenditure Plan	FY 2025 Funding Issue	FY 2029 Tota Reques
	Fund Source Total:	16,154.3	22,810.1	2,000.0	24,810.4
			FY 2024	FY 2025	FY 202
Other (Operating Expenditures	FY 2023 Actuals	Expenditure Plan	Funding Issue	Tota Reques
	Other Operating Expenses	-	2,602.0	172.5	2,774.
	External Programming and System Development Costs	62.7	-	-	
	External Telecommunications Charges	25.4	-	-	
	Sanitation Waste Disposal	1.4	-	-	
	Water	0.0	-	-	
	Miscellaneous Rent	0.1	-	-	
	Repair & Maintenance - Vehicles	0.0	-	-	
	Repair & Maintenance - Computer Equipment	3.8	-	-	
	Repair & Maintenance - Other Equipment	0.7	-	-	
	Software Support, Maintenance Short-term Licensing	15.3	-	-	
	Uniforms	14.2	-	-	
	Office Supplies	0.2	-	-	
	Computer Supplies	2.1	-	-	
	Other Operating Supplies	464.5	-	-	
	Employee Tuition Reimbursement	2.1	-	-	
	Conference Registration / Attendance Fees	6.6	-	-	
	Other Education & Training Costs	0.2	-	-	
	Advertising	4.0	-	-	
	External Printing	32.3	-	-	
	Postage & Delivery	3.0	-	-	
	Translation and sign language services	0.2	-	-	
	Dues	20.7	-	-	
	Books, Subscriptions & Publications	5.7	-	-	
	Other Miscellaneous Operating	2.2	-	-	
	Expenditure Category Total:	667.5	2,602.0	172.5	2,774.
Fund S	ource				
ppropria	ated Funds				
A1000	General Fund (Appropriated)	-	-	27.4	27.

-		
1	ency:	
Au	ency.	

Department of Environmental Quality

Program: Waste Programs

		FY 2023 Actuals	FY 2024 Expenditure Plan	FY 2025 Funding Issue	FY 2025 Total Request
EV2178	——————————————————————————————————————	89.0	19.4	2.9	22.3
EV2226	Air Quality Fund (Appropriated)	0.2	0.3	-	0.3
EV2289	Recycling Fund (Appropriated)	0.3	869.6	-	869.6
EV3031	Emergency Response Fund (Appropriated)	436.0	132.8	142.2	275.0
EV3110	Solid Waste Fee Fund (Appropriated)	17.9	1,415.1	-	1,415.1
EV4100	Water Quality Fee Fund (Appropriated)	0.2	0.3	-	0.3
EV9000	Indirect Cost Recovery Fund (Appropriated)	0.2	0.3	-	0.3
Non-App	Appropriated Funds Total:	543.9	2,437.8	172.5	2,610.3
EV2000	Federal Grants Fund (Non-Appropriated)	9.9	25.6	-	25.6
EV2221	Water Quality Assurance Revolving Fund (Non-Appropriated)	38.2	29.4	-	29.4
EV2271	Underground Storage Tank Revolving Fund (Non-Appropriated)	75.4	109.2	-	109.2
	Non-Appropriated Funds Total:	123.6	164.2	-	164.2
	Fund Source Total:	667.5	2,602.0	172.5	2,774.5
Capita	al Equipment	FY 2023 Actuals	FY 2024 Expenditure Plan	FY 2025 Funding Issue	FY 2025 Total Request
	Other Equipment - Capital Purchase	414.3	_		-
	Expenditure Category Total:	414.3	•	-	-
	Source propriated Funds				
EV2221	Water Quality Assurance Revolving Fund (Non-Appropriated)	414.3	-	-	-
	Non-Appropriated Funds Total:	414.3	-	-	-
	Fund Source Total:	414.3	•	-	-
Non-C	Capital Equipment	FY 2023 Actuals	FY 2024 Expenditure Plan	FY 2025 Funding Issue	FY 2025 Total Request
	Non-Capital Resources		7.7	-	7.7

Non-Capital Resources-7.7-Furniture - Non-Capital Purchase1.1--

-

Agency	2: Department of Environmental Q	uality			
Program	n: Waste Programs				
		FY 2023 Actuals	FY 2024 Expenditure Plan	FY 2025 Funding Issue	FY 2025 Total Request
	Computer Equipment – Non- Capitalized Purchases	3.0	-	-	-
	Other Equipment - Non- Capital Purchase	4.1	-	-	-
	Expenditure Category Total:	8.2	7.7	-	7.7
Fund	Source				
Appropr	iated Funds				
EV2178	Hazardous Waste Management Fund (Appropriated)	1.5	-	-	-
EV3110	Solid Waste Fee Fund (Appropriated)	1.5	-	-	-
Non-Apr	Appropriated Funds Total:	3.0	-	-	-
EV2221	Water Quality Assurance Revolving Fund (Non-Appropriated)	0.9	1.5	-	1.5
EV2271	Underground Storage Tank Revolving Fund (Non-Appropriated)	4.3	6.2	-	6.2
	Non-Appropriated Funds Total:	5.1	7.7	-	7.7
	Fund Source Total:	8.2	7.7	·	7.7
Cost	Allocation & Indirect Costs	FY 2023 Actuals	FY 2024 Expenditure Plan	FY 2025 Funding Issue	FY 2025 Total Request
	Cost Allocation	-	7,807.0	(472.4)	7,334.6
	Indirect Cost Charges	5,557.2	-	-	-
	Expenditure Category Total:	5,557.2	7,807.0	(472.4)	7,334.6
Fund	Source				
Appropr	iated Funds				
AA1000	General Fund (Appropriated)	-	-	41.6	41.6
EV2178	Hazardous Waste Management Fund (Appropriated)	147.4	184.5	26.1	210.6
EV2226	Air Quality Fund (Appropriated)	32.5	45.9	-	45.9
EV2289	Recycling Fund (Appropriated)	356.0	644.0	(540.1)	103.9
EV2328	Permit Administration Fund (Appropriated)	25.3	32.2	-	32.2
EV3110	Solid Waste Fee Fund (Appropriated)	390.6	30.7	-	30.7
EV4100	Water Quality Fee Fund (Appropriated)	7.0	47.5		47.5
	Appropriated Funds Total:	958.8	984.8	(472.4)	512.4

Agency: Department of Environmental Quality

Program: Waste Programs

		FY 2023 Actuals	FY 2024 Expenditure Plan	FY 2025 Funding Issue	FY 2025 Total Request
Non-App	propriated Funds				
EV2000	Federal Grants Fund (Non-Appropriated)	1,052.3	1,728.2	-	1,728.2
EV2221	Water Quality Assurance Revolving Fund (Non-Appropriated)	1,318.5	1,876.9	-	1,876.9
EV2271	Underground Storage Tank Revolving Fund (Non-Appropriated)	2,145.7	3,076.0	-	3,076.0
EV2500	IGA and ISA Fund (Non-Appropriated)	-	68.3	-	68.3
EV2563	Institutional & Engineering Control Fund (Non-Appropriated)	4.6	-	-	-
EV2564	Voluntary Remediation Fund (Non- Appropriated)	77.3	72.8	-	72.8
	Non-Appropriated Funds Total:	4,598.4	6,822.2	-	6,822.2
	Fund Source Total:	5,557.2	7,807.0	(472.4)	7,334.6

Trans	fers-Out	FY 2023 Actuals	FY 2024 Expenditure Plan	FY 2025 Funding Issue	FY 2025 Total Request
	Transfers	·	15,310.0	1,400.0	16,710.0
	Transfers Out – Not Subject to Cost Allocation	1,388.7	-	-	-
	Expenditure Category Total:	1,388.7	15,310.0	1,400.0	16,710.0
Fund	Source				
Approp	riated Funds				
AA1000	General Fund (Appropriated)	-	15,000.0	1,400.0	16,400.0
EV2178	Hazardous Waste Management Fund (Appropriated)	82.9	-	-	-
EV2289	Recycling Fund (Appropriated)	1,000.0	-	-	-
Non-Ap	Appropriated Funds Total:	1,082.9	15,000.0	1,400.0	16,400.0
EV2000	Federal Grants Fund (Non-Appropriated)	165.8	168.0	-	168.0
EV2221	Water Quality Assurance Revolving Fund (Non-Appropriated)	140.0	140.0	-	140.0
EV2271	Underground Storage Tank Revolving Fund (Non-Appropriated)	-	2.0	-	2.0
	Non-Appropriated Funds Total:	305.8	310.0	-	310.0
	Fund Source Total:	1,388.7	15,310.0	1,400.0	16,710.0

Agency: Department of Environmental Quality							
Program	m: Water Quality						
FTE		FY 2023 Actuals	FY 2024 Expenditure Plan	FY 2025 Funding Issue	FY 2025 Total Request		
	FTE	147.5	136.8		136.8		
	Expenditure Category Total:	-	-		-		
Fund	Source						
	riated Funds						
AA1000	General Fund (Appropriated)	4.0	5.0	_	5.0		
EV4100	Water Quality Fee Fund (Appropriated)	73.2	78.1	-	78.1		
EV4150	Safe Drinking Water Program Fund (Appropriated)	7.5	11.5	-	11.5		
Non-App	Appropriated Funds Total:	84.7	94.6	-	94.6		
EV2000	Federal Grants Fund (Non-Appropriated)	30.8	30.0	-	30.0		
EV2221	Water Quality Assurance Revolving Fund (Non-Appropriated)	9.6	11.9	-	11.9		
EV2308	Monitoring Assistance Fund (Non- Appropriated)	0.5	0.3	-	0.3		
EV2500	IGA and ISA Fund (Non-Appropriated)	21.9	-		-		
	Non-Appropriated Funds Total:	62.8	42.2	-	42.2		
	Fund Source Total:	147.5	136.8	-	136.8		
Perso	nal Services	FY 2023 Actuals	FY 2024 Expenditure Plan	FY 2025 Funding Issue	FY 2025 Total Request		
	Personal Services	9,656.3	11,036.9	(724.9)	10,312.0		
	Expenditure Category Total:	9,656.3	11,036.9	(724.9)	10,312.0		
Fund	Source						
Appropr	iated Funds						
AA1000	General Fund (Appropriated)	255.0	403.1	(403.1)	-		
EV4100	Water Quality Fee Fund (Appropriated)	4,764.4	6,383.1	(0.0)	6,383.1		
EV4150	Safe Drinking Water Program Fund (Appropriated)	514.3	993.7	(321.8)	671.9		
	Appropriated Funds Total:	5,533.7	7,779.9	(724.9)	7,055.0		

Agency: Department of Environmental Quality

Program:

Water Quality

		FY 2023 Actuals	FY 2024 Expenditure Plan	FY 2025 Funding Issue	FY 2025 Total Request
Non-App	propriated Funds				noquoor
EV2000	Federal Grants Fund (Non-Appropriated)	2,044.3	2,349.0	-	2,349.0
EV2221	Water Quality Assurance Revolving Fund (Non-Appropriated)	649.5	884.8	-	884.8
EV2308	Monitoring Assistance Fund (Non- Appropriated)	34.2	23.2	-	23.2
EV2500	IGA and ISA Fund (Non-Appropriated)	1,394.6	-	-	-
	Non-Appropriated Funds Total:	4,122.6	3,257.0	-	3,257.0
	Fund Source Total:	9,656.3	11,036.9	(724.9)	10,312.0

Emplo	oyee Related Expenditures	FY 2023 Actuals	FY 2024 Expenditure Plan	FY 2025 Funding Issue	FY 2025 Total Request
	Employee Related Expenses	·	4,010.8	(268.3)	3,742.5
	FICA Taxes	714.6	-	-	-
	Medical Insurance	1,477.8	-	-	-
	Basic Life	0.9	-	-	-
	Long-Term Disability (ASRS)	12.0	-	-	-
	Unemployment Compensation & Other State' Taxes	2.0	-	-	-
	Dental Insurance	10.6	-	-	-
	Workers' Compensation	81.9	-	-	-
	Arizona State Retirement System	1,031.3	-	-	-
	Alternate Retirement Contributions – Contracted Retirees	6.5	-	-	-
	Alternate Retirement Contributions – Reemployed Retirees	2.0	-	-	-
	Personnel Board Pro-Rata Charges	83.0	-	-	-
	Information Technology Pro Rata Charge	55.2	-	-	-
	Accumulated Sick Leave Fund Charge	38.5	-	-	-
	Expenditure Category Total:	3,516.2	4,010.8	(268.3)	3,742.5
	Source riated Funds				
AA1000	General Fund (Appropriated)	96.7	154.4	(154.4)	-
EV4100	Water Quality Fee Fund (Appropriated)	1,688.3	2,277.6	(0.0)	2,277.6
EV4150	Safe Drinking Water Program Fund (Appropriated)	190.8	356.3	(113.9)	242.4

Age	ency
-----	------

Department of Environmental Quality

Program: Water Quality

		FY 2023 Actuals	FY 2024 Expenditure Plan	FY 2025 Funding Issue	FY 2025 Total Request
Non-App	Appropriated Funds Total:	1,975.8	2,788.3	(268.3)	2,520.0
EV2000	Federal Grants Fund (Non-Appropriated)	797.2	922.6	-	922.6
EV2221	Water Quality Assurance Revolving Fund (Non-Appropriated)	214.7	289.8	-	289.8
EV2308	Monitoring Assistance Fund (Non- Appropriated)	14.5	10.1	-	10.1
EV2500	IGA and ISA Fund (Non-Appropriated)	514.1	-	-	-
	Non-Appropriated Funds Total:	1,540.5	1,222.5	-	1,222.5
	Fund Source Total:	3,516.2	4,010.8	(268.3)	3,742.5

Profes	ssional & Outside Services	FY 2023 Actuals	FY 2024 Expenditure Plan	FY 2025 Funding Issue	FY 2025 Total Request
	Professional and Outside Services	-	13,430.8	(5,145.1)	8,285.7
	Attorney General Legal Services	672.7	-	-	-
	External Legal Services	0.0	-	-	-
	Temporary Agency Services	911.6	-	-	-
	Education & Training	139.8	-	-	-
	Other Professional & Outside Services	6,018.5	-	-	-
	Expenditure Category Total:	7,742.6	13,430.8	(5,145.1)	8,285.7
	Source iated Funds				
AA1000	General Fund (Appropriated)	494.7	5,327.9	(5,327.9)	-
EV4100	Water Quality Fee Fund (Appropriated)	2,764.0	4,865.8	(0.0)	4,865.8
EV4150	Safe Drinking Water Program Fund (Appropriated)	94.6	90.9	182.8	273.7
	Appropriated Funds Total:	3,353.3	10,284.6	(5,145.1)	5,139.5

Agency: Department of Environmental Quality

Program:

Water Quality

		FY 2023	FY 2024 Expenditure	FY 2025 Funding	FY 2025 Total
		Actuals	Plan	Issue	Request
Non-App	propriated Funds	·			
EV2000	Federal Grants Fund (Non-Appropriated)	1,884.9	2,106.2	-	2,106.2
EV2221	Water Quality Assurance Revolving Fund (Non-Appropriated)	182.2	300.0	-	300.0
EV2271	Underground Storage Tank Revolving Fund (Non-Appropriated)	468.4	-	-	-
EV2308	Monitoring Assistance Fund (Non- Appropriated)	387.4	740.0	-	740.0
EV2500	IGA and ISA Fund (Non-Appropriated)	1,466.4	-	-	-
	Non-Appropriated Funds Total:	4,389.3	3,146.2	-	3,146.2
	Fund Source Total:	7,742.6	13,430.8	(5,145.1)	8,285.7

Trave	I In-State	FY 2023 Actuals	FY 2024 Expenditure Plan	FY 2025 Funding Issue	FY 2025 Total Request
	Travel In-State	·	112.6	(8.1)	104.5
	Mileage - Private Vehicle	4.8	-	-	-
	Motor Pool Charges	150.6	-	-	-
	Car Rental In-State	18.9	-	-	-
	Lodging	35.6	-	-	-
	Meals with Overnight Stay	10.3	-	-	-
	Meals without Overnight Stay	2.3	-	-	-
	Other Miscellaneous In- State Travel	7.3	-	-	-
	Expenditure Category Total:	229.8	112.6	(8.1)	104.5
	Source riated Funds				
AA1000	General Fund (Appropriated)	-	6.0	(6.0)	-
EV4100	Water Quality Fee Fund (Appropriated)	151.6	102.5	-	102.5
EV4150	Safe Drinking Water Program Fund (Appropriated)	28.2	4.1	(2.1)	2.0
Non-Ap	Appropriated Funds Total:	179.8	112.6	(8.1)	104.5
EV2000	Federal Grants Fund (Non-Appropriated)	21.4	-	-	-
EV2500	IGA and ISA Fund (Non-Appropriated)	28.6	-	-	-
	Non-Appropriated Funds Total:	50.0	-	-	-
	Fund Source Total:	229.8	112.6	(8.1)	104.5

Agency:	Department of Environmental Quality
---------	-------------------------------------

roa	rami
TUY	ram:

Water Quality

Trave	I Out-Of-State	FY 2023	FY 2024 Expenditure	FY 2025 Funding	FY 2025 Total
		Actuals	Plan	Issue	Request
	Travel Out of State	-	94.4	(25.0)	69.4
	Airfare and Other Common Carrier Charges	18.6	-	-	-
	Car Rental Out-of-State	0.7	-	-	-
	Lodging Out-of-State	26.0	-	-	-
	Meals with Overnight Stay	5.6	-	-	-
	Other Miscellaneous Out-of- State Travel	1.6	-	-	-
	Expenditure Category Total:	52.4	94.4	(25.0)	69.4
Fund	Source				
Appropr	riated Funds				
AA1000	General Fund (Appropriated)	6.9	25.0	(25.0)	-
EV4100	Water Quality Fee Fund (Appropriated)	40.9	56.0	(0.0)	56.0
EV4150	Safe Drinking Water Program Fund (Appropriated)	4.6	13.4	-	13.4
Non-App	Appropriated Funds Total:	52.4	94.4	(25.0)	69.4
EV2000	Federal Grants Fund (Non-Appropriated)	0.0	-	-	-
	Non-Appropriated Funds Total:	0.0	-	-	-
	Fund Source Total:	52.4	94.4	(25.0)	69.4
Aid To	o Organizations & Individuals	FY 2023 Actuals	FY 2024 Expenditure Plan	FY 2025 Funding Issue	FY 2025 Total Request
	Aid to Organizations and Individuals	-	826.1		826.1
	Aid to Municipalities	19.3	-	-	-
	Aid to Other Governments	9.6	-	-	-
	Aid to Other Organizations	112.8	-	-	-
	Interagency Aid & Assistance Transfers	155.8	-	-	-
	Expenditure Category Total:	297.5	826.1	-	826.1
Fund	Source				
Appropr	riated Funds				
AA1000	General Fund (Appropriated)	83.2	-	-	-
		40.0	0.5		
EV4100	Water Quality Fee Fund (Appropriated)	46.6	2.5	-	2.5

Agency: Department of Enviro	onmental Quality			
Program: Water Quality				
	FY 2023 Actuals	FY 2024 Expenditure Plan	FY 2025 Funding Issue	FY 2028 Tota Reques
Non-Appropriated Funds				
EV2000 Federal Grants Fund (Non-Appropriate	d) 143.6	723.6	-	723.6
V2500 IGA and ISA Fund (Non-Appropriated)	24.2	100.0	-	100.
Non-Appropriated Fund	s Total: 167.8	823.6	-	823.
Fund Source	e Total: 297.5	826.1	-	826.
	FY 2023	FY 2024 Expenditure	FY 2025 Funding	FY 202 Tota
Other Operating Expenditures	Actuals	Plan	Issue	Reques
Other Operating Expenses	-	7,093.2	(3.5)	7,089.
External Programming and System Development Costs	128.5	-	-	
External Telecommunications Charges	40.9	-	-	
Sanitation Waste Disposal	0.6	-	-	
Water	0.0	-	-	
Rental of Other Machinery & Equipmer	t 1.7	-	-	
Late Charges on Overdue Payments	0.0	-	-	
Repair & Maintenance - Vehicles	0.0	-	-	
Repair & Maintenance - Other Equipme	ent 1.7	-	-	
Software Support, Maintenance Short-t Licensing	erm 42.0	-	-	
Uniforms	6.2	-	-	
Office Supplies	1.0	-	-	
Automotive Lubricants & Supplies	0.2	-	-	
Repair & Maintenance Supplies - Neith Automotive Nor Related to Buildings	er 2.1	-	-	
Other Operating Supplies	47.5	-	-	
Employee Tuition Reimbursement	4.8	-	-	
Conference Registration / Attendance F	Fees 32.8	-	-	
Other Education & Training Costs	8.1	-	-	
Advertising	7.7	-	-	
External Printing	20.0	-	-	
Postage & Delivery	0.6	-	-	
Dues	41.7	-	-	
Books, Subscriptions & Publications	5.5	-	-	
Other Miscellaneous Operating	1.6		-	
Expenditure Categor	y Total: 395.2	7,093.2	(3.5)	7,089.

411 of 555

All dollars are presented in thousands (not FTE)

Operating Schedules

Date Printed:

8/30/2023 8:43:47 AM

Agency	: Department of Environmental Q	uality			
Prograr	n: Water Quality				
		FY 2023 Actuals	FY 2024 Expenditure Plan	FY 2025 Funding Issue	FY 2025 Tota Reques
Fund	Source				
Appropr	iated Funds				
AA1000	General Fund (Appropriated)	3.6	4.4	(4.4)	
EV4100	Water Quality Fee Fund (Appropriated)	219.8	7,061.2	- -	7,061.2
EV4150	Safe Drinking Water Program Fund (Appropriated)	155.9	27.6	0.9	28.5
Non-Anr	Appropriated Funds Total:	379.3	7,093.2	(3.5)	7,089.7
EV2000	Federal Grants Fund (Non-Appropriated)	1.8		_	
EV2500	IGA and ISA Fund (Non-Appropriated)	14.1	-	_	
212000	Non-Appropriated Funds Total:	15.9			
	Fund Source Total:	395.2	7,093.2	(3.5)	7,089.7
Capita	al Equipment	FY 2023 Actuals	FY 2024 Expenditure Plan	FY 2025 Funding Issue	FY 2025 Tota Reques
	Capital Equipment		100.0		100.0
	Other Equipment - Capital Purchase	- 85.0	100.0	-	100.0
	Expenditure Category Total:	85.0	100.0	-	100.0
Fund	Source				
Appropr	iated Funds				
AA1000	General Fund (Appropriated)	-	-	-	
EV4100	Water Quality Fee Fund (Appropriated)	85.0	100.0	-	100.0
	Appropriated Funds Total:	85.0	100.0	-	100.0
	Fund Source Total:	85.0	100.0	-	100.0
Non-C	Capital Equipment	FY 2023 Actuals	FY 2024 Expenditure Plan	FY 2025 Funding Issue	FY 2025 Tota Reques
	Non-Capital Resources	·	19.3		19.3
	Computer Equipment – Non- Capitalized Purchases	2.1	-	-	
	Telecommunications Equipment - Non- Capital Purchase	2.2	-	-	
	Other Equipment - Non- Capital Purchase	9.3	-	-	
	Expenditure Category Total:	13.6	19.3	-	19.3

Agency: Department of Environmental Quality					
Program	m: Water Quality				
		FY 2023 Actuals	FY 2024 Expenditure Plan	FY 2025 Funding Issue	FY 2025 Tota Request
Fund	Source				
Appropr	riated Funds				
AA1000	General Fund (Appropriated)	-	-	-	
EV4100	Water Quality Fee Fund (Appropriated)	13.6	14.0	-	14.0
Non-App	Appropriated Funds Total:	13.6	14.0	<u> </u>	14.0
EV2271	Underground Storage Tank Revolving Fund (Non-Appropriated)	-	5.3	-	5.3
EV2500	IGA and ISA Fund (Non-Appropriated)	-	-	-	
	Non-Appropriated Funds Total:	-	5.3	-	5.3
	Fund Source Total:	13.6	19.3	<u> </u>	19.3
Cost /	Allocation & Indirect Costs	FY 2023 Actuals	FY 2024 Expenditure Plan	FY 2025 Funding Issue	FY 2025 Tota Reques
	Cost Allocation	-	6,507.6	(727.6)	5,780.0
	Indirect Cost Charges	5,927.6	-		-
	Expenditure Category Total:	5,927.6	6,507.6	(727.6)	5,780.0
	Source riated Funds				
AA1000	General Fund (Appropriated)	158.3	579.2	(579.2)	
EV4100	Water Quality Fee Fund (Appropriated)	820.6	3,208.1	-	3,208.1
EV4150	Safe Drinking Water Program Fund (Appropriated)	317.3	505.8	(148.4)	357.4
Non-App	Appropriated Funds Total:	1,296.2	4,293.1	(727.6)	3,565.5
EV2000	Federal Grants Fund (Non-Appropriated)	1,278.7	1,357.9	-	1,357.9
EV2221	Water Quality Assurance Revolving Fund (Non-Appropriated)	388.9	455.6	-	455.6
EV2271	Underground Storage Tank Revolving Fund (Non-Appropriated)	2,083.1	336.9	-	336.9
EV2308	Monitoring Assistance Fund (Non- Appropriated)	21.9	64.1	-	64.1
EV2500	IGA and ISA Fund (Non-Appropriated)	858.9	-	-	
	Non-Appropriated Funds Total:	4,631.5	2,214.5	-	2,214.5
	Fund Source Total:	5,927.6	6,507.6	(727.6)	5,780.0

Agency	: Department of Environmental C	Quality			
Program	n: Water Quality				
Trans	fers-Out	FY 2023 Actuals	FY 2024 Expenditure Plan	FY 2025 Funding Issue	FY 2025 Total Request
	Transfers	-	9,620.0	-	9,620.0
	Transfers Out – Not Subject to Cost Allocation	6,400.0	-	-	-
	Expenditure Category Total:	6,400.0	9,620.0	-	9,620.0
	Source iated Funds				
AA1000	General Fund (Appropriated)	6,400.0	9,500.0	-	9,500.0
Non-App	Appropriated Funds Total:	6,400.0	9,500.0	-	9,500.0
EV2271	Underground Storage Tank Revolving Fund (Non-Appropriated)	-	120.0	-	120.0
	Non-Appropriated Funds Total:	-	120.0	-	120.0
	Fund Source Total:	6,400.0	9,620.0	-	9,620.0

~ ~ ~		n	~	
A	JE		L١	

Department of Environmental Quality

Administrative Costs Summary	FY 2025	
Personal Services	8,517.4	
ERE	2,800.7	
All Other	7,661.5	
Administrative Costs Total:	18,979.6	
Administrative Costs / Total Expenditure Ratio	Request	Admin %
FY 2025	273,328.9	6.9%

Transmittal Statement

Department of Environmental Quality

Governor Hobbs:

This and the accompanying schedules constitute the Statement of Federal Funds for this agency for Fiscal Year 2025.

To the best of my knowledge all statements and explanations submitted are true and correct.

Agency Head Signature

Grant Name	FY 2023 Expenditures	FY 2024 Expenditures	FY 2025 Expenditures	
128a State Response Grant	0	700	700	
Arizona Orphaned Well site Plugging, Remediation, and Restoration	1,569.5	11,127.68	11,127.68	
ASU Hub & Spoke	3.62	0	0	
Clean Air Act (CAA) IRA	0	154.03	154.03	
Environmental Information Exchange Network Grant Program and Related Assis	121.29	176.19	176.19	
HAZARDOUS MATERIALS EMERGENCY PREPAREDNESS GRANT	139.55	410.45	410.45	
Interagency Hazardous Materials Public Sector Training and Planning Grants	194.66	0	0	
Leaking Underground Storage Tank Trust Fund Corrective Action Program	897.11	1,353.76	1,353.76	
National Environmental Information Exchange Network Grant Program	89.23	107.25	107.25	
Nonpoint Source Implementation Grants	1,889.55	2,248.46	2,248.46	
Performance Partnership Grants	9,117.06	9,983.81	9,983.81	
PM2.5 Monitoring Network Grant	31.28	186.43	186.43	
Pollution Prevention (P2) Grant Program Funded by the Bipartisan Infrastructure	69.76	179.57	179.57	
State and Tribal Response Program Grants	868.88	0	0	
State Memorandum of Agreement Program for the Reimbursement of Technical	0	0	0	
State Programs for Control of Coal Combustion Residuals	0	308.82	308.82	
State Response Grant - BIL	651.04	1,387.22	1,387.22	
Superfund State, Political Subdivision, and Indian Tribe Site-Specific Cooperative	2,008.46	5,996.33	5,996.33	
Surveys, Studies, Research, Investigations, Demonstrations, and Special Purpos	378.14	217.01	217.01	
Underground Storage Tank (UST) Prevention, Detection, and Compliance Progr	324.61	411.37	411.37	
Water Pollution Control State, Interstate, and Tribal Program Support	220.6	0	0	
Water Pollution Control State, Interstate, and Tribal Program Support - FFY 2022	0	268.27	268.27	
Water Quality Management Planning	24.64	45.03	45.03	
Water Quality Management Planning BIL	26.57	195.21	195.21	

Agency:	EVA	Department of	Environmental Qua	ality			
Title:	HAZ	ARDOUS MATERI	ALS EMERGENCY PRE	PAREDNESS O	BRANT		
AFIS Grant No:	HME	P01	CFDA:	20.703	Grantor:	Interagency Hazardous Materials Public Sector Training and Planning Grants	
Periodic:	On-G	Boing	Start Date:	10/01/2022	End Date:	9/30/2025	
Type of Grant:	Com	petitive Funding	If Other, Explain:	Hazmat Emer Training Gran developing en	gency Prepare t will support th nergency plans	Emergency Planning - edness Planning and he state in s under the Emergency ght-To-Know Act of 1986.	
Fed. % or \$ Cap	:		Source of Match:	AQFF, WQAR	F, HMWF		
AFIS fund numb	per where	the grant is main	tained:	EV2		Administrative costs	
Is this Americar	n Recover	y and Reinvestme	ent Act money (Stimul	us)? No	F	are permitted to be paid using this	X
Is this from 202	0 federal	stimulus funding?	•	No	f	federal money:	^
Description:	tribal enha (EPC (HMI empl (SPS availa respo Emel remo oil, e' cond to ac flamr	effectiveness to sa nce implementation (RA); and encourage porating response T): To facilitate a "to oyees in the proper (T): to facilitate the able to conduct haz onsibility to respond rgency Response T te emergency resp thanol and other flat uct national outreat cidents and incider nable liquids by rail	fely and efficiently hand of the Emergency Plar ge a comprehensive app to transportation standa- rain the trainer" program handling of hazardous training of instructors, the ardous materials respond to hazardous materials raining Grant (ALERT): onders to respond to incommable liquids by rail. I	Ile hazardous ma ning and Comm proach to emerge rds. Hazardous I materials. Supp hereby increasing nder training pro accidents and i to promote hazr cidents or accide Hazardous Mate s to assist comm rtation of hazard cal personnel res	aterials accider unity Right-to- ency planning a Materials Instru- instructors wh lemental Public g the number o grams for indiv ncidents. Assis nat response to ints involving the rials Communi- nunities in prep- ous materials, sponsible for er	Know Act of 1986 and training by uctor Training Grant to will then train hazmat c Sector Training Grants of training instructors viduals with statutory stance for Local raining for volunteer or the transportation of crude ty Safety Grants (CS): to paring for and responding including Class 3	

transportation of hazardous materials, including Class 3 flammable liquids.

Agency: E	VA Department of	f Environmental Qua	ality			
Title:	National Environmental	Information Exchange N	Network G	rant Pro	gram	
AFIS Grant No:	EIXN01	CFDA:	66.608		Grantor:	Environmental Information Exchange Network Grant Program and Related Assistance
Periodic:	One-Time	Start Date:	10/01/2	022	End Date:	9/30/2025
Type of Grant:	Competitive Funding	If Other, Explain:			nformation E Program and	xchange Related Assistance
Fed. % or \$ Cap:	100%	Source of Match:				
AFIS fund number	where the grant is main	tained:		EV20		Administrative costs
Is this American R	ecovery and Reinvestme	ent Act money (Stimul	us)?	No		are permitted to be paid using this
Is this from 2020 f	ederal stimulus funding?	?		No	1	federal money:
Description:	The National Environme foster better environmer		•	```	•	vernmental partnership to ed access to timely and

tter environmental management and decision-making through increased access to timely and high quality environmental information. The EN, launched in 2002, uses a standards-based approach to facilitate environmental data sharing among EPA, states, tribes and territories. This framework allows organizations to exchange and share data over the Internet regardless of the specific information technology used. Its goals include expanding access to environmental data, personalizing the access experience through customized portals and re-engineering and streamlining regulatory information collection and reporting processes to achieve burden reduction and cost avoidance. Phase 1 of EN implementation focused on transforming the regulatory reporting processes of eight national data flows, by moving them from out-of-date reporting methods to standardized electronic reporting approaches based on EN data standards and technology. Phase 2, which was initiated in 2013, focuses on providing the data management and technology approaches needed by EPA and its co-regulators to collaboratively modernize and improve the implementation of environmental programs. This includes creating and using shared services, data publishing and EPA outbound services to increase access to EPA data, innovative collection, monitoring and analytical methods, and electronic reporting to states by the regulated community. The Exchange Network Grant Program provides funding for projects that develop the Network and enable timely, on-demand access to environmental data through innovative technologies, improved support systems, and expanded collaboration using shared tools and services. There are three funding areas for the FY 2022 EPA Exchange Network Grant Program: Funding Area 1: Increased Data Access and Innovative Business Processes. The opportunities under this funding area are designed to help agencies adopt innovative business processes and modernize the critical data services that power their systems and workflows. Funding Area 2: Eliminate paper submittals and expand e-reporting. The opportunities under this funding area are designed by EPA National Program Offices to help their stakeholders submit and share programmatic data for fourteen EPA programs. Funding Area 3: Augment the Information Management Capacity of EN Partners. The opportunities under this funding area are designed to enable applicants to build the IT and data management capacity necessary to effectively manage their environmental programs and to identify the most valuable ways for their programs to participate in the EN.

Agency: E	EVA Department of	of Environmental Qua	lity		
Title:	Pollution Prevention (P	2) Grant Program Funded	d by the Bip	artisan Infrastruct	ture Law (BIL)
AFIS Grant No:	P2ARB1	CFDA:	66.708	Grantor:	Pollution Prevention Grants Program
Periodic:	One-Time	Start Date:	7/01/2022	2 End Date	e: 6/30/2023
Type of Grant:	Competitive Funding	If Other, Explain:		n Training for Aut	N GRANTS - Pollution omotive Maintenance and
Fed. % or \$ Cap:		Source of Match:			
AFIS fund number	r where the grant is mai	ntained:		EV2000	Administrative costs
Is this American F	Recovery and Reinvestm	ent Act money (Stimulu	ıs)?	No	are permitted to be paid using this
Is this from 2020 f	federal stimulus funding	?		No	federal money: X
Description:		was enacted under the Ponation, training and tools)			0 to: 1. Provide technical urce reduction/P2

e.g., information, training and tools) to businesses/facilities on source reduction/P2 techniques to help them adopt and implement source reduction/P2 approaches that may increase the development, adoption, and market penetration of sustainable manufacturing and processing practices and greener products. 2. Identify, develop, document, and share source reduction/P2 best management practices and innovations so the information generated may inform future technical assistance and encourage practices and innovations that may be replicated by others. The technical assistance provided must use P2/source reduction techniques to reduce and/or eliminate pollution from air, water and/or land prior to performing recycling, reuse, clean up or disposal activities. The P2 grant program funds may be awarded as grants and/or cooperative agreements. Infrastructure Investment and Job Act (IIJA) funds affords the P2 program the ability to further support P2 technical assistance to businesses. Under the FY 24-25 P2 grant program award cycle, the P2 Program is planning to release additional P2 grant funds, again under two separate grant announcements. EPA intends to introduce these programs to focus more intensively on advancing EJ priorities. One grant program will utilize Toxic Release Inventory (TRI) reporting and leverage other Agency reporting environmental data resources, as well as census block data, to identify businesses in (or proximal to) EJ communities and promote adoption of P2 practices in the sectors those facilities represent. The other grant program will utilize EPA's environmentally preferable purchasing tools to increase institutional and consumer access to safer and more sustainable products in EJ communities. These new grant programs will help support EJ and the federal government's Justice40 initiatives. Updated information on these programs will be shared on EPA's Grant Program for Pollution Prevention here for further details: https://www.epa.gov/p2/grantprograms-pollution-prevention.

Funding Priorities are: 1. Help businesses adopt P2 techniques into day-to-day operations to reduce or eliminate harmful pollutants from entering the air, water or land 2. Encourage education and/or training in P2/source reduction techniques. 3. Support P2 information sharing among states, state and federally-recognized tribal entities (e.g., state/tribal colleges/universities), federally-recognized tribes, local technical assistance programs, businesses, and industry. 4. During the FY22-23 grant competition cycle and the anticipated FY24-25 grant competition cycle, support environmental justice (EJ) and/or climate change work. To find out more on how EJ and climate change are defined by the P2 Program and how each can be utilized through P2 grant work, please see EPA's Grant Programs for P2 page here: https:// www.epa.gov/p2/grant-programs-pollution-prevention. Additional funding priorities may be found in the grant announcement specific to each P2 grant program announcement. Please see EPA's Grant Program for Pollution Prevention here for further details: https://www.epa.gov/p2/grant-programs-pollution-prevention.

Agency: E	EVA Department	of Environmental Qua	ality			
Title:	Nonpoint Source Impl	ementation Grants				
AFIS Grant No:	NPS001	CFDA:	66.460)	Grantor:	Nonpoint Source Implementation Grants
Periodic:	On-Going	Start Date:	10/01/2	2022	End Date	9/30/2027
Type of Grant:	Formula Funding	If Other, Explain:	Nonpo	int Sourc	e Implemen	tation Grant
Fed. % or \$ Cap:	60%	Source of Match:	WQAF	RF		
AFIS fund number	r where the grant is ma	intained:		EV20	000	Administrative costs
Is this American F	Recovery and Reinvest	ment Act money (Stimul	us)?	No		are permitted to be paid using this
Is this from 2020 f	ederal stimulus fundin	g?		No		federal money:
Description:	Virgin Islands (hereina	District of Columbia, Amer after referred to as States proved Section 319 nonp), and qua	alified Inc	lian Tribes a	nd intertribal consortia in
	recipient's nonpoint so	al Year 2022: EPA's fund burce management progra lans, focusing on watersh	am plan, j	particular	ly the develo	opment and implementa

recipient's nonpoint source management program plan, particularly the development and implementation of watershed-based plans, focusing on watersheds with water quality impairments caused by nonpoint sources, which result in improved water quality in impaired waters. These watershed plans are a mechanism to coordinate monitoring and planning on a watershed basis and will build a foundation for effective implementation actions using federal and other funding. Nonpoint source implementation projects include best management practice (BMP) installation for animal wastes, sediment, pesticide and fertilizer control, a variety of other structural and non-structural practices, watershed planning, monitoring, watershed coordinators, technology demonstration, and a variety of education/outreach programs, among others.

Agency: E	VA Department o	f Environmental Qu	ality		
Title:	Water Quality Managen	nent Planning BIL			
AFIS Grant No:	604B01	CFDA:	66.454	Grantor:	Water Quality Management Planning
Periodic:	One-Time	Start Date:	10/01/2022	End Date:	9/30/2024
Type of Grant:	Formula Funding	If Other, Explain:	Water Quality	Management P	Planning
Fed. % or \$ Cap:	100%	Source of Match:			
AFIS fund number	where the grant is main	tained:	EV20		Administrative costs
Is this American Recovery and Reinvestment Act money (Stimul			lus)? No	р	re permitted to be aid using this
Is this from 2020 f	ederal stimulus funding	?	No	fe	ederal money:
Description:	To assist States (includ Planning Organizations management (WQM) pl	(RPCPOs), and Intersta			
	point and non-point sou of the passage of the In known as the Bipartisar substantially between fi states' planning efforts the Infrastructure Invest Plan, EPA has developed	ne Clean Water Act. Gra rce water pollution and frastructure Investment n Infrastructure Law (BIL scal years 2022 - 2026. over the five years. Con ment and Jobs Act (No ed new interim impleme is establish funding prio	ant funds are used to develop water and Jobs Act of 2 _), states Section The IIJA will infus sistent with Exect vember 15, 2021) intation guidelines rities that promote	d to determine quality manage 2021 (IIJA, Pub 604(b) allotmer se approximate utive Order 140 and the EPA F for the award the integration	the nature and extent of ement plans. As the result lic Law 117-58), also nts will increase ely \$127,000,000 into 052, Implementation of FY22 – 26 EPA Strategic and administration of 604 n of climate, equity, and

Agency:	EVA	Department of	Environmental Qua	lity				
Title:	Wate	r Quality Managem	ent Planning BIL					
AFIS Grant No:	604B	B1	CFDA:	66.454		Grantor:	Water Quality Management Planning	
Periodic:	One-	Time	Start Date:	10/01/2	022	End Date	9/30/2024	
Type of Grant:	Form	ula Funding	If Other, Explain:		l - 604(b) g SFY22		er Quality Management	
Fed. % or \$ Cap:	100%)	Source of Match:					
AFIS fund numbe	er where	the grant is main	tained:		EV200		Administrative costs	
Is this American	Recover	y and Reinvestme	ent Act money (Stimulu	us)?	No	paid doing the		
Is this from 2020	federal s	•		No		federal money:	X	
Description:	Plann		ng territories and the Dis (RPCPOs), and Intersta anning.					
	know subst states the In Plan, (b) fu	n as the Bipartisan antially between fis s' planning efforts o firastructure Investi EPA has develope nds. The guideline conmental justice co	ment and Jobs Act (Nov ed new interim implemer), states S The IIJA v sistent with rember 15 ntation gui ities that p	Section 6 vill infuse h Execut , 2021) a delines f promote	04(b) allotm approxima ive Order 14 and the EPA for the awar the integrati	nents will increase ately \$127,000,000 into 4052, Implementation of A FY22 – 26 EPA Strate d and administration of 6 ion of climate, equity, an	gic 604
Title:	Arizo	na Orphaned Well	site Plugging, Remediat	ion, and F	Restorati	on		
AFIS Grant No:	OGA	S01	CFDA:	15.018		Grantor:	Energy Communit Revitalization Program (ECRP)	У
Periodic:	One-	Time	Start Date:	10/01/2	022	End Date	12/31/2025	
Type of Grant:	Comp	petitive Funding	If Other, Explain:		Orphanestoration		e Plugging, Remediation	,
Fed. % or \$ Cap:	100%)	Source of Match:					
AFIS fund numbe	er where	the grant is main	tained:		EV200	00	Administrative costs	
Is this American	Recover	y and Reinvestme	ent Act money (Stimulu	us)?	No		are permitted to be paid using this	Y
Is this from 2020	federal s	stimulus funding?	•		No		federal money:	X
Description:			astructure Investment ar s wells on State, private					

	EVA Department of	of Environmental Qua	ality		
Title:	State Response Grant	- BIL			
AFIS Grant No:	SRG0B1	CFDA:	66.817	Grantor:	State and Tribal Response Program Grants
Periodic:	One-Time	Start Date:	10/01/2022	End Date:	9/30/2023
Type of Grant:	Formula Funding	If Other, Explain:	State Respo	onse Program - BIL	-
Fed. % or \$ Cap:	100%	Source of Match:			
AFIS fund numbe	r where the grant is mai	ntained:	E١		dministrative costs
Is this American F	Recovery and Reinvestm	nent Act money (Stimul	us)? No	o pa	e permitted to be iid using this
Is this from 2020	federal stimulus funding]?	No	fe	deral money:
	addressed in the next y that will help establish CERCLA Section 128(or enhance the state or 1 a) grant program provide	mited number o Fribal Nation's r	of brownfield site a response program	assessments or cleanups
	Section 128(a)(1)(B)(II development activities and to enable states ar including activities rela of the four elements wi enhance the four elem be prejudiced in fundin enhancing the four elem program or the cleanup activities at eligible bro to capitalize brownfield will allocate up to \$1.5 communities, Indian tri	Indian tribes, rural comm I)(iv). In FY 2023, fundin to establish or enhance to and Tribes to comply with ted to institutional contro- ill not be prejudiced in fur ents. States with Volunta and distributions if their wor ments.) (2) Funding for p p capacity of a state or Tri- boxnfields sites. (4) Fundir ds cleanup RLFs. In addit M of CERCLA 104(k) fur ibes, rural areas, or disact The maximum amount p	unities, and dis g will be prioriti the four element the public reco ls. (States and nding distribution ry Cleanup Pro- rk plan does not rogram develop ribal response p g for environm ion, pursuant to nding for techni lvantaged area	advantaged areas ized as follows: (1 nts of a state or Tri rd requirement in tribes that have es ons if their work pla ogram Memorandu ot include tasks rel pment activities to program. (3) Fund iental insurance m o Section 128(a)(1 ical assistance gra s to carry out activities	r training and research s as defined in CERCLA) Funding for program (bal response program Section 128(b)(1)(C), stablished one or more an includes activities that um of Agreement will not ated to establishing or enhance the response ing for site-specific echanisms. (5) Funding)(B)(ii)(III), the program nts to small <i>i</i> ties described in
Title:	Section 128(a)(1)(B)(II development activities and to enable states ar including activities rela of the four elements wi enhance the four elem be prejudiced in fundin enhancing the four elem program or the cleanup activities at eligible bro to capitalize brownfield will allocate up to \$1.5 communities, Indian tri	I)(iv). In FY 2023, fundin to establish or enhance to and Tribes to comply with ted to institutional contro- ill not be prejudiced in fur ents. States with Volunta and distributions if their wor ments.) (2) Funding for p p capacity of a state or Tr ownfields sites. (4) Fundir ds cleanup RLFs. In addit M of CERCLA 104(k) fur ibes, rural areas, or disact The maximum amount p	unities, and dis g will be prioriti the four element the public reco ls. (States and nding distribution ry Cleanup Pro- rk plan does not rogram develop ribal response p g for environm ion, pursuant to nding for techni lvantaged area	advantaged areas ized as follows: (1 nts of a state or Tri rd requirement in tribes that have es ons if their work pla ogram Memorandu ot include tasks rel pment activities to program. (3) Fund iental insurance m o Section 128(a)(1 ical assistance gra s to carry out activities	r training and research s as defined in CERCLA) Funding for program (bal response program Section 128(b)(1)(C), stablished one or more an includes activities that um of Agreement will not ated to establishing or enhance the response ing for site-specific echanisms. (5) Funding)(B)(ii)(III), the program nts to small <i>i</i> ties described in

Periodic: Type of Grant: Fed. % or \$ Cap:	On-Going Competitive Funding	Start Date: If Other, Explain: Source of Match:	4/01/2023 PM2.5 Monito	End Date: ring Network	the Clean Air Act 3/31/2024	
AFIS Grant No:	PM2501	CFDA:	66.034	Grantor:	Surveys, Studies, Research, Investigations, Demonstrations, and Special Purpose Activities Relating to the Clean Air Act	

Agency:	EVA	Department of Environmental Quality			
AFIS fund num	ber where	the grant is maintained:	EV2000	Administrative costs	
Is this American Recovery and Reinvestment Act money (Stimulus)?			No	are permitted to be paid using this	v
Is this from 2020 federal stimulus funding?			No	federal money:	X

Description: Funding Priorities - Fiscal Year 2022: (1) Global Green Freight Supply Chain Demonstration program provides technical support, management and oversight in implementing outreach, analysis and capacity building for international green freight programs. The goal is to aid nations seeking to develop sustainable freight transport and increase efficiencies to reduce greenhouse gases and black carbon. (2) The NATTS program will continue to operate and maintain the national air toxics trends stations. The program also includes four supplemental program components: guality assurance, methods and instrumentation, sample and equipment shipping and handling, and data analyses using all available ambient air quality data for toxics with special emphasis on observations from the NATTS and community-scale monitoring programs. A community-scale ambient air toxics competition was conducted in FY2020 with award dates that were completed in FY2021. (3) The Climate Change Division supports the Atmospheric Protection Program by developing and delivering data, analysis, and technical information to industries, states, communities and tribes to identify technologies and strategies to meet Clean Air Act obligations and other statutory requirements. This includes a range of activities such as managing the annual data reporting, verification and publication of greenhouse gas (GHG) data and compiling the "Inventory of U.S. Greenhouse Gas Emissions and Sinks;" implementing partnership programs targeting non-CO2 GHGs; developing analysis and support related to GHG emissions, technologies, economics, science, and policy across key sectors; applying the latest GHG emissions impacts and science information in policy contexts; conducting comprehensive economic analysis of GHG and energy policies; advancing understanding of the key mitigation technologies; general policy and analysis; and coordinating communication. (4) The Climate Protection Partnerships Division supports the Atmospheric Protection Program by developing and implementing partnership programs which are designed to capitalize on the cost-effective opportunities consumers, businesses, state and local governments have to invest in technologies, policies, and practices that reduce emissions of greenhouse gases and other air pollutants. CPPD programs work by overcoming widely-acknowledged market barriers, providing objective and rigorous information, tools, and resources, and motivating and recognizing leading action. These programs include ENERGY STAR - the government-backed symbol for energy efficiency - which provides simple, credible, and unbiased information that consumers and businesses rely on to make well-informed decisions that help them reduce energy use and save money while protecting the environment. (5) Fine Particle (PM2.5) Monitoring. The PM2.5 monitoring network includes three well-established components: the network of filter-based monitors used for comparison to the National Ambient Air Quality Standards (NAAQS); continuous mass monitors used primarily for public reporting of the Air Quality Index, but also for comparison to the NAAQS when continuous FEM monitors are employed; and speciation samplers operated as part of the Chemical Speciation Network (CSN) program that are used to characterize the chemical composition that makes up fine particulate matter. The CSN includes the Speciation Trends Network and supplemental speciation sites. (6) National Internet-based On-Board Diagnostics (OBD) Information Exchange-National OBD Clearinghouse. The Transportation and Climate Division (TCD) supports an information clearinghouse which provides state vehicle emission inspection and maintenance (I/M) programs with technical information needed to successfully implement onboard diagnostic (OBD) testing. (7) Indoor Environments: state and local asthma program capacity building to secure sustainable financing for home-based environmental interventions for low income and minority communities; education and outreach to the public, and technical assistance to states and tribes, to foster radon testing and mitigation in homes and schools; technical support to state IAQ programs, and communities, to foster adoption and spread of IAQ risk reduction policies and programs for residential and commercial (schools) buildings, with a focus on low income communities; support to the household energy sector to promote the adoption of clean cooking and heating technologies and implementation of cookstove design and performance standards. (8)Student Program for Research In Transportation and the Environment (SPRITE) Grant provides opportunities for senior-level undergraduate students to engage in transportation, greenhouse gas emissions, and environmental policy research, MIDAS will develop and administer a comprehensive educational program during the 2020-2021 academic year at the University of Michigan, Ann Arbor that will satisfy all three requested components as requested by the EPA.

	VA Department of	f Environmental Qua	ality			
Title:	State Programs for Con	trol of Coal Combustion	Residuals			
AFIS Grant No:	CCRP01	CFDA:	66.820	Grantor:	STATE PROGRAMS FOR CONTROL OF COAL COMBUSTION RESIDUALS	
Periodic:	One-Time	Start Date:	7/01/2023	End Date:	6/30/2024	
Type of Grant:	Competitive Funding	If Other, Explain:			the state of Arizona No assistance agreement.	
Fed. % or \$ Cap:	100%	Source of Match:				
AFIS fund number	E		dministrative costs			
Is this American R	ent Act money (Stimul	us)? N	lo p a	are permitted to be paid using this		
Is this from 2020 federal stimulus funding?			N	lo fe	federal money:	
Description:	The overall goal of the C implementation of state section 4005 (d) of the S Consistent with Congres 3011 of the Solid Waste	programs for the contro Solid Waste Disposal Ac ssional direction, funding	l of Coal Com at (42 U.S.C. 6 g for the CCR	bustion Residuals 945 (d)) and assoc	(CCR) established under ciated state regulations.	
Title:	Clean Air Act (CAA) IRA	A				
Title: AFIS Grant No:	Clean Air Act (CAA) IRA CAA0R1	CFDA:	66.034	Grantor:	Surveys, Studies, Research, Investigations, Demonstrations, and Special Purpose Activities Relating to the Clean Air Act	
			66.034 7/01/2023	Grantor: End Date:	Research, Investigations, Demonstrations, and Special Purpose Activities Relating to	
AFIS Grant No:	CAA0R1	CFDA:	7/01/2023 Surveys - S	End Date: Studies - Investigati	Research, Investigations, Demonstrations, and Special Purpose Activities Relating to the Clean Air Act	
AFIS Grant No: Periodic:	CAA0R1 One-Time	CFDA: Start Date:	7/01/2023 Surveys - S and Specia	End Date: Studies - Investigati	Research, Investigations, Demonstrations, and Special Purpose Activities Relating to the Clean Air Act 6/30/2026 ons - Demonstrations	
AFIS Grant No: Periodic: Type of Grant: Fed. % or \$ Cap:	CAA0R1 One-Time Competitive Funding	CFDA: Start Date: If Other, Explain: Source of Match:	7/01/2023 Surveys - S and Specia Air Act	End Date: Studies - Investigati I Purpose Activities	Research, Investigations, Demonstrations, and Special Purpose Activities Relating to the Clean Air Act 6/30/2026 ons - Demonstrations Relating to the Clean	
AFIS Grant No: Periodic: Type of Grant: Fed. % or \$ Cap: AFIS fund number	CAA0R1 One-Time Competitive Funding 100%	CFDA: Start Date: If Other, Explain: Source of Match: tained:	7/01/2023 Surveys - S and Specia Air Act E	End Date: Studies - Investigati I Purpose Activities	Research, Investigations, Demonstrations, and Special Purpose Activities Relating to the Clean Air Act 6/30/2026 ons - Demonstrations Relating to the Clean	x

Agency: EVA Department of Environmental Quality

Description:

Funding Priorities - Fiscal Year 2022: (1) Global Green Freight Supply Chain Demonstration program provides technical support, management and oversight in implementing outreach, analysis and capacity building for international green freight programs. The goal is to aid nations seeking to develop sustainable freight transport and increase efficiencies to reduce greenhouse gases and black carbon. (2) The NATTS program will continue to operate and maintain the national air toxics trends stations. The program also includes four supplemental program components: quality assurance, methods and instrumentation, sample and equipment shipping and handling, and data analyses using all available ambient air quality data for toxics with special emphasis on observations from the NATTS and community-scale monitoring programs. A community-scale ambient air toxics competition was conducted in FY2020 with award dates that were completed in FY2021. (3) The Climate Change Division supports the Atmospheric Protection Program by developing and delivering data, analysis, and technical information to industries, states, communities and tribes to identify technologies and strategies to meet Clean Air Act obligations and other statutory requirements. This includes a range of activities such as managing the annual data reporting, verification and publication of greenhouse gas (GHG) data and compiling the "Inventory of U.S. Greenhouse Gas Emissions and Sinks;" implementing partnership programs targeting non-CO2 GHGs; developing analysis and support related to GHG emissions, technologies, economics, science, and policy across key sectors; applying the latest GHG emissions impacts and science information in policy contexts; conducting comprehensive economic analysis of GHG and energy policies; advancing understanding of the key mitigation technologies; general policy and analysis; and coordinating communication. (4) The Climate Protection Partnerships Division supports the Atmospheric Protection Program by developing and implementing partnership programs which are designed to capitalize on the cost-effective opportunities consumers, businesses, state and local governments have to invest in technologies, policies, and practices that reduce emissions of greenhouse gases and other air pollutants. CPPD programs work by overcoming widely-acknowledged market barriers, providing objective and rigorous information, tools, and resources, and motivating and recognizing leading action. These programs include ENERGY STAR - the government-backed symbol for energy efficiency - which provides simple, credible, and unbiased information that consumers and businesses rely on to make well-informed decisions that help them reduce energy use and save money while protecting the environment. (5) Fine Particle (PM2.5) Monitoring. The PM2.5 monitoring network includes three well-established components: the network of filter-based monitors used for comparison to the National Ambient Air Quality Standards (NAAQS); continuous mass monitors used primarily for public reporting of the Air Quality Index, but also for comparison to the NAAQS when continuous FEM monitors are employed; and speciation samplers operated as part of the Chemical Speciation Network (CSN) program that are used to characterize the chemical composition that makes up fine particulate matter. The CSN includes the Speciation Trends Network and supplemental speciation sites. (6) National Internet-based On-Board Diagnostics (OBD) Information Exchange-National OBD Clearinghouse. The Transportation and Climate Division (TCD) supports an information clearinghouse which provides state vehicle emission inspection and maintenance (I/M) programs with technical information needed to successfully implement onboard diagnostic (OBD) testing. (7) Indoor Environments: state and local asthma program capacity building to secure sustainable financing for home-based environmental interventions for low income and minority communities; education and outreach to the public, and technical assistance to states and tribes, to foster radon testing and mitigation in homes and schools; technical support to state IAQ programs, and communities, to foster adoption and spread of IAQ risk reduction policies and programs for residential and commercial (schools) buildings, with a focus on low income communities; support to the household energy sector to promote the adoption of clean cooking and heating technologies and implementation of cookstove design and performance standards. (8)Student Program for Research In Transportation and the Environment (SPRITE) Grant provides opportunities for senior-level undergraduate students to engage in transportation, greenhouse gas emissions, and environmental policy research, MIDAS will develop and administer a comprehensive educational program during the 2020-2021 academic year at the University of Michigan, Ann Arbor that will satisfy all three requested components as requested by the EPA.

					···· ,			
Agency:	EVA	Department of	of Environmental Qua	ality				
Title: Water Pollution Control State, Interstate, and Tribal Program Support - FFY 2022								
AFIS Grant No:	106M	102	CFDA:	66.419		Grantor:		Water Pollution Control State, Interstate, and Tribal Program Support
Periodic:	On-G	oing	Start Date:	7/01/202	23	End Date):	6/30/2024
Type of Grant:	Form	ula Funding	If Other, Explain:		Pollution Control State, Interstate, and Tribal am Support			
Fed. % or \$ Cap:	100%)	Source of Match:					
AFIS fund numbe	er where	the grant is mai	ntained:		EV200	0		inistrative costs
Is this American	Recover	y and Reinvestm	nent Act money (Stimul	us)?	No		paid	permitted to be using this
Is this from 2020	federal s	stimulus funding	?		No		fede	ral money:
Description:	•							

Funding Priority - Fiscal year 2022:

States and Tribes will continue to focus on fulfilling their basic responsibilities under the CWA Section 106 funded programs. State priority efforts will include: (1) implementing monitoring strategies and the statistically-valid surveys to determine water quality status and trends; (2) fostering a watershed approach, including total maximum daily loads (TMDLs) and watershed plans designed to meet water quality standards; (3) implementing National Pollutant Discharge Elimination System (NPDES) permitting programs; and 4) States and Tribes will continue adopting updated water quality standards that support designated uses and completing triennial reviews on time. States NPDES Programs will continue to: (1) ensure the integrity of the program; (2) achieve and measure environmental results; and (3) incorporate efficiencies in permitting program operations. States will also conduct source water protection actions to protect both ground water and surface waters used for drinking water. Tribes will continue to conduct watershed assessments and will maintain and improve their capacity to implement water quality programs through monitoring, assessments, planning, data management and standards development.

Х

Agency: E	VA Department o	f Environmental Qu	ality				
Title:	128a State Response (Pront					
AFIS Grant No:	SRG001	CFDA:	66.817	Grantor:	State and Tribal Response Program Grants		
Periodic:	On-Going	Start Date:	7/01/2023	End Date:	6/30/2024		
Type of Grant:	Formula Funding	If Other, Explain:					
Fed. % or \$ Cap:	100%	Source of Match:					
AFIS fund number	where the grant is mair	ntained:	E		Administrative costs are permitted to be		
Is this American Re	ecovery and Reinvestm	ent Act money (Stimu	lus)? N	lo	paid using this	X	
Is this from 2020 fe	deral stimulus funding	?	Ν	lo	ederal money:	~	
Description:	om 2020 federal stimulus funding? No						
Title:	Surveys, Studies, Rese the Clean Air Act	earch, Investigations, De	emonstrations,	and Special Purp	ose Activities Relating to		
AFIS Grant No:	NATTS	CFDA:	66.034	Grantor:	Surveys, Studies, Research, Investigations, Demonstrations, and		

Agency:	EVA Department	of Environmental Qua	lity			
						Special Purpose Activities Relating to the Clean Air Act
Periodic:	On-Going	Start Date:	7/01/201	7 End D	ate:	6/30/2022
Type of Grant:	Competitive Funding	If Other, Explain:				
Fed. % or \$ Cap	: 100%	Source of Match:				
AFIS fund numb	er where the grant is ma	intained:		EV2000		ministrative costs
Is this American	us)?	No	pai	e permitted to be id using this		
Is this from 2020) federal stimulus fundir	ıg?		No	fed	leral money: X

Agency: EVA Department of Environmental Quality

Description:

Funding Priorities - Fiscal Year 2022: (1) Global Green Freight Supply Chain Demonstration program provides technical support, management and oversight in implementing outreach, analysis and capacity building for international green freight programs. The goal is to aid nations seeking to develop sustainable freight transport and increase efficiencies to reduce greenhouse gases and black carbon. (2) The NATTS program will continue to operate and maintain the national air toxics trends stations. The program also includes four supplemental program components: quality assurance, methods and instrumentation, sample and equipment shipping and handling, and data analyses using all available ambient air quality data for toxics with special emphasis on observations from the NATTS and community-scale monitoring programs. A community-scale ambient air toxics competition was conducted in FY2020 with award dates that were completed in FY2021. (3) The Climate Change Division supports the Atmospheric Protection Program by developing and delivering data, analysis, and technical information to industries, states, communities and tribes to identify technologies and strategies to meet Clean Air Act obligations and other statutory requirements. This includes a range of activities such as managing the annual data reporting, verification and publication of greenhouse gas (GHG) data and compiling the "Inventory of U.S. Greenhouse Gas Emissions and Sinks;" implementing partnership programs targeting non-CO2 GHGs; developing analysis and support related to GHG emissions, technologies, economics, science, and policy across key sectors; applying the latest GHG emissions impacts and science information in policy contexts; conducting comprehensive economic analysis of GHG and energy policies; advancing understanding of the key mitigation technologies; general policy and analysis; and coordinating communication. (4) The Climate Protection Partnerships Division supports the Atmospheric Protection Program by developing and implementing partnership programs which are designed to capitalize on the cost-effective opportunities consumers, businesses, state and local governments have to invest in technologies, policies, and practices that reduce emissions of greenhouse gases and other air pollutants. CPPD programs work by overcoming widely-acknowledged market barriers, providing objective and rigorous information, tools, and resources, and motivating and recognizing leading action. These programs include ENERGY STAR - the government-backed symbol for energy efficiency - which provides simple, credible, and unbiased information that consumers and businesses rely on to make well-informed decisions that help them reduce energy use and save money while protecting the environment. (5) Fine Particle (PM2.5) Monitoring. The PM2.5 monitoring network includes three well-established components: the network of filter-based monitors used for comparison to the National Ambient Air Quality Standards (NAAQS); continuous mass monitors used primarily for public reporting of the Air Quality Index, but also for comparison to the NAAQS when continuous FEM monitors are employed; and speciation samplers operated as part of the Chemical Speciation Network (CSN) program that are used to characterize the chemical composition that makes up fine particulate matter. The CSN includes the Speciation Trends Network and supplemental speciation sites. (6) National Internet-based On-Board Diagnostics (OBD) Information Exchange-National OBD Clearinghouse. The Transportation and Climate Division (TCD) supports an information clearinghouse which provides state vehicle emission inspection and maintenance (I/M) programs with technical information needed to successfully implement onboard diagnostic (OBD) testing. (7) Indoor Environments: state and local asthma program capacity building to secure sustainable financing for home-based environmental interventions for low income and minority communities; education and outreach to the public, and technical assistance to states and tribes, to foster radon testing and mitigation in homes and schools; technical support to state IAQ programs, and communities, to foster adoption and spread of IAQ risk reduction policies and programs for residential and commercial (schools) buildings, with a focus on low income communities; support to the household energy sector to promote the adoption of clean cooking and heating technologies and implementation of cookstove design and performance standards. (8)Student Program for Research In Transportation and the Environment (SPRITE) Grant provides opportunities for senior-level undergraduate students to engage in transportation, greenhouse gas emissions, and environmental policy research, MIDAS will develop and administer a comprehensive educational program during the 2020-2021 academic year at the University of Michigan, Ann Arbor that will satisfy all three requested components as requested by the EPA.

Agency:	EVA Department of	Environmental Q	uality			
Title:	Environmental Information	on Exchange Network	k Grant Prog	ram and Re	elated Assi	istance
AFIS Grant No:	NIEN-21	CFDA:	66.608	C	Grantor:	Environmental Information Exchange Network Grant Program and Related Assistance
Periodic:	One-Time	Start Date:	10/01/20	021	End Date:	9/30/2024
Type of Grant:	Competitive Funding	If Other, Explain:				
Fed. % or \$ Cap:	100%	Source of Match:	1			
AFIS fund numbe	r where the grant is maint	ained:		EV2000		dministrative costs
Is this American Recovery and Reinvestment Act money (Stimulus)?				No	р	re permitted to be aid using this
Is this from 2020	federal stimulus funding?			No	fe	ederal money:

Description:

The National Environmental Information Exchange Network (EN) is an inter-governmental partnership to foster better environmental management and decision-making through increased access to timely and high quality environmental information. The EN, launched in 2002, uses a standards-based approach to facilitate environmental data sharing among EPA, states, tribes and territories. This framework allows organizations to exchange and share data over the Internet regardless of the specific information technology used. Its goals include expanding access to environmental data, personalizing the access experience through customized portals and re-engineering and streamlining regulatory information collection and reporting processes to achieve burden reduction and cost avoidance. Phase 1 of EN implementation focused on transforming the regulatory reporting processes of eight national data flows, by moving them from out-of-date reporting methods to standardized electronic reporting approaches based on EN data standards and technology. Phase 2, which was initiated in 2013, focuses on providing the data management and technology approaches needed by EPA and its co-regulators to collaboratively modernize and improve the implementation of environmental programs. This includes creating and using shared services, data publishing and EPA outbound services to increase access to EPA data, innovative collection, monitoring and analytical methods, and electronic reporting to states by the regulated community. The Exchange Network Grant Program provides funding for projects that develop the Network and enable timely, on-demand access to environmental data through innovative technologies, improved support systems, and expanded collaboration using shared tools and services. There are three funding areas for the FY 2022 EPA Exchange Network Grant Program: Funding Area 1: Increased Data Access and Innovative Business Processes. The opportunities under this funding area are designed to help agencies adopt innovative business processes and modernize the critical data services that power their systems and workflows. Funding Area 2: Eliminate paper submittals and expand e-reporting. The opportunities under this funding area are designed by EPA National Program Offices to help their stakeholders submit and share programmatic data for fourteen EPA programs. Funding Area 3: Augment the Information Management Capacity of EN Partners. The opportunities under this funding area are designed to enable applicants to build the IT and data management capacity necessary to effectively manage their environmental programs and to identify the most valuable ways for their programs to participate in the EN.

Agency: E	VA Department of	Environmental Qua	lity			
Title:	State Memorandum of A	greement Program for t	the Reimb	ursemen	t of Techni	cal Services
AFIS Grant No:	DOD	CFDA:	12.113		Grantor:	State Memorandum of Agreement Program for the Reimbursement of Technical Services
Periodic:	On-Going	Start Date:	7/01/20	20	End Date	e: 6/30/2022
Type of Grant:	Continuation Funding	If Other, Explain:				
Fed. % or \$ Cap:	100%	Source of Match:				
AFIS fund number	where the grant is maint	0	Administrative costs			
ls this American R					are permitted to be paid using this	
s this from 2020 f	ederal stimulus funding?			No		federal money: X
Description:	To reimburse each State of Department of Defens facilitate State and territo foster relations between	e Environmental Resto bry participation in expe	ration Pro diting clea	gram acti anup at D	ivities. Thi oD hazard	ous waste sites, and to
Title:	Nonpoint Source Implem	nentation Grants				
AFIS Grant No:	NPS28	CFDA:	66.460		Grantor:	Nonpoint Source Implementation Grants
Periodic:	On-Going	Start Date:	10/01/2	017	End Date	e: 9/30/2022
Type of Grant:	Formula Funding	If Other, Explain:				
Fed. % or \$ Cap:	60%	Source of Match:	WQARI	=		
AFIS fund number	where the grant is maint	ained:		EV200	0	Administrative costs
s this American R	Recovery and Reinvestme	ent Act money (Stimulu	us)?	No		are permitted to be paid using this
Is this from 2020 f	ederal stimulus funding?			No		federal money: X
Description:	implementing EPA-appro Funding Priority - Fiscal recipient's nonpoint sour of watershed-based plar sources, which result in mechanism to coordinate effective implementation	er referred to as States) oved Section 319 nonpo- Year 2022: EPA's fundi ace management progra is, focusing on watershe improved water quality is e monitoring and planni actions using federal a nagement practice (BM y of other structural and pordinators, technology	, and qua pint source ng priority m plan, p eds with w in impaire ng on a w nd other f P) installa	lified India e manage r is to awa articularly vater qual d waters. atershed unding. N ttion for a ctural prace	an Tribes a ement prog ard grants / the devel lity impairn These wa basis and lonpoint so nimal was ctices, wat	and intertribal consortia in rrams. that implement a grant opment and implementation nents caused by nonpoint tershed plans are a will build a foundation for burce implementation tes, sediment, pesticide and ershed planning,

Agency:	EVA Department	of Environmental Qu	ality			
Title:	State and Tribal Resp	onse Program Grants				
AFIS Grant No:	SRG	CFDA:	66.817		Grantor:	State and Tribal Response Program Grants
Periodic:	On-Going	Start Date:	7/01/20)18	End Date:	6/30/2023
Type of Grant:	Formula Funding	If Other, Explain:				
Fed. % or \$ Cap:	100%	Source of Match:				
AFIS fund numbe	r where the grant is ma	intained:		EV200		
Is this American	Recovery and Reinvestr	ment Act money (Stimu	us)?	No		re permitted to be aid using this
Is this from 2020	federal stimulus fundin	g?		No	fe	ederal money:
Description:	1 3 3	s of EPA's CERCLA Sect	· · ·			oonse Program grants are stablish or enhance the

to provide financial support to States, US Territories, and Tribal Nations to (1) establish or enhance the four statutory elements of an effective state or Tribal response program, as specified in CERCLA Section 128(a)(2), (2) maintain and update, at least annually, a public record of sites, pursuant to CERCLA § 128 (b), that includes the name and location of sites at which response actions have been completed during the previous year and the name and location of sites at which response actions are planned to be addressed in the next year, and (3) conduct a limited number of brownfield site assessments or cleanups that will help establish or enhance the state or Tribal Nation's response program. In addition, the CERCLA Section 128(a) grant program provides technical assistance funding for training and research to small communities, Indian tribes, rural communities, and disadvantaged areas as defined in CERCLA Section 128(a)(1)(B)(III)(iv). In FY 2023, funding will be prioritized as follows: (1) Funding for program development activities to establish or enhance the four elements of a state or Tribal response program and to enable states and Tribes to comply with the public record requirement in Section 128(b)(1)(C), including activities related to institutional controls. (States and tribes that have established one or more of the four elements will not be prejudiced in funding distributions if their work plan includes activities that enhance the four elements. States with Voluntary Cleanup Program Memorandum of Agreement will not be prejudiced in funding distributions if their work plan does not include tasks related to establishing or enhancing the four elements.) (2) Funding for program development activities to enhance the response program or the cleanup capacity of a state or Tribal response program. (3) Funding for site-specific activities at eligible brownfields sites. (4) Funding for environmental insurance mechanisms. (5) Funding to capitalize brownfields cleanup RLFs. In addition, pursuant to Section 128(a)(1)(B)(ii)(III), the program will allocate up to \$1.5 M of CERCLA 104(k) funding for technical assistance grants to small communities, Indian tribes, rural areas, or disadvantaged areas to carry out activities described in Section 9604(k)(7)(A). The maximum amount per technical assistance grant is \$20,000.

Agency: E	VA Department of	Environmental (Quality					
Title:	Superfund State, Political Subdivision, and Indian Tribe Site-Specific Cooperative Agreements							
AFIS Grant No:	MSCA	CFDA:	66.802	Grantor:	Superfund State, Political Subdivision, and Indian Tribe Site Specific Cooperative Agreements			
Periodic:	On-Going	Start Date:	7/01/2020	End Date:	6/30/2024			
Type of Grant:	Continuation Funding	lf Other, Explair	1:					
Fed. % or \$ Cap:	100%	Source of Match	n:					
AFIS fund number	where the grant is main	tained:	E		dministrative costs			
Is this American R	ecovery and Reinvestme	ent Act money (Stir	nulus)? No		re permitted to be aid using this			
Is this from 2020 fe	ederal stimulus funding?	,	N) fe	ederal money:			
Description:		aste sites; (2) undert s List (NPL) to clean n; and (3) effectively ntial and meaningful al Year 2022: Fundi l removal actions; (2 ctions, remedial inve l hazardous waste s	ake response plar up the hazardous implement the sta State involvemen ing must be used perform site cha estigations, feasibi ites; (3) conduct re	ning and impleme waste sites that a tutory requirement. at specific hazardo racterization activiti ty studies, and re- medial actions (i.	entation actions at sites are found to pose nts of CERCLA 121(f) ous waste sites to: (1) ities such as preliminary emedial design activities .e., cleanup) at			

negotiations; (7) take enforcement actions against PRPs; and (8) oversee PRP cleanups.

Agency:	EVA Department	of Environmental Qua	ality			
Title:	Nonpoint Source Impl	ementation Grants				
AFIS Grant No:	NPS29	CFDA:	66.460	Grantor:	Nonpoint Source Implementation Grants	
Periodic:	On-Going	Start Date:	10/01/2018	End Date:	9/30/2023	
Type of Grant:	Formula Funding	If Other, Explain:				
Fed. % or \$ Cap:	60%	Source of Match:	Local/State Ma	tch (WQARF)		
AFIS fund numbe	AFIS fund number where the grant is maintained:				dministrative costs	
Is this American F	Recovery and Reinvest	ment Act money (Stimul	us)? No		are permitted to be paid using this	
Is this from 2020	ederal stimulus fundin	g?	No	fe	federal money:	
Description:	Virgin Islands (hereina implementing EPA-ap Funding Priority - Fisc recipient's nonpoint so of watershed-based p sources, which result	District of Columbia, Amer after referred to as States proved Section 319 nonp al Year 2022: EPA's fund purce management progra lans, focusing on watersh in improved water quality ate monitoring and plann), and qualified Ind pint source manage ing priority is to ave am plan, particular eds with water qu in impaired water	dian Tribes and gement prograr ward grants tha rly the developr ality impairmen s. These waters	intertribal consortia in ms. t implement a grant ment and implementation its caused by nonpoint shed plans are a	

effective implementation actions using federal and other funding. Nonpoint source implementation projects include best management practice (BMP) installation for animal wastes, sediment, pesticide and fertilizer control, a variety of other structural and non-structural practices, watershed planning, monitoring, watershed coordinators, technology demonstration, and a variety of education/outreach programs, among others.

Agency:	EVA Department o	f Environmental Q	uality			
Title:	Environmental Informat	ion Exchange Networ	k Grant Prog	ram and Re	elated Assi	stance
AFIS Grant No:	NIEN-19	CFDA:	66.608	C	Grantor:	Environmental Information Exchange Network Grant Program and Related Assistance
Periodic:	One-Time	Start Date:	10/01/2	019 E	End Date:	9/30/2022
Type of Grant:	Competitive Funding	If Other, Explain	:			
Fed. % or \$ Cap	1	Source of Match	:			
AFIS fund numb	er where the grant is mair	ntained:		EV2000		dministrative costs
Is this American Recovery and Reinvestment Act money (Stimulus)?				No	ра	re permitted to be aid using this
Is this from 2020	federal stimulus funding	?		No	fe	deral money:

Description:

The National Environmental Information Exchange Network (EN) is an inter-governmental partnership to foster better environmental management and decision-making through increased access to timely and high quality environmental information. The EN, launched in 2002, uses a standards-based approach to facilitate environmental data sharing among EPA, states, tribes and territories. This framework allows organizations to exchange and share data over the Internet regardless of the specific information technology used. Its goals include expanding access to environmental data, personalizing the access experience through customized portals and re-engineering and streamlining regulatory information collection and reporting processes to achieve burden reduction and cost avoidance. Phase 1 of EN implementation focused on transforming the regulatory reporting processes of eight national data flows, by moving them from out-of-date reporting methods to standardized electronic reporting approaches based on EN data standards and technology. Phase 2, which was initiated in 2013, focuses on providing the data management and technology approaches needed by EPA and its co-regulators to collaboratively modernize and improve the implementation of environmental programs. This includes creating and using shared services, data publishing and EPA outbound services to increase access to EPA data, innovative collection, monitoring and analytical methods, and electronic reporting to states by the regulated community. The Exchange Network Grant Program provides funding for projects that develop the Network and enable timely, on-demand access to environmental data through innovative technologies, improved support systems, and expanded collaboration using shared tools and services. There are three funding areas for the FY 2022 EPA Exchange Network Grant Program: Funding Area 1: Increased Data Access and Innovative Business Processes. The opportunities under this funding area are designed to help agencies adopt innovative business processes and modernize the critical data services that power their systems and workflows. Funding Area 2: Eliminate paper submittals and expand e-reporting. The opportunities under this funding area are designed by EPA National Program Offices to help their stakeholders submit and share programmatic data for fourteen EPA programs. Funding Area 3: Augment the Information Management Capacity of EN Partners. The opportunities under this funding area are designed to enable applicants to build the IT and data management capacity necessary to effectively manage their environmental programs and to identify the most valuable ways for their programs to participate in the EN.

Agency: E	VA Department of	f Environmental (Quality			
Title:	Interagency Hazardous	Materials Public Sec	ctor Training	and Planni	ing Grants	
AFIS Grant No:	HMEP2	CFDA:	20.703		Grantor:	Interagency Hazardous Materials Public Sector Training and Planning Grants
Periodic:	On-Going	Start Date:	9/30/20	19	End Date:	12/31/2022
Type of Grant:	Competitive Funding	lf Other, Explair	n:			
Fed. % or \$ Cap:	100%	Source of Match	n:			
AFIS fund number	where the grant is main	tained:		EV2000		Administrative costs
Is this American R	ecovery and Reinvestme	ent Act money (Stir	nulus)?	No		e permitted to be id using this
Is this from 2020 f	ederal stimulus funding	?		No	fec	leral money:
Description:	Hazardous Materials En tribal effectiveness to sa enhance implementation (EPCRA); and encourag incorporating response (HMIT): To facilitate a "t employees in the proper (SPST): to facilitate the available to conduct haz	afely and efficiently h of the Emergency l ge a comprehensive to transportation stal rain the trainer" prog r handling of hazardo training of instructor	andle hazard Planning and approach to ndards. Haza gram to train I bus materials s, thereby ind	ous mater Communi emergency rdous Mat nazmat ins . Supplem reasing th	ials accidents ty Right-to-Kn y planning and erials Instruct tructors who v ental Public S e number of ta	and incidents; now Act of 1986 d training by or Training Grant will then train hazmat Sector Training Grants raining instructors

responsibility to respond to hazardous materials accidents and incidents. Assistance for Local Emergency Response Training Grant (ALERT): to promote hazmat response training for volunteer or remote emergency responders to respond to incidents or accidents involving the transportation of crude oil, ethanol and other flammable liquids by rail. Hazardous Materials Community Safety Grants (CS): to conduct national outreach and training programs to assist communities in preparing for and responding to accidents and incidents involving the transportation of hazardous materials, including Class 3 flammable liquids by rail; and train State and local personnel responsible for enforcing the safe

transportation of hazardous materials, including Class 3 flammable liquids.

Agency: E	VA Department of	f Environmental Qua	ality			
Fitle:	Leaking Underground S	torage Tank Trust Fund	Correctiv	ve Action	n Program	
AFIS Grant No:	LUST	CFDA:	66.805		Grantor:	Leaking Underground Storage Tank Trust Fund Corrective Action Program
Periodic:	On-Going	Start Date:	7/01/20	020	End Date	e: 6/30/2025
ype of Grant:	Formula Funding	If Other, Explain:				
ed. % or \$ Cap:	90%	Source of Match:	EV345	0		
FIS fund number	where the grant is main	tained:		EV20	000	Administrative costs
this American R	ecovery and Reinvestme	ent Act money (Stimul	us)?	No		are permitted to be paid using this
this from 2020 f	ederal stimulus funding?	?		No		federal money:
escription:	To support state (includ Disposal Act) and tribal tanks (USTs).					
		eaning up petroleum lea yet cleaned up. In FY 20 pe provided to states to provide resources to sta	aks by init 022, at lea carry out	tiating an ast 80 pe the LUS	nd completing ercent of LUS T corrective	action program. The
ïtle:	Nonpoint Source Impler	nentation Grants				
FIS Grant No:	NPS30	CFDA:	66.460		Grantor:	Nonpoint Source Implementation Grants
eriodic:	On-Going	Start Date:	10/01/2	2019	End Date	9/30/2024
ype of Grant:	Formula Funding	If Other, Explain:				
ed. % or \$ Cap:	60%	Source of Match:	WQAR	F		
FIS fund number	where the grant is main	tained:		EV20	000	Administrative costs
this American R	ecovery and Reinvestme	ent Act money (Stimul	us)?	No		are permitted to be paid using this
this from 2020 f	ederal stimulus funding?	?		No		federal money: X
Description:	To assist States, the Dis Virgin Islands (hereinaft implementing EPA-appr	er referred to as States)	, and qua	alified Inc	dian Tribes a	nd intertribal consortia in
	of watershed-based plan sources, which result in mechanism to coordinat effective implementation	rce management progra ns, focusing on watersh improved water quality a monitoring and planni a actions using federal a anagement practice (BN	am plan, p eds with in impaire ng on a v ind other IP) install	barticular water qu ed waters vatershe funding. ation for	ly the develo ality impairm s. These wat d basis and Nonpoint so animal wast	opment and implementation ients caused by nonpoint iershed plans are a will build a foundation for

fertilizer control, a variety of other structural and non-structural practices, watershed planning, monitoring, watershed coordinators, technology demonstration, and a variety of education/outreach

Listing of All Federal Funds by Grant

programs, among others.

Agency: E	VA Department of	Environmental C	Juality		
Title:	Surveys, Studies, Resea the Clean Air Act	arch, Investigations,	Demonstrations	, and Special Pu	rpose Activities Relating to
AFIS Grant No:	PM2A5	CFDA:	66.034	Grantor	: Surveys, Studies, Research, Investigations, Demonstrations, and Special Purpose Activities Relating to the Clean Air Act
Periodic:	On-Going	Start Date:	4/01/2020	End Dat	e: 3/31/2022
Type of Grant:	Competitive Funding	lf Other, Explain	:		
Fed. % or \$ Cap:	100%	Source of Match	:		
AFIS fund number	where the grant is main	tained:	I	EV2000	Administrative costs
Is this American Recovery and Reinvestment Act money (Stimulus)?				No	are permitted to be paid using this
Is this from 2020 f	ederal stimulus funding?	•	I	No	federal money: X

Agency: EVA Department of Environmental Quality

Description:

Funding Priorities - Fiscal Year 2022: (1) Global Green Freight Supply Chain Demonstration program provides technical support, management and oversight in implementing outreach, analysis and capacity building for international green freight programs. The goal is to aid nations seeking to develop sustainable freight transport and increase efficiencies to reduce greenhouse gases and black carbon. (2) The NATTS program will continue to operate and maintain the national air toxics trends stations. The program also includes four supplemental program components: quality assurance, methods and instrumentation, sample and equipment shipping and handling, and data analyses using all available ambient air quality data for toxics with special emphasis on observations from the NATTS and community-scale monitoring programs. A community-scale ambient air toxics competition was conducted in FY2020 with award dates that were completed in FY2021. (3) The Climate Change Division supports the Atmospheric Protection Program by developing and delivering data, analysis, and technical information to industries, states, communities and tribes to identify technologies and strategies to meet Clean Air Act obligations and other statutory requirements. This includes a range of activities such as managing the annual data reporting, verification and publication of greenhouse gas (GHG) data and compiling the "Inventory of U.S. Greenhouse Gas Emissions and Sinks;" implementing partnership programs targeting non-CO2 GHGs; developing analysis and support related to GHG emissions, technologies, economics, science, and policy across key sectors; applying the latest GHG emissions impacts and science information in policy contexts; conducting comprehensive economic analysis of GHG and energy policies; advancing understanding of the key mitigation technologies; general policy and analysis; and coordinating communication. (4) The Climate Protection Partnerships Division supports the Atmospheric Protection Program by developing and implementing partnership programs which are designed to capitalize on the cost-effective opportunities consumers, businesses, state and local governments have to invest in technologies, policies, and practices that reduce emissions of greenhouse gases and other air pollutants. CPPD programs work by overcoming widely-acknowledged market barriers, providing objective and rigorous information, tools, and resources, and motivating and recognizing leading action. These programs include ENERGY STAR - the government-backed symbol for energy efficiency - which provides simple, credible, and unbiased information that consumers and businesses rely on to make well-informed decisions that help them reduce energy use and save money while protecting the environment. (5) Fine Particle (PM2.5) Monitoring. The PM2.5 monitoring network includes three well-established components: the network of filter-based monitors used for comparison to the National Ambient Air Quality Standards (NAAQS); continuous mass monitors used primarily for public reporting of the Air Quality Index, but also for comparison to the NAAQS when continuous FEM monitors are employed; and speciation samplers operated as part of the Chemical Speciation Network (CSN) program that are used to characterize the chemical composition that makes up fine particulate matter. The CSN includes the Speciation Trends Network and supplemental speciation sites. (6) National Internet-based On-Board Diagnostics (OBD) Information Exchange-National OBD Clearinghouse. The Transportation and Climate Division (TCD) supports an information clearinghouse which provides state vehicle emission inspection and maintenance (I/M) programs with technical information needed to successfully implement onboard diagnostic (OBD) testing. (7) Indoor Environments: state and local asthma program capacity building to secure sustainable financing for home-based environmental interventions for low income and minority communities; education and outreach to the public, and technical assistance to states and tribes, to foster radon testing and mitigation in homes and schools; technical support to state IAQ programs, and communities, to foster adoption and spread of IAQ risk reduction policies and programs for residential and commercial (schools) buildings, with a focus on low income communities; support to the household energy sector to promote the adoption of clean cooking and heating technologies and implementation of cookstove design and performance standards. (8)Student Program for Research In Transportation and the Environment (SPRITE) Grant provides opportunities for senior-level undergraduate students to engage in transportation, greenhouse gas emissions, and environmental policy research, MIDAS will develop and administer a comprehensive educational program during the 2020-2021 academic year at the University of Michigan, Ann Arbor that will satisfy all three requested components as requested by the EPA.

Agency:	EVA Department o	of Environmental Qua	ality				
Title:	Underground Storage T	Fank (UST) Prevention, I	Detection, a	nd Compliance	e Progran	n	
AFIS Grant No:	UST	CFDA:	66.804	Gran	tor:	Underground Storag Tank (UST) Prevention, Detection, and Compliance Program	
Periodic:	On-Going	Start Date:	7/01/202	0 End	Date:	6/30/2025	
Type of Grant:	Formula Funding	If Other, Explain:					
Fed. % or \$ Cap:	75%	Source of Match:	UST				
AFIS fund numbe	er where the grant is mair	ntained:		EV2000		ninistrative costs	
Is this American	Recovery and Reinvestm	ent Act money (Stimul	us)?	No	paid	permitted to be I using this	V
Is this from 2020	federal stimulus funding	?		No	fede	eral money:	X

Description: To assist states, territories, tribes or intertribal consortia (leaking underground storage tank prevention only for tribes or intertribal consortia) that meet the requirements at 40 CFR 35.504 to develop and implement underground storage tank (UST) programs and for leak prevention, compliance, and other activities authorized by the Energy Policy Act (EPAct) of 2005, Public Law 105-276, and EPA's annual appropriations acts. Funding Priorities - Fiscal Year 2022: Assistance agreements to states under Section 2007 of the Solid Waste and Disposal Act will support core program UST activities, implement their leak prevention and detection programs, as well as the 2005 Energy Policy Act (EPAct) leak prevention activities. High priority tasks include providing financial assistance to states for the following: 1) adopting and implementing EPA's recently-released regulatory revisions; 2) approving specific technologies to detect leaks from tank systems; 3) ensuring that tank owners and operators are complying with notification and other requirements; 4) ensuring equipment compatibility; 5) conducting UST inspections; 6) implementing operator training; 7) prohibiting delivery for non-complying facilities; 8) seeking state program approval to operate the UST program in lieu of the federal program; and 9) requiring secondary containment. Leaking underground storage tank (LUST) prevention assistance agreements to states, tribes, or intertribal consortia for activities authorized by EPAct will support states with inspections and other release prevention and compliance assurance activities for federallyregulated UST systems, as well as for enforcement activities related to release prevention. A main cause of releases is the lack of proper operation and maintenance of UST systems, which is why the EPA published revised UST regulations in FY 2015 that address these and other important issues. These changes will require subsequent state adoption, applicable updates to state regulations, and updates to state program approval. For tribes, the LUST prevention assistance agreements will assist with all aspects of the tribal programs, e.g., inspection capacity. High priority tasks include providing financial assistance to tribes for: 1) inspecting UST facilities to complete the three-year inspection requirement; 2) developing inspection capacity for tribes; 3) enforcement activities related to release prevention; 4) development of leak prevention regulations and other program infrastructure; 5) helping tribes develop the capacity to administer UST programs, such as providing funding to support training for tribal staff and educating owners and operators in Indian country about UST requirements. These activities are geared toward bringing all UST systems into compliance with release detection and release prevention requirements and minimizing future releases. Priority will be given to providing funds to enable the states to meet their responsibilities under Title XV, Subtitle B of the Energy Policy Act of 2005. States that have entered into assistance agreements with EPA must have the authority to inspect and take other compliance and related enforcement actions to prevent releases from USTs.

Agency: E	VA Department	of Environmental Qua	ality			
Title:	Nonpoint Source Impl	ementation Grants				
AFIS Grant No:	NPS31	CFDA:	66.460		Grantor:	Nonpoint Source Implementation Grants
Periodic:	On-Going	Start Date:	10/01/2	020	End Date:	9/25/2025
Type of Grant:	Formula Funding	If Other, Explain:				
Fed. % or \$ Cap:	60%	Source of Match:	WQARI	F		
AFIS fund number	where the grant is ma	intained:		EV2000		dministrative costs
Is this American R	ecovery and Reinvest	ment Act money (Stimul	us)?	No		re permitted to be aid using this
Is this from 2020 f	ederal stimulus fundin	g?		No	fe	deral money:
Description:	Virgin Islands (hereina	District of Columbia, Amer after referred to as States proved Section 319 nonp), and qua	lified India	an Tribes and	intertribal consortia in
	recipient's nonpoint so	cal Year 2022: EPA's fund ource management progra lans, focusing on watersh	am plan, p	articularly	the developm	ment and implementation

sources, which result in improved water quality in impaired waters. These watershed plans are a mechanism to coordinate monitoring and planning on a watershed basis and will build a foundation for effective implementation actions using federal and other funding. Nonpoint source implementation projects include best management practice (BMP) installation for animal wastes, sediment, pesticide and

fertilizer control, a variety of other structural and non-structural practices, watershed planning, monitoring, watershed coordinators, technology demonstration, and a variety of education/outreach

Date Printed: 8/30/23 9:39:23 AM

programs, among others.

Agency:	EVA Departm	ent of Environmental (Quality		
Title:	Water Quality Ma	nagement Planning			
AFIS Grant No:	604(b)22	CFDA:	66.454	Grantor:	Water Quality Management Planning
Periodic:	On-Going	Start Date:	7/01/2021	End Date:	6/30/2024
Type of Grant:	Formula Funding	If Other, Explair	n:		
Fed. % or \$ Cap	100	Source of Matcl	h:		
AFIS fund numb	er where the grant i	s maintained:	E		Administrative costs
Is this American	Recovery and Rein	vestment Act money (Stir	nulus)? N	0	are permitted to be paid using this
Is this from 2020) federal stimulus fu	nding?	Ν	o	federal money:
Description:	Planning Organiz management (W Funding Priorities with Section 604 point and non-po of the passage of known as the Bip substantially betw states' planning of the Infrastructure Plan, EPA has do (b) funds. The gu	s - Fiscal Year 2022: It is ar b) of the Clean Water Act. int source water pollution a the Infrastructure Investme artisan Infrastructure Law (veen fiscal years 2022 - 20 forts over the five years. C Investment and Jobs Act (erstate Organization dicipated that fun- Grant funds are und to develop wate ent and Jobs Act (BIL), states Secti 26. The IIJA will in Consistent with Ex November 15, 20 mentation guidelin priorities that prom	ds will be allotted used to determine ter quality manag of 2021 (IIJA, Pul on 604(b) allotme fuse approximat eccutive Order 14 21) and the EPA nes for the award note the integratic	by state in accordance the nature and extent of ement plans. As the result blic Law 117-58), also ents will increase ely \$127,000,000 into 052, Implementation of FY22 – 26 EPA Strategic and administration of 604 on of climate, equity, and

Agency: E	VA Department of	f Environmental G	uality			
Title:	Superfund State, Politic	al Subdivision, and Ir	ndian Tribe S	Site-Specifi	ic Cooperative	e Agreements
AFIS Grant No:	PASI	CFDA:	66.802	2	Grantor:	Superfund State, Political Subdivision, and Indian Tribe Site- Specific Cooperative Agreements
Periodic:	One-Time	Start Date:	7/01/2	021	End Date:	6/30/2024
Type of Grant:	Competitive Funding	If Other, Explain	:			
Fed. % or \$ Cap:	100	Source of Match	:			
AFIS fund number	where the grant is main	tained:		EV2000		ministrative costs
Is this American R	ecovery and Reinvestme	ent Act money (Stin	nulus)?	No	pai	e permitted to be id using this
Is this from 2020 f	ederal stimulus funding?	?		No	fed	leral money:
Description:	The goals of this assista confirmed hazardous wa on the National Priorities hazards to human healt which mandates substa Funding Priorities - Fisc conduct non-time critica assessments, site inspe at potential or confirmed uncontrolled hazardous	aste sites; (2) underta s List (NPL) to clean h; and (3) effectively ntial and meaningful al Year 2022: Fundii I removal actions; (2) ctions, remedial inve I hazardous waste si	ake respons up the haza implement t State involven ng must be u) perform sit stigations, fo tes; (3) conc	e planning rdous wast he statutor ement. used at spe e character easibility st luct remedi	and implement te sites that any y requirement ecific hazardou rization activiti udies, and rential actions (i.e	ntation actions at sites e found to pose is of CERCLA 121(f) us waste sites to: (1) ies such as preliminary medial design activities ., cleanup) at

implementation activities; (5) identify Potentially Responsible Parties (PRPs); (6) conduct settlement negotiations; (7) take enforcement actions against PRPs; and (8) oversee PRP cleanups.

Agency:	EVA Department of	Environmental Q	uality			
Title:	Environmental Informati	on Exchange Networ	rk Grant Prog	ram and R	elated Assi	istance
AFIS Grant No:	NIEN-20	CFDA:	66.608		Grantor:	Environmental Information Exchange Network Grant Program and Related Assistance
Periodic:	One-Time	Start Date:	10/01/2	020	End Date:	12/30/2023
Type of Grant:	Competitive Funding	lf Other, Explain	:			
Fed. % or \$ Cap:	100%	Source of Match	:			
AFIS fund numbe	r where the grant is main	ained:		EV2000		Administrative costs
Is this American F	Recovery and Reinvestme	ent Act money (Stim	nulus)?	No		re permitted to be aid using this
Is this from 2020	federal stimulus funding?	,		No	fe	ederal money: X

Description:

The National Environmental Information Exchange Network (EN) is an inter-governmental partnership to foster better environmental management and decision-making through increased access to timely and high quality environmental information. The EN, launched in 2002, uses a standards-based approach to facilitate environmental data sharing among EPA, states, tribes and territories. This framework allows organizations to exchange and share data over the Internet regardless of the specific information technology used. Its goals include expanding access to environmental data, personalizing the access experience through customized portals and re-engineering and streamlining regulatory information collection and reporting processes to achieve burden reduction and cost avoidance. Phase 1 of EN implementation focused on transforming the regulatory reporting processes of eight national data flows, by moving them from out-of-date reporting methods to standardized electronic reporting approaches based on EN data standards and technology. Phase 2, which was initiated in 2013, focuses on providing the data management and technology approaches needed by EPA and its co-regulators to collaboratively modernize and improve the implementation of environmental programs. This includes creating and using shared services, data publishing and EPA outbound services to increase access to EPA data, innovative collection, monitoring and analytical methods, and electronic reporting to states by the regulated community. The Exchange Network Grant Program provides funding for projects that develop the Network and enable timely, on-demand access to environmental data through innovative technologies, improved support systems, and expanded collaboration using shared tools and services. There are three funding areas for the FY 2022 EPA Exchange Network Grant Program: Funding Area 1: Increased Data Access and Innovative Business Processes. The opportunities under this funding area are designed to help agencies adopt innovative business processes and modernize the critical data services that power their systems and workflows. Funding Area 2: Eliminate paper submittals and expand e-reporting. The opportunities under this funding area are designed by EPA National Program Offices to help their stakeholders submit and share programmatic data for fourteen EPA programs. Funding Area 3: Augment the Information Management Capacity of EN Partners. The opportunities under this funding area are designed to enable applicants to build the IT and data management capacity necessary to effectively manage their environmental programs and to identify the most valuable ways for their programs to participate in the EN.

Agency: E	VA Department of	Environmental Qua	ality			
Title:	Performance Partnership	Grants				
AFIS Grant No:	PPG001	CFDA:	66.605		Grantor	Performance Partnership Grants
Periodic:	On-Going	Start Date:	7/01/202	22	End Dat	e: 6/30/2024
Type of Grant:	Competitive Funding	If Other, Explain:				
Fed. % or \$ Cap:	67%	Source of Match:	WQFF,S	SDWF,WC	QARF, VE	EI, HW
AFIS fund number	where the grant is mainta	ained:		EV2000)	Administrative costs
Is this American R	ecovery and Reinvestme	nt Act money (Stimul	us)?	No		are permitted to be paid using this federal money: X
Is this from 2020 f	ederal stimulus funding?			No		federal money:
	Performance Partnership based management syste Tribal Assistance Grants administrative transaction and support cross-media leveraging power of PPG do not include any fundin programs. For a current I NEPPS. Funding Prioritie priority to flexibility and of continue to focus on achi (PPGs) which serve to: (7 agencies through joint pla resources; (2) provide Sta	System (NEPPS), whi em. PPGs allow States (STAG) into a single g n costs, provide flexibili approaches and initiat s to focus strategically g in addition to the fun- ist of grant programs e es - Fiscal Year 2022: pportunities to work col eving its goals for impl 1) strengthen partnersh anning, priority setting ates, Tribes, and inters es environmental and ental and public health tive approaches such a mental protection stra	ich aims to and Tribe rant with a ty to direct ives. EPA' on the joir ding alloca ligible for i EPA head llaborative ementing I nips betwee efficient an tate agence public hea goals and as pollutior	strengthe s to comb single but t resource s overarch at priorities ated to the nclusion in quarters a ly with the NEPPS ar en EPA, th d effectiv cies with fil th priorities environmen preventi	en partne bine eligib udget. PP es toward hing goal s of EPA, e PPG-elig n a PPG, and the Re e States a nd Perforn he States e manage lexibility to es; (3) lini mental out ion, ecosy	Gs can reduce environmental priorities, is to optimize the , States, and Tribes. PPGs gible categorical STAG please visit www.epa.gov/ egional offices will give and Tribes. The Agency will mance Partnership Grants s, Tribes and interstate ement of federal-state o direct resources where k program activities more comes; (4) foster ystem management, and
Title:	Surveys, Studies, Resea the Clean Air Act	rch, Investigations, Der	monstratio	ns, and S	pecial Pu	rpose Activities Relating to
AFIS Grant No:	ARPP01	CFDA:	66.034		Grantor	: Surveys, Studies, Research, Investigations, Demonstrations, and Special Purpose Activities Relating to the Clean Air Act
Periodic:	One-Time	Start Date:	8/01/202	22	End Dat	e: 7/30/2024
Type of Grant:	Competitive Funding	If Other, Explain:				
Fed. % or \$ Cap:	100%	Source of Match:				
AFIS fund number	where the grant is mainta	ained:		EV2000)	Administrative costs
Is this American R	ecovery and Reinvestme	nt Act money (Stimul	us)?	No		are permitted to be paid using this federal money: X
Is this from 2020 f	ederal stimulus funding?			No		federal money: X

Agency: EVA Department of Environmental Quality

Description:

Funding Priorities - Fiscal Year 2022: (1) Global Green Freight Supply Chain Demonstration program provides technical support, management and oversight in implementing outreach, analysis and capacity building for international green freight programs. The goal is to aid nations seeking to develop sustainable freight transport and increase efficiencies to reduce greenhouse gases and black carbon. (2) The NATTS program will continue to operate and maintain the national air toxics trends stations. The program also includes four supplemental program components: quality assurance, methods and instrumentation, sample and equipment shipping and handling, and data analyses using all available ambient air quality data for toxics with special emphasis on observations from the NATTS and community-scale monitoring programs. A community-scale ambient air toxics competition was conducted in FY2020 with award dates that were completed in FY2021. (3) The Climate Change Division supports the Atmospheric Protection Program by developing and delivering data, analysis, and technical information to industries, states, communities and tribes to identify technologies and strategies to meet Clean Air Act obligations and other statutory requirements. This includes a range of activities such as managing the annual data reporting, verification and publication of greenhouse gas (GHG) data and compiling the "Inventory of U.S. Greenhouse Gas Emissions and Sinks;" implementing partnership programs targeting non-CO2 GHGs; developing analysis and support related to GHG emissions, technologies, economics, science, and policy across key sectors; applying the latest GHG emissions impacts and science information in policy contexts; conducting comprehensive economic analysis of GHG and energy policies; advancing understanding of the key mitigation technologies; general policy and analysis; and coordinating communication. (4) The Climate Protection Partnerships Division supports the Atmospheric Protection Program by developing and implementing partnership programs which are designed to capitalize on the cost-effective opportunities consumers, businesses, state and local governments have to invest in technologies, policies, and practices that reduce emissions of greenhouse gases and other air pollutants. CPPD programs work by overcoming widely-acknowledged market barriers, providing objective and rigorous information, tools, and resources, and motivating and recognizing leading action. These programs include ENERGY STAR - the government-backed symbol for energy efficiency - which provides simple, credible, and unbiased information that consumers and businesses rely on to make well-informed decisions that help them reduce energy use and save money while protecting the environment. (5) Fine Particle (PM2.5) Monitoring. The PM2.5 monitoring network includes three well-established components: the network of filter-based monitors used for comparison to the National Ambient Air Quality Standards (NAAQS); continuous mass monitors used primarily for public reporting of the Air Quality Index, but also for comparison to the NAAQS when continuous FEM monitors are employed; and speciation samplers operated as part of the Chemical Speciation Network (CSN) program that are used to characterize the chemical composition that makes up fine particulate matter. The CSN includes the Speciation Trends Network and supplemental speciation sites. (6) National Internet-based On-Board Diagnostics (OBD) Information Exchange-National OBD Clearinghouse. The Transportation and Climate Division (TCD) supports an information clearinghouse which provides state vehicle emission inspection and maintenance (I/M) programs with technical information needed to successfully implement onboard diagnostic (OBD) testing. (7) Indoor Environments: state and local asthma program capacity building to secure sustainable financing for home-based environmental interventions for low income and minority communities; education and outreach to the public, and technical assistance to states and tribes, to foster radon testing and mitigation in homes and schools; technical support to state IAQ programs, and communities, to foster adoption and spread of IAQ risk reduction policies and programs for residential and commercial (schools) buildings, with a focus on low income communities; support to the household energy sector to promote the adoption of clean cooking and heating technologies and implementation of cookstove design and performance standards. (8)Student Program for Research In Transportation and the Environment (SPRITE) Grant provides opportunities for senior-level undergraduate students to engage in transportation, greenhouse gas emissions, and environmental policy research, MIDAS will develop and administer a comprehensive educational program during the 2020-2021 academic year at the University of Michigan, Ann Arbor that will satisfy all three requested components as requested by the EPA.

Agency: E	VA Department of	Environmental Q	uality		
Title:	Superfund State, Politica	al Subdivision, and In	dian Tribe Site-S	Specific Coope	rative Agreements
AFIS Grant No:	DOD01	CFDA:	12.113	Granto	r: State Memorandum of Agreement Program for the Reimbursement of Technical Services
Periodic:	On-Going	Start Date:	7/01/2022	End Da	te: 6/30/2024
Type of Grant:	Competitive Funding	If Other, Explain:			
Fed. % or \$ Cap:	100%	Source of Match:			
AFIS fund number	where the grant is main	tained:	E	V2000	Administrative costs
s this American R	Recovery and Reinvestme	ent Act money (Stim	ulus)? N	0	are permitted to be paid using this
s this from 2020 f	ederal stimulus funding?	,	Ν	0	federal money:
Description:	of Department of Defense	se Environmental Res	toration Prograr pediting cleanup	n activities. Th at DoD hazar	dous waste sites, and to
Title:	Water Pollution Control	State, Interstate, and	Tribal Program	Support	
AFIS Grant No:	106M01	CFDA:	66.419	Granto	r: Water Pollution Control State, Interstate, and Tribal Program Support
Periodic:	On-Going	Start Date:	7/01/2022	End Da	te: 6/30/2023
Гуре of Grant:	Formula Funding	If Other, Explain:			
Fed. % or \$ Cap:	100	Source of Match:			
AFIS fund number	where the grant is main	tained:	E	V2000	Administrative costs
s this American R	Recovery and Reinvestme	ent Act money (Stim	u lus)? N	0	are permitted to be paid using this
s this from 2020 f	ederal stimulus funding?	,	Ν	0	federal money: X
Description:	Section 518(e), and interprevention and control of Funding Priority - Fiscal States and Tribes will of 106 funded programs. Statistically-valid surveys approach, including tota quality standards; (3) im programs; and 4) States designated uses and corensure the integrity of the efficiencies in permitting	rstate agencies in est of surface and ground year 2022: ontinue to focus on fu tate priority efforts will s to determine water of I maximum daily loads plementing National F and Tribes will contir mpleting triennial revi- te program; (2) achiev program operations. er and surface waters and will maintain and	ablishing and m water pollution f linclude: (1) imp quality status and s (TMDLs) and w Pollutant Dischar nue adopting upp ews on time. Sta re and measure States will also used for drinkin d improve their c	aintaining adec from both point c responsibilitie plementing mo d trends; (2) fo watershed plar rge Eliminatior dated water qu ates NPDES P environmental conduct source g water. Tribes apacity to impl	t and nonpoint sources. es under the CWA Section initoring strategies and the ostering a watershed is designed to meet water in System (NPDES) permitting iality standards that support rograms will continue to: (1) I results; and (3) incorporate e water protection actions to s will continue to conduct lement water quality

Agency: E	EVA Department of	Environmental Qua	ality				
Title:	Nonpoint Source Implem	entation Grants					
AFIS Grant No:	NPS32	CFDA:	66.460		Grantor:	Nonpoint Source Implementation Grants	
Periodic:	On-Going	Start Date:	10/01/20	021	End Date:	9/30/2026	
Type of Grant:	Formula Funding	If Other, Explain:					
Fed. % or \$ Cap:	60%	Source of Match:	Local				
AFIS fund number	where the grant is maint	ained:		EV200		dministrative costs	
Is this American Recovery and Reinvestment Act money (Stimu			us)?	No	pa	re permitted to be aid using this	,
Is this from 2020 f	ederal stimulus funding?			No	fe	deral money:	
Description:	To assist States, the Dist Virgin Islands (hereinafte implementing EPA-appro Funding Priority - Fiscal	er referred to as States oved Section 319 nonp Year 2022: EPA's fund), and quali oint source ing priority	ified Indi manage is to aw	an Tribes and ement prograi ard grants tha	intertribal consortia in ns. t implement a grant	
	of watershed-based plan sources, which result in i mechanism to coordinate	s, focusing on watersh mproved water quality	eds with w in impaired	ater qua d waters.	lity impairmer		
		actions using federal a nagement practice (BM / of other structural and pordinators, technology	and other fu IP) installa d non-struc	unding. N tion for a tural pra	l basis and wil Nonpoint sour animal wastes actices, waters	I build a foundation for ce implementation , sediment, pesticide and hed planning,	
Title:	projects include best man fertilizer control, a variety monitoring, watershed co	actions using federal a nagement practice (BM / of other structural and pordinators, technology	and other fu IP) installa d non-struc	unding. N tion for a tural pra	l basis and wil Nonpoint sour animal wastes actices, waters	I build a foundation for ce implementation , sediment, pesticide and hed planning,	
	projects include best mai fertilizer control, a variety monitoring, watershed co programs, among others	actions using federal a nagement practice (BM / of other structural and pordinators, technology	and other fu IP) installa d non-struc	unding. N tion for a tural pra	l basis and wil Nonpoint sour animal wastes actices, waters	I build a foundation for ce implementation , sediment, pesticide and hed planning,	
AFIS Grant No:	projects include best man fertilizer control, a variety monitoring, watershed co programs, among others ASU Hub & Spoke	actions using federal a nagement practice (BM / of other structural and pordinators, technology	and other fu IP) installa d non-struc / demonstra	unding. N tion for a tural pra ation, an	l basis and wil Nonpoint sour animal wastes Ictices, waters Id a variety of	I build a foundation for ce implementation , sediment, pesticide and hed planning, education/outreach Solid Waste	
AFIS Grant No: Periodic:	projects include best man fertilizer control, a variety monitoring, watershed co programs, among others ASU Hub & Spoke ASU1	actions using federal a nagement practice (BM y of other structural and pordinators, technology	and other fu IP) installa d non-struc demonstra demonstra 10.762	unding. N tion for a tural pra ation, an	I basis and wil Nonpoint sour animal wastes Ictices, waters Id a variety of Grantor:	I build a foundation for ce implementation , sediment, pesticide and hed planning, education/outreach Solid Waste Management Grants	
AFIS Grant No: Periodic: Type of Grant:	projects include best mai fertilizer control, a variety monitoring, watershed co programs, among others ASU Hub & Spoke ASU1 One-Time	actions using federal a nagement practice (BM y of other structural and pordinators, technology CFDA: Start Date:	and other fu IP) installa d non-struc demonstra demonstra 10.762	unding. N tion for a tural pra ation, an	I basis and wil Nonpoint sour animal wastes Ictices, waters Id a variety of Grantor:	I build a foundation for ce implementation , sediment, pesticide and hed planning, education/outreach Solid Waste Management Grants	
AFIS Grant No: Periodic: Type of Grant: Fed. % or \$ Cap:	projects include best mai fertilizer control, a variety monitoring, watershed co programs, among others ASU Hub & Spoke ASU1 One-Time Pass-Through Funding	actions using federal a nagement practice (BM y of other structural and bordinators, technology CFDA: Start Date: If Other, Explain: Source of Match:	and other fu IP) installa d non-struc demonstra demonstra 10.762	unding. N tion for a tural pra ation, an	I basis and will Nonpoint source animal wastes Ictices, waters Ind a variety of Grantor: End Date:	I build a foundation for ce implementation , sediment, pesticide and hed planning, education/outreach Solid Waste Management Grants 9/30/2023	
AFIS Grant No: Periodic: Type of Grant: Fed. % or \$ Cap: AFIS fund number	projects include best mai fertilizer control, a variety monitoring, watershed co programs, among others ASU Hub & Spoke ASU1 One-Time Pass-Through Funding 100%	actions using federal a nagement practice (BM y of other structural and bordinators, technology CFDA: Start Date: If Other, Explain: Source of Match: ained:	and other fu IP) installa d non-struc demonstra 10.762 10/01/20	unding. N tion for a tural pra ation, an	I basis and will Nonpoint source animal wastes Ictices, waters Id a variety of Grantor: End Date:	l build a foundation for ce implementation , sediment, pesticide and hed planning, education/outreach Solid Waste Management Grants 9/30/2023	
Is this American R	projects include best man fertilizer control, a variety monitoring, watershed co programs, among others ASU Hub & Spoke ASU1 One-Time Pass-Through Funding 100%	actions using federal a nagement practice (BM y of other structural and bordinators, technology CFDA: Start Date: If Other, Explain: Source of Match: ained: nt Act money (Stimul	and other fu IP) installa d non-struc demonstra 10.762 10/01/20	unding. N tion for a tural pra ation, an	I basis and will Nonpoint source animal wastes Ictices, waters Id a variety of Grantor: End Date:	I build a foundation for ce implementation , sediment, pesticide and hed planning, education/outreach Solid Waste Management Grants 9/30/2023	2

Federal Funds Sources & Uses Summary of all Federal Funds Grants

Agency: EVA Department of Environmental Quality

	FY 2023 Actual	FY 2024 Estimate	FY 2025 Estimate
FTE Positions	87.6	96.9	96.9
Beginning Balance	-	-	-
Revenues			
New Federal Revenue	18,625.6	35,456.9	35,456.9
Pass Through Funds (From Other State Agencies)	-	-	-
Transfers and Other Funds (In)	-	-	-
Total Revenue	18,625.6	35,456.9	35,456.9
Expenditures			
Personal Services	5,797.2	7,707.1	7,707.1
Employee Related Expenses	2,154.6	2,949.9	2,949.9
Professional and Outside Services	5,331.5	17,591.5	17,591.5
Travel In-State	115.1	50.7	50.7
Travel Out-of-State	26.4	64.1	64.1
Food	-	-	-
Pass Through Funds (To Other State Agencies)	112.5	-	-
Pass Through Funds (To Non-State Agencies)	922.2	2,014.7	2,014.7
Aid to Individuals	-	-	-
Other Operating Expenses	344.8	479.7	479.7
Land Acquisition and Capital Projects	-	-	-
Capital and Non Capital Equipment	77.1	235.0	235.0
Cost Allocation / Indirect Costs	3,578.3	4,196.1	4,196.1
Transfers and Refunds (Out)	165.8	168.0	168.0
Total Expenditures	18,625.6	35,456.9	35,456.9
Ending Balance	-	-	-

Agency:	EVA Department of Environmental Quality				
Grant Title:	HAZARDOUS MATERIALS EMERGENCY PREPAREDNES	S GRANT			
AFIS Grant #:	HMEP01	CFDA:	20.703		

	FY 2023 Actual	FY 2024 Estimate	FY 2025 Estimate
FTE Positions	-	-	-
Beginning Balance	-	-	-
Revenues			
New Federal Revenue	139.6	410.5	410.5
Pass Through Funds (From Other State Agencies)	-	-	-
Transfers and Other Funds (In)	-	-	-
Total Revenue	139.6	410.5	410.5
Expenditures			
Personal Services	-	-	-
Employee Related Expenses	-	-	-
Professional and Outside Services	-	-	-
Travel In-State	0.3	-	-
Travel Out-of-State	1.8	23.7	23.7
Food	-	-	-
Pass Through Funds (To Other State Agencies)	-	-	-
Pass Through Funds (To Non-State Agencies)	37.2	210.1	210.1
Aid to Individuals	-	-	-
Other Operating Expenses	0.8	8.7	8.7
Land Acquisition and Capital Projects	-	-	-
Capital and Non Capital Equipment	-	-	-
Cost Allocation / Indirect Costs	-	-	-
Transfers and Refunds (Out)	99.5	168.0	168.0
Total Expenditures	139.6	410.5	410.5
Ending Balance	-	-	-

Agency:	EVA Department of Environmental Quality				
Grant Title:	National Environmental Information Exchange Network Grant Program	1			
AFIS Grant #:	EIXN01 CFDA:	66.608			

	FY 2023 Actual	FY 2024 Estimate	FY 2025 Estimate
FTE Positions	-	-	-
Beginning Balance	-	-	-
Revenues			
New Federal Revenue	89.2	107.2	107.2
Pass Through Funds (From Other State Agencies)	-	-	-
Transfers and Other Funds (In)	-	-	-
Total Revenue	89.2	107.2	107.2
Expenditures			
Personal Services	-	-	-
Employee Related Expenses	-	-	-
Professional and Outside Services	-	-	-
Travel In-State	-	-	-
Travel Out-of-State	-	-	-
Food	-	-	-
Pass Through Funds (To Other State Agencies)	-	-	-
Pass Through Funds (To Non-State Agencies)	-	-	-
Aid to Individuals	-	-	-
Other Operating Expenses	89.2	107.2	107.2
Land Acquisition and Capital Projects	-	-	-
Capital and Non Capital Equipment	-	-	-
Cost Allocation / Indirect Costs	-	-	-
Transfers and Refunds (Out)	-	-	-
Total Expenditures	89.2	107.2	107.2
Ending Balance	-	-	-

Agency:	EVA Department of Environmental Quality		
Grant Title:	Pollution Prevention (P2) Grant Program Funded by the E Law (BIL)	Bipartisan Infr	astructure
AFIS Grant #:	P2ARB1	CFDA:	66.708

	FY 2023 Actual	FY 2024 Estimate	FY 2025 Estimate
FTE Positions	0.5	1.2	1.2
Beginning Balance	-	-	-
Revenues			
New Federal Revenue	69.8	179.6	179.6
Pass Through Funds (From Other State Agencies)	-	-	-
Transfers and Other Funds (In)	-	-	-
Total Revenue	69.8	179.6	179.6
Expenditures			
Personal Services	34.4	91.5	91.5
Employee Related Expenses	13.7	36.6	36.6
Professional and Outside Services	-	-	-
Travel In-State	-	1.6	1.6
Travel Out-of-State	-	-	-
Food	-	-	-
Pass Through Funds (To Other State Agencies)	-	-	-
Pass Through Funds (To Non-State Agencies)	-	-	-
Aid to Individuals	-	-	-
Other Operating Expenses	-	1.5	1.5
Land Acquisition and Capital Projects	-	-	-
Capital and Non Capital Equipment	-	-	-
Cost Allocation / Indirect Costs	21.7	48.3	48.3
Transfers and Refunds (Out)	-	-	-
Total Expenditures	69.8	179.6	179.6
Ending Balance	-	-	-

Agency:	EVA Department of Environmental Quality		
Grant Title:	Nonpoint Source Implementation Grants		
AFIS Grant #:	NPS001	CFDA:	66.460

	FY 2023 Actual	FY 2024 Estimate	FY 2025 Estimate
FTE Positions	-	-	-
Beginning Balance	-	-	-
Revenues			
New Federal Revenue	487.8	914.5	914.5
Pass Through Funds (From Other State Agencies)	-	-	-
Transfers and Other Funds (In)	-	-	-
Total Revenue	487.8	914.5	914.5
Expenditures			
Personal Services	-	-	-
Employee Related Expenses	-	-	-
Professional and Outside Services	487.8	791.6	791.6
Travel In-State	-	-	-
Travel Out-of-State	-	-	-
Food	-	-	-
Pass Through Funds (To Other State Agencies)	-	-	-
Pass Through Funds (To Non-State Agencies)	-	67.5	67.5
Aid to Individuals	-	-	-
Other Operating Expenses	-	-	-
Land Acquisition and Capital Projects	-	-	-
Capital and Non Capital Equipment	-	-	-
Cost Allocation / Indirect Costs	-	55.4	55.4
Transfers and Refunds (Out)	-	-	-
Total Expenditures	487.8	914.5	914.5
Ending Balance	-	-	-

Agency:	EVA Department of Environmental Quality	
Grant Title:	Water Quality Management Planning BIL	
AFIS Grant #:	604B01 CFDA	66.454

	FY 2023 Actual	FY 2024 Estimate	FY 2025 Estimate
FTE Positions	-	-	-
Beginning Balance	-	-	-
Revenues			
New Federal Revenue	26.6	68.2	68.2
Pass Through Funds (From Other State Agencies)	-	-	-
Transfers and Other Funds (In)	-	-	-
Total Revenue	26.6	68.2	68.2
Expenditures			
Personal Services	-	-	-
Employee Related Expenses	-	-	-
Professional and Outside Services	-	-	-
Travel In-State	-	-	-
Travel Out-of-State	-	-	-
Food	-	-	-
Pass Through Funds (To Other State Agencies)	-	-	-
Pass Through Funds (To Non-State Agencies)	26.6	68.2	68.2
Aid to Individuals	-	-	-
Other Operating Expenses	-	-	-
Land Acquisition and Capital Projects	-	-	-
Capital and Non Capital Equipment	-	-	-
Cost Allocation / Indirect Costs	-	-	-
Transfers and Refunds (Out)	-	-	-
Total Expenditures	26.6	68.2	68.2
Ending Balance	-	-	-

Agency:	EVA Department of Environmental Quality		
Grant Title:	Water Quality Management Planning BIL		
AFIS Grant #:	604BB1 CFD.	A:	66.454

	FY 2023 Actual	FY 2024 Estimate	FY 2025 Estimate
FTE Positions	-	-	-
Beginning Balance	-	-	-
Revenues			
New Federal Revenue	-	127.0	127.0
Pass Through Funds (From Other State Agencies)	-	-	-
Transfers and Other Funds (In)	-	-	-
Total Revenue	-	127.0	127.0
Expenditures			
Personal Services	-	-	-
Employee Related Expenses	-	-	-
Professional and Outside Services	-	-	-
Travel In-State	-	-	-
Travel Out-of-State	-	-	-
Food	-	-	-
Pass Through Funds (To Other State Agencies)	-	-	-
Pass Through Funds (To Non-State Agencies)	-	127.0	127.0
Aid to Individuals	-	-	-
Other Operating Expenses	-	-	-
Land Acquisition and Capital Projects	-	-	-
Capital and Non Capital Equipment	-	-	-
Cost Allocation / Indirect Costs	-	-	-
Transfers and Refunds (Out)	-	-	-
Total Expenditures	-	127.0	127.0
Ending Balance	-	-	-

Agency:	EVA Department of Environmental Quality		
Grant Title:	Arizona Orphaned Well site Plugging, Remediation, and Restoration		
AFIS Grant #:	OGAS01 CFDA:	15.018	

	FY 2023 Actual	FY 2024 Estimate	FY 2025 Estimate
FTE Positions	3.2	7.3	7.3
Beginning Balance	-	-	-
Revenues			
New Federal Revenue	1,569.5	11,127.7	11,127.7
Pass Through Funds (From Other State Agencies)	-	-	-
Transfers and Other Funds (In)	-	-	-
Total Revenue	1,569.5	11,127.7	11,127.7
Expenditures			
Personal Services	198.2	580.2	580.2
Employee Related Expenses	55.1	219.9	219.9
Professional and Outside Services	897.2	9,520.2	9,520.2
Travel In-State	57.0	20.0	20.0
Travel Out-of-State	0.6	4.5	4.5
Food	-	-	-
Pass Through Funds (To Other State Agencies)	33.0	-	-
Pass Through Funds (To Non-State Agencies)	202.8	653.7	653.7
Aid to Individuals	-	-	-
Other Operating Expenses	3.2	5.9	5.9
Land Acquisition and Capital Projects	-	-	-
Capital and Non Capital Equipment	8.4	-	-
Cost Allocation / Indirect Costs	114.0	123.1	123.1
Transfers and Refunds (Out)	-	-	-
Total Expenditures	1,569.5	11,127.7	11,127.7
Ending Balance	-	-	-

Agency:	EVA Department of Environmental Quality		
Grant Title:	State Response Grant - BIL		
AFIS Grant #:	SRG0B1	CFDA:	66.817

	FY 2023 Actual	FY 2024 Estimate	FY 2025 Estimate
FTE Positions	0.6	3.3	3.3
Beginning Balance	-	-	-
Revenues			
New Federal Revenue	651.0	1,387.2	1,387.2
Pass Through Funds (From Other State Agencies)	-	-	-
Transfers and Other Funds (In)	-	-	-
Total Revenue	651.0	1,387.2	1,387.2
Expenditures			
Personal Services	54.9	295.2	295.2
Employee Related Expenses	22.2	110.8	110.8
Professional and Outside Services	539.2	766.0	766.0
Travel In-State	-	1.5	1.5
Travel Out-of-State	-	1.0	1.0
Food	-	-	-
Pass Through Funds (To Other State Agencies)	-	-	-
Pass Through Funds (To Non-State Agencies)	-	-	-
Aid to Individuals	-	-	-
Other Operating Expenses	0.1	1.0	1.0
Land Acquisition and Capital Projects	-	-	-
Capital and Non Capital Equipment	-	-	-
Cost Allocation / Indirect Costs	34.7	211.7	211.7
Transfers and Refunds (Out)	-	-	-
Total Expenditures	651.0	1,387.2	1,387.2
Ending Balance	-	-	-

Agency:	EVA Department of Environmental Quality		
Grant Title:	PM2.5 Monitoring Network Grant		
AFIS Grant #:	PM2501	CFDA:	66.034

	FY 2023 Actual	FY 2024 Estimate	FY 2025 Estimate
FTE Positions	0.2	0.8	0.8
Beginning Balance	-	-	-
Revenues			
New Federal Revenue	31.3	186.4	186.4
Pass Through Funds (From Other State Agencies)	-	-	-
Transfers and Other Funds (In)	-	-	-
Total Revenue	31.3	186.4	186.4
Expenditures			
Personal Services	14.7	60.0	60.0
Employee Related Expenses	6.8	25.3	25.3
Professional and Outside Services	-	10.1	10.1
Travel In-State	-	-	-
Travel Out-of-State	-	-	-
Food	-	-	-
Pass Through Funds (To Other State Agencies)	-	-	-
Pass Through Funds (To Non-State Agencies)	-	43.7	43.7
Aid to Individuals	-	-	-
Other Operating Expenses	-	15.0	15.0
Land Acquisition and Capital Projects	-	-	-
Capital and Non Capital Equipment	-	-	-
Cost Allocation / Indirect Costs	9.7	32.3	32.3
Transfers and Refunds (Out)	-	-	-
Total Expenditures	31.3	186.4	186.4
Ending Balance	-	-	-

Agency:	EVA Department of Environmental Quality		
Grant Title:	State Programs for Control of Coal Combustion Residuals		I
AFIS Grant #:	CCRP01	CFDA:	66.820

	FY 2023 Actual	FY 2024 Estimate	FY 2025 Estimate
FTE Positions	-	1.8	1.8
Beginning Balance	-	-	-
Revenues			
New Federal Revenue	-	308.8	308.8
Pass Through Funds (From Other State Agencies)	-	-	-
Transfers and Other Funds (In)	-	-	-
Total Revenue	-	308.8	308.8
Expenditures			
Personal Services	-	161.8	161.8
Employee Related Expenses	-	63.7	63.7
Professional and Outside Services	-	-	-
Travel In-State	-	-	-
Travel Out-of-State	-	-	-
Food	-	-	-
Pass Through Funds (To Other State Agencies)	-	-	-
Pass Through Funds (To Non-State Agencies)	-	-	-
Aid to Individuals	-	-	-
Other Operating Expenses	-	-	-
Land Acquisition and Capital Projects	-	-	-
Capital and Non Capital Equipment	-	-	-
Cost Allocation / Indirect Costs	-	83.4	83.4
Transfers and Refunds (Out)	-	-	-
Total Expenditures	-	308.8	308.8
Ending Balance	-	-	-

Agency:	EVA Department of Environmental Quality		
Grant Title:	Clean Air Act (CAA) IRA		
AFIS Grant #:	CAA0R1 CF	DA:	66.034

	FY 2023 Actual	FY 2024 Estimate	FY 2025 Estimate
FTE Positions	-	0.7	0.7
Beginning Balance	-	-	-
Revenues			
New Federal Revenue	-	154.0	154.0
Pass Through Funds (From Other State Agencies)	-	-	-
Transfers and Other Funds (In)	-	-	-
Total Revenue	-	154.0	154.0
Expenditures			
Personal Services	-	59.7	59.7
Employee Related Expenses	-	21.7	21.7
Professional and Outside Services	-	33.8	33.8
Travel In-State	-	-	-
Travel Out-of-State	-	-	-
Food	-	-	-
Pass Through Funds (To Other State Agencies)	-	-	-
Pass Through Funds (To Non-State Agencies)	-	-	-
Aid to Individuals	-	-	-
Other Operating Expenses	-	-	-
Land Acquisition and Capital Projects	-	-	-
Capital and Non Capital Equipment	-	1.5	1.5
Cost Allocation / Indirect Costs	-	37.3	37.3
Transfers and Refunds (Out)	-	-	-
Total Expenditures	-	154.0	154.0
Ending Balance	-	-	-

Agency:	EVA Department of Environmental Quality
Grant Title:	Water Pollution Control State, Interstate, and Tribal Program Support - FFY 2022
AFIS Grant #:	106M02 CFDA: 66.419

	FY 2023 Actual	FY 2024 Estimate	FY 2025 Estimate
FTE Positions	-	1.1	1.1
Beginning Balance	-	-	-
Revenues			
New Federal Revenue	-	268.3	268.3
Pass Through Funds (From Other State Agencies)	-	-	-
Transfers and Other Funds (In)	-	-	-
Total Revenue	-	268.3	268.3
Expenditures			
Personal Services	-	88.1	88.1
Employee Related Expenses	-	34.3	34.3
Professional and Outside Services	-	94.0	94.0
Travel In-State	-	-	-
Travel Out-of-State	-	-	-
Food	-	-	-
Pass Through Funds (To Other State Agencies)	-	-	-
Pass Through Funds (To Non-State Agencies)	-	-	-
Aid to Individuals	-	-	-
Other Operating Expenses	-	-	-
Land Acquisition and Capital Projects	-	-	-
Capital and Non Capital Equipment	-	-	-
Cost Allocation / Indirect Costs	-	51.9	51.9
Transfers and Refunds (Out)	-	-	-
Total Expenditures	-	268.3	268.3
Ending Balance	-	-	-

Agency:	EVA Department of Environmental Quality		
Grant Title:	128a State Response Grant		
AFIS Grant #:	SRG001	CFDA:	66.817

	FY 2023 Actual	FY 2024 Estimate	FY 2025 Estimate
FTE Positions	-	2.2	2.2
Beginning Balance	-	-	-
Revenues			
New Federal Revenue	-	700.0	700.0
Pass Through Funds (From Other State Agencies)	-	-	-
Transfers and Other Funds (In)	-	-	-
Total Revenue		700.0	700.0
Expenditures			
Personal Services	-	195.1	195.1
Employee Related Expenses	-	71.2	71.2
Professional and Outside Services	-	310.0	310.0
Travel In-State	-	0.5	0.5
Travel Out-of-State	-	1.5	1.5
Food	-	-	-
Pass Through Funds (To Other State Agencies)	-	-	-
Pass Through Funds (To Non-State Agencies)	-	-	-
Aid to Individuals	-	-	-
Other Operating Expenses	-	1.5	1.5
Land Acquisition and Capital Projects	-	-	-
Capital and Non Capital Equipment	-	-	-
Cost Allocation / Indirect Costs	-	120.2	120.2
Transfers and Refunds (Out)	-	-	-
Total Expenditures	-	700.0	700.0
Ending Balance	-	-	-

Agency:	EVA Department of Environmental Quality		
Grant Title:	Surveys, Studies, Research, Investigations, Demonstrations, and Special Purpose Activities Relating to the Clean Air Act		
AFIS Grant #:	NATTS	CFDA:	66.034

	FY 2023 Actual	FY 2024 Estimate	FY 2025 Estimate
FTE Positions	0.4	-	-
Beginning Balance	-	-	-
Revenues			
New Federal Revenue	44.7	-	-
Pass Through Funds (From Other State Agencies)	-	-	-
Transfers and Other Funds (In)	-	-	-
Total Revenue	44.7	-	-
Expenditures			
Personal Services	22.5	-	-
Employee Related Expenses	8.4	-	-
Professional and Outside Services	-	-	-
Travel In-State	-	-	-
Travel Out-of-State	-	-	-
Food	-	-	-
Pass Through Funds (To Other State Agencies)	-	-	-
Pass Through Funds (To Non-State Agencies)	-	-	-
Aid to Individuals	-	-	-
Other Operating Expenses	-	-	-
Land Acquisition and Capital Projects	-	-	-
Capital and Non Capital Equipment	-	-	-
Cost Allocation / Indirect Costs	13.9	-	-
Transfers and Refunds (Out)	-	-	-
Total Expenditures	44.7	-	-
Ending Balance	-	-	-

Agency:	EVA Department of Environmental Quality		
Grant Title:	Environmental Information Exchange Network Grant Program and Related Assistance		
AFIS Grant #:	NIEN-21	CFDA:	66.608

	FY 2023 Actual	FY 2024 Estimate	FY 2025 Estimate
FTE Positions	-	-	-
Beginning Balance	-	-	-
Revenues			
New Federal Revenue	43.8	156.2	156.2
Pass Through Funds (From Other State Agencies)	-	-	-
Transfers and Other Funds (In)	-	-	-
Total Revenue	43.8	156.2	156.2
Expenditures			
Personal Services	-	-	-
Employee Related Expenses	-	-	-
Professional and Outside Services	-	-	-
Travel In-State	-	-	-
Travel Out-of-State	-	-	-
Food	-	-	-
Pass Through Funds (To Other State Agencies)	-	-	-
Pass Through Funds (To Non-State Agencies)	-	-	-
Aid to Individuals	-	-	-
Other Operating Expenses	43.8	156.2	156.2
Land Acquisition and Capital Projects	-	-	-
Capital and Non Capital Equipment	-	-	-
Cost Allocation / Indirect Costs	-	-	-
Transfers and Refunds (Out)	-	-	-
Total Expenditures	43.8	156.2	156.2
Ending Balance	-	-	

Agency:	EVA Department of Environmental Quality		
Grant Title:	Nonpoint Source Implementation Grants		
AFIS Grant #:	NPS28	CFDA:	66.460

	FY 2023 Actual	FY 2024 Estimate	FY 2025 Estimate
FTE Positions	-	-	-
Beginning Balance	-	-	-
Revenues			
New Federal Revenue	51.0	-	-
Pass Through Funds (From Other State Agencies)	-	-	-
Transfers and Other Funds (In)	-	-	-
Total Revenue	51.0	-	-
Expenditures			
Personal Services	-	-	-
Employee Related Expenses	-	-	-
Professional and Outside Services	-	-	-
Travel In-State	-	-	-
Travel Out-of-State	-	-	-
Food	-	-	-
Pass Through Funds (To Other State Agencies)	38.3	-	-
Pass Through Funds (To Non-State Agencies)	10.9	-	-
Aid to Individuals	-	-	-
Other Operating Expenses	1.8	-	-
Land Acquisition and Capital Projects	-	-	-
Capital and Non Capital Equipment	-	-	-
Cost Allocation / Indirect Costs	-	-	-
Transfers and Refunds (Out)	-	-	-
Total Expenditures	51.0	-	-
Ending Balance	-	-	-

Agency:	EVA Department of Environmental Quality		
Grant Title:	State and Tribal Response Program Grants		
AFIS Grant #:	SRG	CFDA:	66.817

	FY 2023 Actual	FY 2024 Estimate	FY 2025 Estimate
FTE Positions	2.6	-	-
Beginning Balance	-	-	-
Revenues			
New Federal Revenue	868.9	-	-
Pass Through Funds (From Other State Agencies)	-	-	-
Transfers and Other Funds (In)	-	-	-
Total Revenue	868.9	-	-
Expenditures			
Personal Services	231.9	-	-
Employee Related Expenses	98.2	-	-
Professional and Outside Services	384.1	-	-
Travel In-State	2.8	-	-
Travel Out-of-State	2.7	-	-
Food	-	-	-
Pass Through Funds (To Other State Agencies)	-	-	-
Pass Through Funds (To Non-State Agencies)	-	-	-
Aid to Individuals	-	-	-
Other Operating Expenses	0.6	-	-
Land Acquisition and Capital Projects	-	-	-
Capital and Non Capital Equipment	-	-	-
Cost Allocation / Indirect Costs	148.5	-	-
Transfers and Refunds (Out)	-	-	-
Total Expenditures	868.9	-	-
Ending Balance	-	-	-

Agency:	EVA Department of Environmental Quality		
Grant Title:	Superfund State, Political Subdivision, and Indian Tribe Site Agreements	-Specific C	ooperative
AFIS Grant #:	MSCA	CFDA:	66.802

	FY 2023 Actual	FY 2024 Estimate	FY 2025 Estimate
FTE Positions	2.0	4.8	4.8
Beginning Balance	-	-	-
Revenues			
New Federal Revenue	1,138.4	3,336.9	3,336.9
Pass Through Funds (From Other State Agencies)	-	-	-
Transfers and Other Funds (In)	-	-	-
Total Revenue	1,138.4	3,336.9	3,336.9
Expenditures			
Personal Services	131.0	363.4	363.4
Employee Related Expenses	39.2	162.9	162.9
Professional and Outside Services	891.0	2,554.5	2,554.5
Travel In-State	0.6	8.6	8.6
Travel Out-of-State	-	15.1	15.1
Food	-	-	-
Pass Through Funds (To Other State Agencies)	-	-	-
Pass Through Funds (To Non-State Agencies)	-	-	-
Aid to Individuals	-	-	-
Other Operating Expenses	0.1	3.6	3.6
Land Acquisition and Capital Projects	-	-	-
Capital and Non Capital Equipment	-	-	-
Cost Allocation / Indirect Costs	76.6	228.8	228.8
Transfers and Refunds (Out)	-	-	-
Total Expenditures	1,138.4	3,336.9	3,336.9
Ending Balance	-	-	-

Agency:	EVA Department of Environmental Quality		
Grant Title:	Nonpoint Source Implementation Grants		
AFIS Grant #:	NPS29	CFDA:	66.460

	FY 2023 Actual	FY 2024 Estimate	FY 2025 Estimate
FTE Positions	-	-	-
Beginning Balance	-	-	-
Revenues			
New Federal Revenue	0.2	51.5	51.5
Pass Through Funds (From Other State Agencies)	-	-	-
Transfers and Other Funds (In)	-	-	-
Total Revenue	0.2	51.5	51.5
Expenditures			
Personal Services	-	-	-
Employee Related Expenses	-	-	-
Professional and Outside Services	-	-	-
Travel In-State	-	-	-
Travel Out-of-State	-	-	-
Food	-	-	-
Pass Through Funds (To Other State Agencies)	-	-	-
Pass Through Funds (To Non-State Agencies)	0.2	51.5	51.5
Aid to Individuals	-	-	-
Other Operating Expenses	-	-	-
Land Acquisition and Capital Projects	-	-	-
Capital and Non Capital Equipment	-	-	-
Cost Allocation / Indirect Costs	-	-	-
Transfers and Refunds (Out)	-	-	-
Total Expenditures	0.2	51.5	51.5
Ending Balance	-	-	-

Agency:	EVA Department of Environmental Quality		
Grant Title:	Interagency Hazardous Materials Public Sector Training and Planning Grants		
AFIS Grant #:	HMEP2	CFDA:	20.703

	FY 2023 Actual	FY 2024 Estimate	FY 2025 Estimate
FTE Positions	-	-	-
Beginning Balance	-	-	-
Revenues			
New Federal Revenue	194.7	-	-
Pass Through Funds (From Other State Agencies)	-	-	-
Transfers and Other Funds (In)	-	-	-
Total Revenue	194.7	-	-
Expenditures			
Personal Services	-	-	-
Employee Related Expenses	-	-	-
Professional and Outside Services	3.7	-	-
Travel In-State	0.3	-	-
Travel Out-of-State	4.6	-	-
Food	-	-	-
Pass Through Funds (To Other State Agencies)	-	-	-
Pass Through Funds (To Non-State Agencies)	119.2	-	-
Aid to Individuals	-	-	-
Other Operating Expenses	0.6	-	-
Land Acquisition and Capital Projects	-	-	-
Capital and Non Capital Equipment	-	-	-
Cost Allocation / Indirect Costs	-	-	-
Transfers and Refunds (Out)	66.3	-	-
Total Expenditures	194.7	-	-
Ending Balance	-	-	-

Agency:	EVA Department of Environmental Quality		
Grant Title:	Leaking Underground Storage Tank Trust Fund Corrective Action Program		
AFIS Grant #:	LUST CFDA:	66.805	

	FY 2023 Actual	FY 2024 Estimate	FY 2025 Estimate
FTE Positions	5.0	3.0	3.0
Beginning Balance	-	-	-
Revenues			
New Federal Revenue	897.1	1,353.8	1,353.8
Pass Through Funds (From Other State Agencies)	-	-	-
Transfers and Other Funds (In)	-	-	-
Total Revenue	897.1	1,353.8	1,353.8
Expenditures			
Personal Services	318.4	247.6	247.6
Employee Related Expenses	121.2	94.4	94.4
Professional and Outside Services	256.2	823.0	823.0
Travel In-State	-	-	-
Travel Out-of-State	-	-	-
Food	-	-	-
Pass Through Funds (To Other State Agencies)	-	-	-
Pass Through Funds (To Non-State Agencies)	-	-	-
Aid to Individuals	-	-	-
Other Operating Expenses	3.4	4.7	4.7
Land Acquisition and Capital Projects	-	-	-
Capital and Non Capital Equipment	-	-	-
Cost Allocation / Indirect Costs	197.8	184.1	184.1
Transfers and Refunds (Out)	-	-	-
Total Expenditures	897.1	1,353.8	1,353.8
Ending Balance	-	-	-

Agency:	EVA Department of Environmental Quality		
Grant Title:	Nonpoint Source Implementation Grants		
AFIS Grant #:	NPS30	CFDA:	66.460

	FY 2023 Actual	FY 2024 Estimate	FY 2025 Estimate
FTE Positions	-	-	-
Beginning Balance	-	-	-
Revenues			
New Federal Revenue	61.1	178.6	178.6
Pass Through Funds (From Other State Agencies)	-	-	-
Transfers and Other Funds (In)	-	-	-
Total Revenue	61.1	178.6	178.6
Expenditures			
Personal Services	-	-	-
Employee Related Expenses	-	-	-
Professional and Outside Services	21.4	24.8	24.8
Travel In-State	-	-	-
Travel Out-of-State	-	-	-
Food	-	-	-
Pass Through Funds (To Other State Agencies)	11.7	-	-
Pass Through Funds (To Non-State Agencies)	28.0	152.0	152.0
Aid to Individuals	-	-	-
Other Operating Expenses	-	-	-
Land Acquisition and Capital Projects	-	-	-
Capital and Non Capital Equipment	-	-	-
Cost Allocation / Indirect Costs	-	1.7	1.7
Transfers and Refunds (Out)	-	-	-
Total Expenditures	61.1	178.6	178.6
Ending Balance	-	-	-

Agency:	EVA Department of Environmental Quality		
Grant Title:	Surveys, Studies, Research, Investigations, Demonstrations, and Special Purpose Activities Relating to the Clean Air Act		
AFIS Grant #:	PM2A5	CFDA:	66.034

	FY 2023 Actual	FY 2024 Estimate	FY 2025 Estimate
FTE Positions	0.7	-	-
Beginning Balance	-	-	-
Revenues			
New Federal Revenue	259.6	43.8	43.8
Pass Through Funds (From Other State Agencies)	-	-	-
Transfers and Other Funds (In)	-	-	-
Total Revenue	259.6	43.8	43.8
Expenditures			
Personal Services	42.6	-	-
Employee Related Expenses	18.9	-	-
Professional and Outside Services	5.0	1.3	1.3
Travel In-State	-	-	-
Travel Out-of-State	5.7	-	-
Food	-	-	-
Pass Through Funds (To Other State Agencies)	-	-	-
Pass Through Funds (To Non-State Agencies)	126.7	-	-
Aid to Individuals	-	-	-
Other Operating Expenses	9.6	33.0	33.0
Land Acquisition and Capital Projects	-	-	-
Capital and Non Capital Equipment	23.6	9.5	9.5
Cost Allocation / Indirect Costs	27.6	-	-
Transfers and Refunds (Out)	-	-	-
Total Expenditures	259.6	43.8	43.8
Ending Balance		-	-

Agency:	EVA Department of Environmental Quality		
Grant Title:	Underground Storage Tank (UST) Prevention, Detection Program	n, and Complia	nce
AFIS Grant #:	UST	CFDA:	66.804

	FY 2023 Actual	FY 2024 Estimate	FY 2025 Estimate
FTE Positions	2.0	1.9	1.9
Beginning Balance	-	-	-
Revenues			
New Federal Revenue	324.6	411.4	411.4
Pass Through Funds (From Other State Agencies)	-	-	-
Transfers and Other Funds (In)	-	-	-
Total Revenue	324.6	411.4	411.4
Expenditures			
Personal Services	130.3	154.6	154.6
Employee Related Expenses	50.2	57.8	57.8
Professional and Outside Services	49.8	99.8	99.8
Travel In-State	9.0	9.1	9.1
Travel Out-of-State	-	-	-
Food	-	-	-
Pass Through Funds (To Other State Agencies)	-	-	-
Pass Through Funds (To Non-State Agencies)	-	-	-
Aid to Individuals	-	-	-
Other Operating Expenses	4.1	4.5	4.5
Land Acquisition and Capital Projects	-	-	-
Capital and Non Capital Equipment	-	-	-
Cost Allocation / Indirect Costs	81.2	85.6	85.6
Transfers and Refunds (Out)	-	-	-
Total Expenditures	324.6	411.4	411.4
Ending Balance	-	-	-

Agency:	EVA Department of Environmental Quality		
Grant Title:	Nonpoint Source Implementation Grants		
AFIS Grant #:	NPS31	CFDA:	66.460

	FY 2023 Actual	FY 2024 Estimate	FY 2025 Estimate
FTE Positions	-	-	-
Beginning Balance	-	-	-
Revenues			
New Federal Revenue	661.0	349.0	349.0
Pass Through Funds (From Other State Agencies)	-	-	-
Transfers and Other Funds (In)	-	-	-
Total Revenue	661.0	349.0	349.0
Expenditures			
Personal Services	-	-	-
Employee Related Expenses	-	-	-
Professional and Outside Services	657.7	127.7	127.7
Travel In-State	-	-	-
Travel Out-of-State	-	-	-
Food	-	-	-
Pass Through Funds (To Other State Agencies)	-	-	-
Pass Through Funds (To Non-State Agencies)	3.3	212.3	212.3
Aid to Individuals	-	-	-
Other Operating Expenses	-	-	-
Land Acquisition and Capital Projects	-	-	-
Capital and Non Capital Equipment	-	-	-
Cost Allocation / Indirect Costs	-	8.9	8.9
Transfers and Refunds (Out)	-	-	-
Total Expenditures	661.0	349.0	349.0
Ending Balance		-	-

Agency:	EVA Department of Environmental Quality		
Grant Title:	Water Quality Management Planning		
AFIS Grant #:	604(b)22	CFDA:	66.454

	FY 2023 Actual	FY 2024 Estimate	FY 2025 Estimate
FTE Positions	-	-	-
Beginning Balance	-	-	-
Revenues			
New Federal Revenue	24.6	45.0	45.0
Pass Through Funds (From Other State Agencies)	-	-	-
Transfers and Other Funds (In)	-	-	-
Total Revenue	24.6	45.0	45.0
Expenditures			
Personal Services	-	-	-
Employee Related Expenses	-	-	-
Professional and Outside Services	-	-	-
Travel In-State	-	-	-
Travel Out-of-State	-	-	-
Food	-	-	-
Pass Through Funds (To Other State Agencies)	-	-	-
Pass Through Funds (To Non-State Agencies)	24.6	45.0	45.0
Aid to Individuals	-	-	-
Other Operating Expenses	-	-	-
Land Acquisition and Capital Projects	-	-	-
Capital and Non Capital Equipment	-	-	-
Cost Allocation / Indirect Costs	-	-	-
Transfers and Refunds (Out)	-	-	-
Total Expenditures	24.6	45.0	45.0
Ending Balance	-	-	-

Agency:	EVA Department of Environmental Quality
Grant Title:	Superfund State, Political Subdivision, and Indian Tribe Site-Specific Cooperative Agreements
AFIS Grant #:	PASI CFDA: 66.802

	FY 2023 Actual	FY 2024 Estimate	FY 2025 Estimate
FTE Positions	0.5	0.4	0.4
Beginning Balance	-	-	-
Revenues			
New Federal Revenue	59.6	82.0	82.0
Pass Through Funds (From Other State Agencies)	-	-	-
Transfers and Other Funds (In)	-	-	-
Total Revenue	59.6	82.0	82.0
Expenditures			
Personal Services	29.0	35.9	35.9
Employee Related Expenses	10.0	13.8	13.8
Professional and Outside Services	-	4.3	4.3
Travel In-State	-	0.1	0.1
Travel Out-of-State	2.8	9.2	9.2
Food	-	-	-
Pass Through Funds (To Other State Agencies)	-	-	-
Pass Through Funds (To Non-State Agencies)	-	-	-
Aid to Individuals	-	-	-
Other Operating Expenses	0.1	-	-
Land Acquisition and Capital Projects	-	-	-
Capital and Non Capital Equipment	-	-	-
Cost Allocation / Indirect Costs	17.6	18.7	18.7
Transfers and Refunds (Out)	-	-	-
Total Expenditures	59.6	82.0	82.0
Ending Balance	-	-	-

Agency:	EVA Department of Environmental Quality		
Grant Title:	Environmental Information Exchange Network Grant Program and Related Assistance		
AFIS Grant #:	NIEN-20	CFDA:	66.608

	FY 2023 Actual	FY 2024 Estimate	FY 2025 Estimate
FTE Positions	-	-	-
Beginning Balance	-	-	-
Revenues			
New Federal Revenue	77.5	20.0	20.0
Pass Through Funds (From Other State Agencies)	-	-	-
Transfers and Other Funds (In)	-	-	-
Total Revenue	77.5	20.0	20.0
Expenditures			
Personal Services	-	-	-
Employee Related Expenses	-	-	-
Professional and Outside Services	-	-	-
Travel In-State	-	-	-
Travel Out-of-State	-	-	-
Food	-	-	-
Pass Through Funds (To Other State Agencies)	-	-	-
Pass Through Funds (To Non-State Agencies)	-	-	-
Aid to Individuals	-	-	-
Other Operating Expenses	77.5	20.0	20.0
Land Acquisition and Capital Projects	-	-	-
Capital and Non Capital Equipment	-	-	-
Cost Allocation / Indirect Costs	-	-	-
Transfers and Refunds (Out)	-	-	-
Total Expenditures	77.5	20.0	20.0
Ending Balance	-	-	-

Agency:	EVA Department of Environmental Quality		
Grant Title:	Performance Partnership Grants		
AFIS Grant #:	PPG001	CFDA:	66.605

	FY 2023 Actual	FY 2024 Estimate	FY 2025 Estimate
FTE Positions	65.0	59.7	59.7
Beginning Balance	-	-	-
Revenues			
New Federal Revenue	9,117.1	9,983.8	9,983.8
Pass Through Funds (From Other State Agencies)	-	-	-
Transfers and Other Funds (In)	-	-	-
Total Revenue	9,117.1	9,983.8	9,983.8
Expenditures			
Personal Services	4,280.9	4,707.6	4,707.6
Employee Related Expenses	1,607.6	1,759.0	1,759.0
Professional and Outside Services	79.7	534.6	534.6
Travel In-State	44.0	-	-
Travel Out-of-State	1.7	1.6	1.6
Food	-	-	-
Pass Through Funds (To Other State Agencies)	-	-	-
Pass Through Funds (To Non-State Agencies)	342.7	383.6	383.6
Aid to Individuals	-	-	-
Other Operating Expenses	109.8	116.7	116.7
Land Acquisition and Capital Projects	-	-	-
Capital and Non Capital Equipment	0.8	50.8	50.8
Cost Allocation / Indirect Costs	2,649.8	2,430.0	2,430.0
Transfers and Refunds (Out)	-	-	-
Total Expenditures	9,117.1	9,983.8	9,983.8
Ending Balance	-	-	-

Agency:	EVA Department of Environmental Quality		
Grant Title:	Surveys, Studies, Research, Investigations, Demonstrations Activities Relating to the Clean Air Act	, and Spec	ial Purpose
AFIS Grant #:	ARPP01	CFDA:	66.034

	FY 2023 Actual	FY 2024 Estimate	FY 2025 Estimate
FTE Positions	-	-	-
Beginning Balance	-	-	-
Revenues			
New Federal Revenue	73.8	173.2	173.2
Pass Through Funds (From Other State Agencies)	-	-	-
Transfers and Other Funds (In)	-	-	-
Total Revenue	73.8	173.2	173.2
Expenditures			
Personal Services	-	-	-
Employee Related Expenses	-	-	-
Professional and Outside Services	-	-	-
Travel In-State	-	-	-
Travel Out-of-State	-	-	-
Food	-	-	-
Pass Through Funds (To Other State Agencies)	29.5	-	-
Pass Through Funds (To Non-State Agencies)	-	-	-
Aid to Individuals	-	-	-
Other Operating Expenses	-	-	-
Land Acquisition and Capital Projects	-	-	-
Capital and Non Capital Equipment	44.3	173.2	173.2
Cost Allocation / Indirect Costs	-	-	-
Transfers and Refunds (Out)	-	-	-
Total Expenditures	73.8	173.2	173.2
Ending Balance	-	-	-

Agency:	EVA Department of Environmental Quality		
Grant Title:	Superfund State, Political Subdivision, and Indian Tribe Site-	Specific C	ooperative
AFIS Grant #:	DOD01	CFDA:	12.113

	FY 2023 Actual	FY 2024 Estimate	FY 2025 Estimate
FTE Positions	3.6	8.7	8.7
Beginning Balance	-	-	-
Revenues			
New Federal Revenue	810.4	2,577.5	2,577.5
Pass Through Funds (From Other State Agencies)	-	-	-
Transfers and Other Funds (In)	-	-	-
Total Revenue	810.4	2,577.5	2,577.5
Expenditures			
Personal Services	229.6	666.5	666.5
Employee Related Expenses	71.0	278.5	278.5
Professional and Outside Services	366.9	1,190.4	1,190.4
Travel In-State	1.2	9.2	9.2
Travel Out-of-State	6.6	7.6	7.6
Food	-	-	-
Pass Through Funds (To Other State Agencies)	-	-	-
Pass Through Funds (To Non-State Agencies)	-	-	-
Aid to Individuals	-	-	-
Other Operating Expenses	-	-	-
Land Acquisition and Capital Projects	-	-	-
Capital and Non Capital Equipment	-	-	-
Cost Allocation / Indirect Costs	135.2	425.3	425.3
Transfers and Refunds (Out)	-	-	-
Total Expenditures	810.4	2,577.5	2,577.5
Ending Balance	-	-	-

Agency:	EVA Department of Environmental Quality		
Grant Title:	Water Pollution Control State, Interstate, and Tribal Program Support		
AFIS Grant #:	106M01 CFDA:	66.419	

	FY 2023 Actual	FY 2024 Estimate	FY 2025 Estimate
FTE Positions	1.2	-	-
Beginning Balance	-	-	-
Revenues			
New Federal Revenue	220.6	-	-
Pass Through Funds (From Other State Agencies)	-	-	-
Transfers and Other Funds (In)	-	-	-
Total Revenue	220.6	-	-
Expenditures			
Personal Services	77.1	-	-
Employee Related Expenses	31.3	-	-
Professional and Outside Services	63.5	-	-
Travel In-State	-	-	-
Travel Out-of-State	-	-	-
Food	-	-	-
Pass Through Funds (To Other State Agencies)	-	-	-
Pass Through Funds (To Non-State Agencies)	-	-	-
Aid to Individuals	-	-	-
Other Operating Expenses	-	-	-
Land Acquisition and Capital Projects	-	-	-
Capital and Non Capital Equipment	-	-	-
Cost Allocation / Indirect Costs	48.8	-	-
Transfers and Refunds (Out)	-	-	-
Total Expenditures	220.6	-	-
Ending Balance	-	-	-

Agency:	EVA Department of Environmental Quality		
Grant Title:	Nonpoint Source Implementation Grants		
AFIS Grant #:	NPS32	CFDA:	66.460

	FY 2023 Actual	FY 2024 Estimate	FY 2025 Estimate
FTE Positions	-	-	-
Beginning Balance	-	-	-
Revenues			
New Federal Revenue	628.4	754.9	754.9
Pass Through Funds (From Other State Agencies)	-	-	-
Transfers and Other Funds (In)	-	-	-
Total Revenue	628.4	754.9	754.9
Expenditures			
Personal Services	-	-	-
Employee Related Expenses	-	-	-
Professional and Outside Services	628.4	705.5	705.5
Travel In-State	-	-	-
Travel Out-of-State	-	-	-
Food	-	-	-
Pass Through Funds (To Other State Agencies)	-	-	-
Pass Through Funds (To Non-State Agencies)	-	-	-
Aid to Individuals	-	-	-
Other Operating Expenses	-	-	-
Land Acquisition and Capital Projects	-	-	-
Capital and Non Capital Equipment	-	-	-
Cost Allocation / Indirect Costs	-	49.4	49.4
Transfers and Refunds (Out)	-	-	-
Total Expenditures	628.4	754.9	754.9
Ending Balance	-	-	-

Agency:	EVA Department of Environmental Quality		
Grant Title:	ASU Hub & Spoke		
AFIS Grant #:	ASU1	CFDA:	10.762

	FY 2023 Actual	FY 2024 Estimate	FY 2025 Estimate
FTE Positions	0.1	-	-
Beginning Balance	-	-	-
Revenues			
New Federal Revenue	3.6	-	-
Pass Through Funds (From Other State Agencies)	-	-	-
Transfers and Other Funds (In)	-	-	-
Total Revenue	3.6	-	-
Expenditures			
Personal Services	1.7	-	-
Employee Related Expenses	0.8	-	-
Professional and Outside Services	-	-	-
Travel In-State	-	-	-
Travel Out-of-State	-	-	-
Food	-	-	-
Pass Through Funds (To Other State Agencies)	-	-	-
Pass Through Funds (To Non-State Agencies)	-	-	-
Aid to Individuals	-	-	-
Other Operating Expenses	-	-	-
Land Acquisition and Capital Projects	-	-	-
Capital and Non Capital Equipment	-	-	-
Cost Allocation / Indirect Costs	1.1	-	-
Transfers and Refunds (Out)	-	-	-
Total Expenditures	3.6	-	-
Ending Balance	-	-	-

Agency: E	A Department of	Environmental Qual	ity			
Title: HAZARDOUS MATERIALS EMERGENCY PREPAREDNESS GRANT						
AFIS Grant No:	HMEP01	CFDA:	20.703	Grantor:	Interagency Hazardous Materials Public Sector Training and Planning Grants	
Periodic:	On-Going	Start Date:	10/01/2022	End Date:	9/30/2025	
Type of Grant:	Competitive Funding	If Other, Explain:	HMEP - Hazardous Material Emergency Planning - Hazmat Emergency Preparedness Planning and Training Grant will support the state in developing emergency plans under the Emergency Planning and Community Right-To-Know Act of 1986.			
Fed. % or \$ Cap:		Source of Match:	AQFF, WQAR	F, HMWF		
AFIS fund number where the grant is maintained:			EV20	EV2000 Administrative costs		
Is this American R	ecovery and Reinvestme	ent Act money (Stimul	us)? No paid using this			
Is this from 2020 federal stimulus funding?		No	federal money: No		X	
Description: Hazardous Materials Emergency Preparedness Grant (HMEP): To increase State, local, territorial and tribal effectiveness to safely and efficiently handle hazardous materials accidents and incidents; enhance implementation of the Emergency Planning and Community Right-to-Know Act of 1986 (EPCRA); and encourage a comprehensive approach to emergency planning and training by incorporating response to transportation standards. Hazardous Materials Instructor Training Grant (HMIT): To facilitate a "train the trainer" program to train hazmat instructors who will then train hazmat employees in the proper handling of hazardous materials. Supplemental Public Sector Training Grants (SPST): to facilitate the training of instructors, thereby increasing the number of training instructors available to conduct hazardous materials responder training programs for individuals with statutory responsibility to respond to hazardous materials accidents and incidents. Assistance for Local Emergency Response Training Grant (ALERT): to promote hazmat response training for volunteer or remote emergency responders to respond to incidents or accidents involving the transportation of crude oil, ethanol and other flammable liquids by rail. Hazardous Materials Community Safety Grants (CS): to conduct national outreach and training programs to assist communities in preparing for and responding to accidents and incidents involving the transportation of hazardous materials, including Class 3 flammable liquids by rail; and train State and local personnel responsible for enforcing the safe transportation of hazardous materials, including Class 3 flammable liquids.						

FY 2025

100%

FY 2022

Performance Measure Description:

Performance Measure: Substantial adherence to grant Work Plan.

100%

FY 2024

100%

FY 2023

Substantial adherence to grant Work Plan.

Listing of Performance	Measures of All Grants
------------------------	------------------------

Agency: E	VA Department	of Environmental Qua	lity				
Title:	National Environmer	ntal Information Exchange I	Network G	irant Pro	ogram		
AFIS Grant No:	EIXN01	CFDA:	66.608		Grantor:	Environmental Information Exchange Network Grant Program and Related Assistance	
Periodic:	One-Time	Start Date:	10/01/2	022	End Date:	9/30/2025	
Type of Grant:	Competitive Funding	If Other, Explain:	If Other, Explain: Environmental Information Exchange Network Grant Program and Related Assistance				
Fed. % or \$ Cap:	100%	Source of Match:					
AFIS fund numbe	r where the grant is m	aintained:		EV20	000 🗛	dministrative costs	
Is this American F	Recovery and Reinves	tment Act money (Stimul	us)?	No		e permitted to be aid using this	
	ederal stimulus fundi			No		deral money:	Χ
Description:	foster better environ high quality environr	mental Information Exchar mental management and de nental information. The EN	ecision-ma , launcheo	aking th I in 2002	rough increase 2, uses a stand	d access to timely and ards-based approach to	

facilitate environmental data sharing among EPA, states, tribes and territories. This framework allows organizations to exchange and share data over the Internet regardless of the specific information technology used. Its goals include expanding access to environmental data, personalizing the access experience through customized portals and re-engineering and streamlining regulatory information collection and reporting processes to achieve burden reduction and cost avoidance. Phase 1 of EN implementation focused on transforming the regulatory reporting processes of eight national data flows, by moving them from out-of-date reporting methods to standardized electronic reporting approaches based on EN data standards and technology. Phase 2, which was initiated in 2013, focuses on providing the data management and technology approaches needed by EPA and its co-regulators to collaboratively modernize and improve the implementation of environmental programs. This includes creating and using shared services, data publishing and EPA outbound services to increase access to EPA data, innovative collection, monitoring and analytical methods, and electronic reporting to states by the regulated community. The Exchange Network Grant Program provides funding for projects that develop the Network and enable timely, on-demand access to environmental data through innovative technologies, improved support systems, and expanded collaboration using shared tools and services. There are three funding areas for the FY 2022 EPA Exchange Network Grant Program: Funding Area 1: Increased Data Access and Innovative Business Processes. The opportunities under this funding area are designed to help agencies adopt innovative business processes and modernize the critical data services that power their systems and workflows. Funding Area 2: Eliminate paper submittals and expand e-reporting. The opportunities under this funding area are designed by EPA National Program Offices to help their stakeholders submit and share programmatic data for fourteen EPA programs. Funding Area 3: Augment the Information Management Capacity of EN Partners. The opportunities under this funding area are designed to enable applicants to build the IT and data management capacity necessary to effectively manage their environmental programs and to identify the most valuable ways for their programs to participate in the EN.

Performance Measure: Substantial adherence to grant Work Plan.



Performance Measure Description:

Substantial adherence to grant Work Plan.

Agency: E	VA Department of	Environmental Qua	lity				
Title:	Pollution Prevention (P2	2) Grant Program Funde	ed by the Bi	oartisan Inf	rastructure	Law (BIL)	
AFIS Grant No:	P2ARB1	CFDA:	66.708	G	irantor:	Pollution Prevention Grants Program	
Periodic:	One-Time	Start Date:	7/01/202	2 E	nd Date:	6/30/2023	
Type of Grant:	Competitive Funding	If Other, Explain:		on Training		RANTS - Pollution tive Maintenance and	
Fed. % or \$ Cap:		Source of Match:					
AFIS fund numbe	r where the grant is main	tained:		EV2000		ministrative costs	
Is this American F	Recovery and Reinvestme	ent Act money (Stimul	us)?	No		permitted to be d using this	[
Is this from 2020	federal stimulus funding	?		No	fed	eral money:	Χ
Description:	The P2 grant program v	vas enacted under the F	Pollution Pre	vention Ac	t of 1990 to	: 1. Provide technical	

The P2 grant program was enacted under the Pollution Prevention Act of 1990 to: 1. Provide technical assistance (e.g., information, training and tools) to businesses/facilities on source reduction/P2 techniques to help them adopt and implement source reduction/P2 approaches that may increase the development, adoption, and market penetration of sustainable manufacturing and processing practices and greener products. 2. Identify, develop, document, and share source reduction/P2 best management practices and innovations so the information generated may inform future technical assistance and encourage practices and innovations that may be replicated by others. The technical assistance provided must use P2/source reduction techniques to reduce and/or eliminate pollution from air, water and/or land prior to performing recycling, reuse, clean up or disposal activities. The P2 grant program funds may be awarded as grants and/or cooperative agreements. Infrastructure Investment and Job Act (IIJA) funds affords the P2 program the ability to further support P2 technical assistance to businesses. Under the FY 24-25 P2 grant program award cycle, the P2 Program is planning to release additional P2 grant funds, again under two separate grant announcements. EPA intends to introduce these programs to focus more intensively on advancing EJ priorities. One grant program will utilize Toxic Release Inventory (TRI) reporting and leverage other Agency reporting environmental data resources, as well as census block data, to identify businesses in (or proximal to) EJ communities and promote adoption of P2 practices in the sectors those facilities represent. The other grant program will utilize EPA's environmentally preferable purchasing tools to increase institutional and consumer access to safer and more sustainable products in EJ communities. These new grant programs will help support EJ and the federal government's Justice40 initiatives. Updated information on these programs will be shared on EPA's Grant Program for Pollution Prevention here for further details: https://www.epa.gov/p2/grantprograms-pollution-prevention.

Funding Priorities are: 1. Help businesses adopt P2 techniques into day-to-day operations to reduce or eliminate harmful pollutants from entering the air, water or land 2. Encourage education and/or training in P2/source reduction techniques. 3. Support P2 information sharing among states, state and federally-recognized tribal entities (e.g., state/tribal colleges/universities), federally-recognized tribes, local technical assistance programs, businesses, and industry. 4. During the FY22-23 grant competition cycle and the anticipated FY24-25 grant competition cycle, support environmental justice (EJ) and/or climate change work. To find out more on how EJ and climate change are defined by the P2 Program and how each can be utilized through P2 grant work, please see EPA's Grant Programs for P2 page here: https://www.epa.gov/p2/grant-programs-pollution-prevention. Additional funding priorities may be found in the grant announcement specific to each P2 grant program announcement. Please see EPA's Grant Program for Pollution Prevention here for further details: https://www.epa.gov/p2/grant-programs-pollution-prevention.

Perform	nance Measure:	Substanti	al adher	ence to gr	ant Wor	k Plan.	
	FY 2022	FY 2023		FY 2024		FY 2025	
	-		100%		100%		100%
Perform	nance Measure D	escription	:				
	Substantial adhe	erence to gr	ant Wor	k Plan.			

Agency: E	VA Department	of Environmental Qua	lity			
Title:	Water Quality Manag	jement Planning BIL				
AFIS Grant No:	604B01	CFDA:	66.454	Grantor:	Water Quality Management Planning	
Periodic:	One-Time	Start Date:	10/01/2022	End Date:	9/30/2024	
Type of Grant:	Formula Funding	If Other, Explain:	Water Quality I	Management Pla	nning	
Fed. % or \$ Cap:	100%	Source of Match:				
AFIS fund number	where the grant is m	aintained:	EV20		ministrative costs	
Is this American F	ecovery and Reinves	tment Act money (Stimul	us)? No		permitted to be d using this	
Is this from 2020 f	ederal stimulus fundi	ng?	No	fed	eral money:	X
Description:		uding territories and the Di ons (RPCPOs), and Intersta) planning.				
	with Section 604(b) of point and non-point so of the passage of the known as the Bipartis substantially between states' planning effor the Infrastructure Inv Plan, EPA has devel (b) funds. The guidel	iscal Year 2022: It is antici of the Clean Water Act. Gra source water pollution and t e Infrastructure Investment san Infrastructure Law (BIL n fiscal years 2022 - 2026. ts over the five years. Con- estment and Jobs Act (Nov oped new interim implemen- ines establish funding prior e considerations into states	int funds are used to develop water and Jobs Act of 2), states Section The IIJA will infus sistent with Exect vember 15, 2021) ntation guidelines ities that promote	d to determine th quality managem 2021 (IIJA, Public 604(b) allotments se approximately utive Order 1405 and the EPA FY for the award ar the integration of	e nature and extent of ent plans. As the resu Law 117-58), also s will increase \$127,000,000 into 2, Implementation of 22 – 26 EPA Strategic d administration of 60 of climate, equity, and	:
Performance Meas	sure: Substantial adh	erence to grant Work Plan				

 FY 2022
 FY 2023
 FY 2024
 FY 2025

 100%
 100%
 100%

 Performance Measure Description:
 100%
 100%

Substantial adherence to grant Work Plan.

Title:	Water Quality Manage	ement Planning BIL				
AFIS Grant No:	604BB1	CFDA:	66.454	Grantor:	Water Quality Management Planning	
Periodic:	One-Time	Start Date:	10/01/2022	End Date:	9/30/2024	
Type of Grant:	Formula Funding	If Other, Explain:	604BB1 - 604(Planning SFY2		uality Management	
Fed. % or \$ Cap:	100%	Source of Match:				
AFIS fund number	r where the grant is mai	intained:	EV2		ministrative costs	
Is this American F	Recovery and Reinvestr	nent Act money (Stimul	us)? No		permitted to be d using this	
Is this from 2020 f	ederal stimulus funding	g?	No	fed	eral money:	X
Description:	Planning Organization management (WQM) (Funding Priorities - Fis with Section 604(b) of point and non-point so of the passage of the I known as the Bipartisa substantially between states' planning efforts the Infrastructure Inve Plan, EPA has develop (b) funds. The guidelin	ding territories and the Di s (RPCPOs), and Intersta olanning. scal Year 2022: It is anticij the Clean Water Act. Gra burce water pollution and t Infrastructure Investment an Infrastructure Law (BIL fiscal years 2022 - 2026. s over the five years. Cons stment and Jobs Act (Nov ped new interim implement tes establish funding prior considerations into states	te Organizations oated that funds nt funds are use o develop water and Jobs Act of 2), states Section The IIJA will infu sistent with Exec rember 15, 2021 ntation guidelines ities that promote	will be allotted by d to determine the quality managem 2021 (IIJA, Public 604(b) allotments se approximately utive Order 1405) and the EPA FY s for the award ar e the integration of	out water quality state in accordance e nature and extent of nent plans. As the result c Law 117-58), also s will increase \$127,000,000 into 2, Implementation of 22 – 26 EPA Strategic nd administration of 604 of climate, equity, and	

 FY 2022
 FY 2023
 FY 2024
 FY 2025

 100%
 100%
 100%

Performance Measure Description:

Substantial adherence to grant Work Plan.

Agency: E	VA Department	of Environmental Qua	ality			
Title:	Arizona Orphaned V	Vell site Plugging, Remedi	ation, and Rest	oration		
AFIS Grant No:	OGAS01	CFDA:	15.018	Grantor:	Energy Community Revitalization Program (ECRP)	
Periodic:	One-Time	Start Date:	10/01/2022	End Date:	12/31/2025	
Type of Grant:	Competitive Funding	If Other, Explain:	Arizona Orp and Restora		ugging, Remediation,	
Fed. % or \$ Cap:	100%	Source of Match:				
AFIS fund numbe	er where the grant is m	aintained:	E		Iministrative costs	
Is this American	Recovery and Reinves	tment Act money (Stimu	ilus)? N		e permitted to be id using this	
Is this from 2020	federal stimulus fundi	ng?	Ν	o	deral money:	X
Description:		Infrastructure Investment a gas wells on State, priva				
Performance Mea	asure: Substantial adl	nerence to grant Work Pla	n.			
FY 2022	FY 2023	FY 2024 FY 2	025			
	- 100%	ы́ 100%	100%			
Performance Mea	asure Description:					
Substanti	ial adherence to grant W	/ork Plan.				

Agency: E	VA Departmen	t of Environmental Quali	ity				
Title:	State Response Gr	ant - BIL					
AFIS Grant No:	SRG0B1	CFDA:	66.817	Grar	ntor:	State and Tribal Response Program Grants	
Periodic:	One-Time	Start Date:	10/01/202	2 End	Date:	9/30/2023	
Type of Grant:	Formula Funding	If Other, Explain:	State Res	ponse Progra	am - BIL		
Fed. % or \$ Cap:	100%	Source of Match:					
AFIS fund numbe	r where the grant is r	naintained:		EV2000		ninistrative costs	
Is this American F	Recovery and Reinve	stment Act money (Stimulu	ıs)?	No		permitted to be d using this	
Is this from 2020	federal stimulus fund	ling?		No	fed	eral money:	Χ
Description:	The primary objecti	ves of EPA's CERCLA Section	on 128(a) S	tate and Triba	al Respor	nse Program grants are	

The primary objectives of EPA's CERCLA Section 128(a) State and Tribal Response Program grants are escription: to provide financial support to States, US Territories, and Tribal Nations to (1) establish or enhance the four statutory elements of an effective state or Tribal response program, as specified in CERCLA Section 128(a)(2), (2) maintain and update, at least annually, a public record of sites, pursuant to CERCLA § 128 (b), that includes the name and location of sites at which response actions have been completed during the previous year and the name and location of sites at which response actions are planned to be addressed in the next year, and (3) conduct a limited number of brownfield site assessments or cleanups that will help establish or enhance the state or Tribal Nation's response program. In addition, the CERCLA Section 128(a) grant program provides technical assistance funding for training and research to small communities, Indian tribes, rural communities, and disadvantaged areas as defined in CERCLA Section 128(a)(1)(B)(III)(iv). In FY 2023, funding will be prioritized as follows: (1) Funding for program development activities to establish or enhance the four elements of a state or Tribal response program and to enable states and Tribes to comply with the public record requirement in Section 128(b)(1)(C), including activities related to institutional controls. (States and tribes that have established one or more of the four elements will not be prejudiced in funding distributions if their work plan includes activities that enhance the four elements. States with Voluntary Cleanup Program Memorandum of Agreement will not be prejudiced in funding distributions if their work plan does not include tasks related to establishing or enhancing the four elements.) (2) Funding for program development activities to enhance the response program or the cleanup capacity of a state or Tribal response program. (3) Funding for site-specific activities at eligible brownfields sites. (4) Funding for environmental insurance mechanisms. (5) Funding to capitalize brownfields cleanup RLFs. In addition, pursuant to Section 128(a)(1)(B)(ii)(III), the program will allocate up to \$1.5 M of CERCLA 104(k) funding for technical assistance grants to small communities, Indian tribes, rural areas, or disadvantaged areas to carry out activities described in Section 9604(k)(7)(A). The maximum amount per technical assistance grant is \$20,000.

 Performance Measure:
 Substantial adherence to grant Work Plan.

 FY 2022
 FY 2023
 FY 2024
 FY 2025

 100%
 100%
 100%

 Performance Measure Description:
 Substantial adherence to grant Work Plan.

Agency: E	VA Department o	f Environmental Qua	lity		
Title:	PM2.5 Monitoring Netw	vork Grant			
AFIS Grant No:	PM2501	CFDA:	66.034	Grantor:	Surveys, Studies, Research, Investigations, Demonstrations, and Special Purpose Activities Relating to the Clean Air Act
Periodic:	On-Going	Start Date:	4/01/2023	End Date:	3/31/2024
Type of Grant:	Competitive Funding	If Other, Explain:	PM2.5 Monitorir	ng Network	
Fed. % or \$ Cap:		Source of Match:			
AFIS fund numbe	r where the grant is mai	ntained:	EV200		Administrative costs
Is this American F	Recovery and Reinvestm	nent Act money (Stimul	us)? No		are permitted to be paid using this
Is this from 2020	federal stimulus funding	?	No	1	federal money: X

Description: Funding Priorities - Fiscal Year 2022: (1) Global Green Freight Supply Chain Demonstration program provides technical support, management and oversight in implementing outreach, analysis and capacity building for international green freight programs. The goal is to aid nations seeking to develop sustainable freight transport and increase efficiencies to reduce greenhouse gases and black carbon. (2) The NATTS program will continue to operate and maintain the national air toxics trends stations. The program also includes four supplemental program components: quality assurance, methods and instrumentation, sample and equipment shipping and handling, and data analyses using all available ambient air quality data for toxics with special emphasis on observations from the NATTS and community-scale monitoring programs. A community-scale ambient air toxics competition was conducted in FY2020 with award dates that were completed in FY2021. (3) The Climate Change Division supports the Atmospheric Protection Program by developing and delivering data, analysis, and technical information to industries, states, communities and tribes to identify technologies and strategies to meet Clean Air Act obligations and other statutory requirements. This includes a range of activities such as managing the annual data reporting, verification and publication of greenhouse gas (GHG) data and compiling the "Inventory of U.S. Greenhouse Gas Emissions and Sinks;" implementing partnership programs targeting non-CO2 GHGs; developing analysis and support related to GHG emissions, technologies, economics, science, and policy across key sectors; applying the latest GHG emissions impacts and science information in policy contexts; conducting comprehensive economic analysis of GHG and energy policies; advancing understanding of the key mitigation technologies; general policy and analysis; and coordinating communication. (4) The Climate Protection Partnerships Division supports the Atmospheric Protection Program by developing and implementing partnership programs which are designed to capitalize on the cost-effective opportunities consumers, businesses, state and local governments have to invest in technologies, policies, and practices that reduce emissions of greenhouse gases and other air pollutants. CPPD programs work by overcoming widely-acknowledged market barriers, providing objective and rigorous information, tools, and resources, and motivating and recognizing leading action. These programs include ENERGY STAR - the government-backed symbol for energy efficiency - which provides simple, credible, and unbiased information that consumers and businesses rely on to make well-informed decisions that help them reduce energy use and save money while protecting the environment. (5) Fine Particle (PM2.5) Monitoring. The PM2.5 monitoring network includes three well-established components: the network of filter-based monitors used for comparison to the National Ambient Air Quality Standards (NAAQS); continuous mass monitors used primarily for public reporting of the Air Quality Index, but also for comparison to the NAAQS when continuous FEM monitors are employed; and speciation samplers operated as part of the Chemical Speciation Network (CSN) program that are used to characterize the chemical composition that makes up fine particulate matter. The CSN includes the Speciation Trends Network and supplemental speciation sites. (6) National Internet-based On-Board Diagnostics (OBD) Information Exchange-National OBD Clearinghouse. The Transportation and Climate Division (TCD) supports an information clearinghouse which provides state vehicle emission inspection and maintenance (I/M) programs with technical information needed to successfully implement onboard diagnostic (OBD) testing. (7) Indoor Environments: state and local asthma program capacity building to secure sustainable financing for home-based environmental interventions for low income and minority communities; education and outreach to the public, and technical assistance to states and tribes, to foster radon testing and schools: tochnical support to

Agency:	EVA	Departmer	nt of Environme	ental Quality
	(sc pro des Env in t and	hools) buildings mote the adopti sign and perform /ironment (SPR ransportation, g administer a co versity of Michig	, with a focus on lo on of clean cookin nance standards. (ITE) Grant provide reenhouse gas en omprehensive edu	uction policies and programs for residential and commercial ow income communities; support to the household energy sector to ng and heating technologies and implementation of cookstove (8)Student Program for Research In Transportation and the es opportunities for senior-level undergraduate students to engage nissions, and environmental policy research, MIDAS will develop ucational program during the 2020-2021 academic year at the at will satisfy all three requested components as requested by the
Performanc	e Measure:	Substantial ad	dherence to grant	Work Plan.
FY	2022	FY 2023	FY 2024	FY 2025

-	-	100%	100%

Performance Measure Description:

Substantial adherence to grant Work Plan.

Title:	State Programs for Con	trol of Coal Combustion	Residuals					
AFIS Grant No:	CCRP01	CFDA:	66.820	Grantor:	STATE PROGRAMS FOR CONTROL OF COAL COMBUSTION RESIDUALS			
Periodic:	One-Time	Start Date:	7/01/2023	End Date:	6/30/2024			
Type of Grant:	Competitive Funding	Competitive Funding If Other, Explain: The intended beneficiaries is the state of Arizona No subawards are included in this assistance agreement.						
Fed. % or \$ Cap:	100%	Source of Match:						
AFIS fund numbe	r where the grant is main	tained:	EV2		Iministrative costs			
Is this American F	Recovery and Reinvestme	ent Act money (Stimul	us)? No		e permitted to be id using this			
Is this from 2020 f	ederal stimulus funding	?	No	fe	deral money: X			
Description:	The overall goal of the (implementation of state	programs for the contro	l of Coal Combu	stion Residuals (CCR) established under			
Description.	section 4005 (d) of the S Consistent with Congres 3011 of the Solid Waste	ssional direction, funding	g for the CCR Gr	ant program is n				
- -	Consistent with Congres 3011 of the Solid Waste	ssional direction, funding	g for the CCR Gr 6931).	ant program is n				
Performance Mea	Consistent with Congres 3011 of the Solid Waste sure: Substantial adhere	ssional direction, fundin Disposal Act (42 U.S.C	g for the CCR Gr 6931).	ant program is n				

	VA Department of	Environmental Qual	ity			
Title:	Clean Air Act (CAA) IRA					
AFIS Grant No:	CAA0R1	CFDA:	66.034	Grantor:	Surveys, Studies, Research, Investigations, Demonstrations, and Special Purpose Activities Relating to the Clean Air Act	
Periodic:	One-Time	Start Date:	7/01/2023	End Date:	6/30/2026	
Type of Grant:	Competitive Funding	If Other, Explain:			ns - Demonstrations Relating to the Clean	
Fed. % or \$ Cap:	100%	Source of Match:				
	where the grant is maint		EV2		ministrative costs e permitted to be	
Is this American R	Recovery and Reinvestme	ent Act money (Stimuli	us)? No		id using this leral money:	X
Is this from 2020 f	ederal stimulus funding?	•	No	Ieu	iorar money.	^
	program also includes for instrumentation, sample ambient air quality data a community-scale monito conducted in FY2020 wi Division supports the Atr technical information to i to meet Clean Air Act ob such as managing the ai and compiling the "Inven programs targeting non- technologies, economics	and equipment shipping for toxics with special er ring programs. A comm th award dates that wer mospheric Protection Pr industries, states, comm pligations and other state nnual data reporting, ve ntory of U.S. Greenhous	g and handling, a mphasis on obse nunity-scale amb e completed in F ogram by develo nunities and tribe utory requiremen rification and pul e Gas Emissions	and data analyse rvations from the ient air toxics co Y2021. (3) The opping and deliver s to identify tech its. This includes blication of greer s and Sinks;" imp	s using all available NATTS and mpetition was Climate Change ing data, analysis, and nologies and strategies a range of activities house gas (GHG) data	

Clearinghouse. The Transportation and Climate Division (TCD) supports an information clearinghouse which provides state vehicle emission inspection and maintenance (I/M) programs with technical information needed to successfully implement onboard diagnostic (OBD) testing. (7) Indoor Environments: state and local asthma program capacity building to secure sustainable financing for home-based environmental interventions for low income and minority communities: education and

Agency: EVA Department of Environmental Quality

outreach to the public, and technical assistance to states and tribes, to foster radon testing and mitigation in homes and schools; technical support to state IAQ programs, and communities, to foster adoption and spread of IAQ risk reduction policies and programs for residential and commercial (schools) buildings, with a focus on low income communities; support to the household energy sector to promote the adoption of clean cooking and heating technologies and implementation of cookstove design and performance standards. (8)Student Program for Research In Transportation and the Environment (SPRITE) Grant provides opportunities for senior-level undergraduate students to engage in transportation, greenhouse gas emissions, and environmental policy research, MIDAS will develop and administer a comprehensive educational program during the 2020-2021 academic year at the University of Michigan, Ann Arbor that will satisfy all three requested components as requested by the EPA.

Performance Measure:	Substantial adherence to grant Work Plan.

FY 2022	FY 2023	F	Y 2024	FY 2025	
	-	-	100%		100%

Performance Measure Description:

Substantial adherence to grant Work Plan.

Agency: E\	A Department of	Environmental Qual	ity						
Title:	Water Pollution Control	State, Interstate, and Tr	ibal Program Su	oport - FFY 2022					
AFIS Grant No:	106M02	CFDA:	66.419	Grantor:	Water Pollution Control State, Interstate, and Tribal Program Support				
Periodic:	On-Going	Start Date:	7/01/2023	End Date:	6/30/2024				
Type of Grant:	Formula Funding	If Other, Explain:	Water Pollution Program Supp		nterstate, and Tribal				
Fed. % or \$ Cap:	100%	Source of Match:							
AFIS fund number	EV2		Administrative costs are permitted to be paid using this						
Is this American Recovery and Reinvestment Act money (Stimulus					us)? No				
Is this from 2020 fe	ederal stimulus funding	?	No		leral money:	X			
Section 518(e), and interstate agencies in establishing and maintaining adequate measures for prevention and control of surface and ground water pollution from both point and nonpoint sources. Funding Priority - Fiscal year 2022: States and Tribes will continue to focus on fulfilling their basic responsibilities under the CWA Section 106 funded programs. State priority efforts will include: (1) implementing monitoring strategies and the statistically-valid surveys to determine water quality status and trends; (2) fostering a watershed approach, including total maximum daily loads (TMDLs) and watershed plans designed to meet water quality standards; (3) implementing National Pollutant Discharge Elimination System (NPDES) permitting programs; and 4) States and Tribes will continue adopting updated water quality standards that support designated uses and completing triennial reviews on time. States NPDES Programs will continue to: (1) ensure the integrity of the program; (2) achieve and measure environmental results; and (3) incorporate efficiencies in permitting program operations. States will also conduct source water protection actions to protect both ground water and surface waters used for drinking water. Tribes will continue to conduct watershed assessments and will maintain and improve their capacity to implement water quality programs through monitoring, assessments, planning, data management and standards development.									
Deufeure Mass	Cubatantial adhan			-					
Performance Meas		ence to grant Work Plan.							
FY 2022	FY 2023	FY 2024 FY 20							
Performance Meas	ure Description:	100%	100%						

Substantial adherence to grant Work Plan.

Agency: E	VA Department	of Environmental Qua	lity			
Title:	128a State Response	Grant				
AFIS Grant No:	SRG001	CFDA:	66.817	Grantor:	State and Tribal Response Program Grants	
Periodic:	On-Going	Start Date:	7/01/2023	End Date:	6/30/2024	
Type of Grant:	Formula Funding	If Other, Explain:	the Brownfield Voluntary Red Voluntary Pro Use Restriction vital towards I clean ups thro and helping the was establish properties that LUST, CERC	ds program and p mediation Program ogram and Declar ons (DEUR- deed how the State of / ough developing p ne community. The ed to help those of at do not fit in any LA, DOD, State S Arizona Aquifer P	ant program includes artial support of the m. Development of the ation of Environmental notice) program is Arizona responds to policies, training staff he Voluntary program with contaminated other categories (i.e. Superfund-WQARF, rotection, Hazardous	
Fed. % or \$ Cap:	100%	Source of Match:				
AFIS fund number	r where the grant is ma	intained:	EV2		Iministrative costs	
Is this American F	Recovery and Reinvest	ment Act money (Stimul	us)? No		e permitted to be id using this	
Is this from 2020 f	ederal stimulus fundin	ıg?	No	feo	deral money:	Х
Description:	to provide financial su four statutory elemen 128(a)(2), (2) maintai (b), that includes the the previous year and addressed in the next that will help establish CERCLA Section 128 to small communities Section 128(a)(1)(B)(development activities and to enable states a including activities rel of the four elements w enhance the four elem be prejudiced in fundi enhancing the four el program or the cleand activities at eligible br to capitalize brownfie will allocate up to \$1.3 communities, Indian t	es of EPA's CERCLA Section upport to States, US Territor ts of an effective state or T n and update, at least ann name and location of sites the name and location of tyear, and (3) conduct a lin or enhance the state or T 8(a) grant program provide , Indian tribes, rural comm III)(iv). In FY 2023, funding s to establish or enhance the and Tribes to comply with ated to institutional contro will not be prejudiced in fur nents. States with Volunta ing distributions if their wo ements.) (2) Funding for p up capacity of a state or The cownfields sites. (4) Fundir lds cleanup RLFs. In addit 5 M of CERCLA 104(k) fur ribes, rural areas, or disact). The maximum amount p	pries, and Tribal Tribal response p ually, a public re- at which respon- sites at which re- mited number of Tribal Nation's re- s technical assis unities, and disa g will be prioritiz the four element the public record ls. (States and tri- nding distribution ry Cleanup Prog rk plan does not rogram develop ibal response point for environme ion, pursuant to nding for technic lvantaged areas	Nations to (1) es program, as spec ecord of sites, pur hise actions have esponse actions a f brownfield site a esponse program. stance funding for advantaged areas red as follows: (1) is of a state or Tri d requirement in S ribes that have es is fi their work pla gram Memorandu include tasks rela- ment activities to rogram. (3) Fundi- ental insurance ma Section 128(a)(1 al assistance gra- to carry out activ	tablish or enhance the ified in CERCLA Section suant to CERCLA § 128 been completed during are planned to be ssessments or cleanups In addition, the training and research as defined in CERCLA Funding for program bal response program Section 128(b)(1)(C), stablished one or more an includes activities that m of Agreement will not ated to establishing or enhance the response ng for site-specific echanisms. (5) Funding)(B)(ii)(III), the program nts to small ities described in	

Performance Measure:	Substantial	adherence to gr	ant Work Plan.	
FY 2022	FY 2023	FY 2024	FY 2025	
-		-	100%	100%
Performance Measure	Description:			
Substantial adh	erence to grar	nt Work Plan.		

Agency: E	VA Department of	Environmental Q	uality			
Title:	Surveys, Studies, Resea the Clean Air Act	arch, Investigations,	Demonstrations, and	l Special Purpos	se Activities Relating to	
AFIS Grant No:	NATTS	CFDA:	66.034	Grantor:	Surveys, Studies, Research, Investigations, Demonstrations, and Special Purpose Activities Relating to the Clean Air Act	
Periodic:	On-Going	Start Date:	7/01/2017	End Date:	6/30/2022	
Type of Grant:	Competitive Funding	If Other, Explain	:			
Fed. % or \$ Cap:	100%	Source of Match	1:			
AFIS fund number	where the grant is main	tained:	EV20		Iministrative costs	
s this American R	ecovery and Reinvestme	ent Act money (Stin	nulus)? No	ра	e permitted to be id using this	
Is this from 2020 f	ederal stimulus funding?	?	No	fee	deral money:	Χ
	sustainable freight trans The NATTS program wi program also includes for instrumentation, sample ambient air quality data community-scale monito conducted in FY2020 wi Division supports the At technical information to to meet Clean Air Act of such as managing the a and compiling the "Inver programs targeting non- technologies, economic impacts and science info GHG and energy policie and analysis; and coord supports the Atmospher which are designed to c local governments have greenhouse gases and market barriers, providir recognizing leading acti- for energy efficiency - w businesses rely on to m while protecting the env includes three well-estal the National Ambient Ai public reporting of the A monitors are employed; (CSN) program that are matter. The CSN include National Internet-based Clearinghouse. The Tra which provides state vel	Il continue to operate bur supplemental pro- and equipment ship for toxics with specia oring programs. A co- ith award dates that mospheric Protection industries, states, co- oligations and other s- innual data reporting notory of U.S. Greenh -CO2 GHGs; develop s, science, and polic ormation in policy co- ormation in policy co- ormation in policy co- es; advancing unders- inating communicati- ric Protection Progra- apitalize on the cost- to invest in technolo- other air pollutants. On g objective and rigo on. These programs hich provides simple ake well-informed de- ironment. (5) Fine Pa- blished components: r Quality Standards (ir Quality Index, but and speciation samp used to characterize es the Speciation Tre- On-Board Diagnosti	e and maintain the na ogram components: of ping and handling, a al emphasis on obser ommunity-scale ambi were completed in F n Program by develop ommunities and tribes statutory requirement , verification and pub ouse Gas Emissions oing analysis and sup y across key sectors; ntexts; conducting co tanding of the key m on. (4) The Climate F m by developing and effective opportunitie ogies, policies, and pr CPPD programs work rous information, tool include ENERGY ST e, credible, and unbia- ections that help the article (PM2.5) Monito the network of filter- (NAAQS); continuous also for comparison t olers operated as par e the chemical compo- ends Network and su cs (OBD) Information	ational air toxics quality assurance and data analyse rvations from the ent air toxics cor Y2021. (3) The ping and deliver is to identify tech is. This includes plication of greer and Sinks;" impoport related to poport related to comprehensive e itigation technol Protection Partne implementing p es consumers, b ractices that red k by overcoming ls, and resource TAR - the govern sed information m reduce energy oring. The PM2 based monitors is mass monitors to the NAAQS w rt of the Chemic position that make pplemental spe n Exchange-Nat upports an infor	trends stations. The e, methods and s using all available e NATTS and impetition was Climate Change ing data, analysis, and inologies and strategies a range of activities shouse gas (GHG) data olementing partnership GHG emissions, test GHG emissions conomic analysis of ogies; general policy erships Division partnership programs ousinesses, state and uce emissions of widely-acknowledged es, and motivating and imment-backed symbol that consumers and y use and save money .5 monitoring network used for comparison to used primarily for then continuous FEM al Speciation Network es up fine particulate ciation sites. (6) ional OBD	

Agency:	EVA	Department of Environmental Quality
	adop (scho prom desig Envi in tra and	jation in homes and schools; technical support to state IAQ programs, and communities, to foster otion and spread of IAQ risk reduction policies and programs for residential and commercial ools) buildings, with a focus on low income communities; support to the household energy sector to note the adoption of clean cooking and heating technologies and implementation of cookstove gn and performance standards. (8)Student Program for Research In Transportation and the ronment (SPRITE) Grant provides opportunities for senior-level undergraduate students to engage ansportation, greenhouse gas emissions, and environmental policy research, MIDAS will develop administer a comprehensive educational program during the 2020-2021 academic year at the rersity of Michigan, Ann Arbor that will satisfy all three requested components as requested by the

FY 2022	FY 2023	3	FY 2024		FY 2025
	-	100%		-	

Performance Measure Description:

Agency: E\	A Department of	Environmental Qua	ality		
Title:	Environmental Informati	on Exchange Network	Grant Program a	nd Related As	ssistance
AFIS Grant No:	NIEN-21	CFDA:	66.608	Grantor:	Environmental Information Exchange Network Grant Program and Related Assistance
Periodic:	One-Time	Start Date:	10/01/2021	End Date	e: 9/30/2024
Type of Grant:	Competitive Funding	If Other, Explain:			
Fed. % or \$ Cap:	100%	Source of Match:			
AFIS fund number	where the grant is main	tained:	EV2	2000	Administrative costs
Is this American R	ecovery and Reinvestme	ent Act money (Stimu	Ilus)? No		are permitted to be paid using this
Is this from 2020 f	ederal stimulus funding?)	No		federal money: X

Description: The National Environmental Information Exchange Network (EN) is an inter-governmental partnership to foster better environmental management and decision-making through increased access to timely and high quality environmental information. The EN, launched in 2002, uses a standards-based approach to facilitate environmental data sharing among EPA, states, tribes and territories. This framework allows organizations to exchange and share data over the Internet regardless of the specific information technology used. Its goals include expanding access to environmental data, personalizing the access experience through customized portals and re-engineering and streamlining regulatory information collection and reporting processes to achieve burden reduction and cost avoidance. Phase 1 of EN implementation focused on transforming the regulatory reporting processes of eight national data flows, by moving them from out-of-date reporting methods to standardized electronic reporting approaches based on EN data standards and technology. Phase 2, which was initiated in 2013, focuses on providing the data management and technology approaches needed by EPA and its co-regulators to collaboratively modernize and improve the implementation of environmental programs. This includes creating and using shared services, data publishing and EPA outbound services to increase access to EPA data, innovative collection, monitoring and analytical methods, and electronic reporting to states by the regulated community. The Exchange Network Grant Program provides funding for projects that develop the Network and enable timely, on-demand access to environmental data through innovative technologies, improved support systems, and expanded collaboration using shared tools and services. There are three funding areas for the FY 2022 EPA Exchange Network Grant Program: Funding Area 1: Increased Data Access and Innovative Business Processes. The opportunities under this funding area are designed to help agencies adopt innovative business processes and modernize the critical data services that power their systems and workflows. Funding Area 2: Eliminate paper submittals and expand e-reporting. The opportunities under this funding area are designed by EPA National Program Offices to help their stakeholders submit and share programmatic data for fourteen EPA programs. Funding Area 3: Augment the Information Management Capacity of EN Partners. The opportunities under this funding area are designed to enable applicants to build the IT and data management capacity necessary to effectively manage their environmental programs and to identify the most valuable ways for their programs to participate in the EN.



	•		-			
Title:	State Memorandum of	of Agreement Progra	m for the Reimburse	ment of Technical	Services	
AFIS Grant No:	DOD	CFDA:	12.113	Grantor:	State Memorandum of Agreement Program for the Reimbursement of Technical Services	
Periodic:	On-Going	Start Date:	7/01/2020	End Date:	6/30/2022	
Type of Grant:	Continuation Funding	If Other, Expl	ain:			
Fed. % or \$ Cap:	100%	Source of Ma	tch:			
AFIS fund number	where the grant is ma	aintained:	E		dministrative costs	
Is this American R	ecovery and Reinvest	ment Act money (S	itimulus)? No		e permitted to be iid using this	
Is this from 2020 fe	ederal stimulus fundir	ıg?	N	o fe	deral money:	X
Description:	To reimburse each S of Department of Def facilitate State and te foster relations betwe	ense Environmental rritory participation ir	Restoration Progran	activities. This plat activities at DoD hazardous		
Performance Meas	ure: Substantial adh	erence to grant work	plan			
FY 2022	FY 2023	FY 2024	FY 2025			
	- 100%	100%	100%			
Performance Meas	ure Description:					
	I adherence to grant wo					

Agency: E	A Department o	f Environmental Qua	lity			
Title:	Nonpoint Source Imple	ementation Grants				
AFIS Grant No:	NPS28	CFDA:	66.460	Grantor:	Nonpoint Source Implementation Grants	
Periodic:	On-Going	Start Date:	10/01/2017	End Date:	9/30/2022	
Type of Grant:	Formula Funding	If Other, Explain:				
Fed. % or \$ Cap:	60%	Source of Match:	WQARF			
AFIS fund number	where the grant is mai	intained:	EV2	.000 Ac	Iministrative costs	
Is this American R	ecovery and Reinvestr	nent Act money (Stimul	us)? No		e permitted to be iid using this	
Is this from 2020 f	ederal stimulus funding	g?	No		deral money:	X
Description:	Virgin Islands (hereina	District of Columbia, Amer Ifter referred to as States) proved Section 319 nonpo	, and qualified Ir	ndian Tribes and	intertribal consortia in	
	recipient's nonpoint so of watershed-based pl sources, which result i	al Year 2022: EPA's fundi ource management progra ans, focusing on watersh n improved water quality ate monitoring and planni	am plan, particula eds with water q in impaired wate	arly the developn uality impairmen rs. These waters	nent and implementation ts caused by nonpoint shed plans are a	

effective implementation actions using federal and other funding. Nonpoint source implementation projects include best management practice (BMP) installation for animal wastes, sediment, pesticide and fertilizer control, a variety of other structural and non-structural practices, watershed planning, monitoring, watershed coordinators, technology demonstration, and a variety of education/outreach programs, among others.

Performance Measure: Substantial adherence to grant work plan.

	FY 2022	FY 2023		FY 2024		FY 2025	
		-	100%		-		-
Perforn	nance Measure	Descriptio	n:				

Agency: E	VA Department	of Environmental Qual	lity		
Title:	State and Tribal Res	ponse Program Grants			
AFIS Grant No:	SRG	CFDA:	66.817	Grante	or: State and Tribal Response Program Grants
Periodic:	On-Going	Start Date:	7/01/2018	End D	ate: 6/30/2023
Type of Grant:	Formula Funding	If Other, Explain:			
Fed. % or \$ Cap:	100%	Source of Match:			
AFIS fund number	where the grant is m	aintained:	I	EV2000	Administrative costs
Is this American R	ecovery and Reinves	tment Act money (Stimulu	us)?	No	are permitted to be paid using this
Is this from 2020 f	ederal stimulus fundi	ng?	I	No	federal money:
Description:	The primary objective	es of EPA's CERCLA Section	on 128(a) St	ate and Tribal	Response Program grants are

The primary objectives of EPA's CERCLA Section 128(a) State and Tribal Response Program grants are to provide financial support to States, US Territories, and Tribal Nations to (1) establish or enhance the four statutory elements of an effective state or Tribal response program, as specified in CERCLA Section 128(a)(2), (2) maintain and update, at least annually, a public record of sites, pursuant to CERCLA § 128 (b), that includes the name and location of sites at which response actions have been completed during the previous year and the name and location of sites at which response actions are planned to be addressed in the next year, and (3) conduct a limited number of brownfield site assessments or cleanups that will help establish or enhance the state or Tribal Nation's response program. In addition, the CERCLA Section 128(a) grant program provides technical assistance funding for training and research to small communities, Indian tribes, rural communities, and disadvantaged areas as defined in CERCLA Section 128(a)(1)(B)(III)(iv). In FY 2023, funding will be prioritized as follows: (1) Funding for program development activities to establish or enhance the four elements of a state or Tribal response program and to enable states and Tribes to comply with the public record requirement in Section 128(b)(1)(C), including activities related to institutional controls. (States and tribes that have established one or more of the four elements will not be prejudiced in funding distributions if their work plan includes activities that enhance the four elements. States with Voluntary Cleanup Program Memorandum of Agreement will not be prejudiced in funding distributions if their work plan does not include tasks related to establishing or enhancing the four elements.) (2) Funding for program development activities to enhance the response program or the cleanup capacity of a state or Tribal response program. (3) Funding for site-specific activities at eligible brownfields sites. (4) Funding for environmental insurance mechanisms. (5) Funding to capitalize brownfields cleanup RLFs. In addition, pursuant to Section 128(a)(1)(B)(ii)(III), the program will allocate up to \$1.5 M of CERCLA 104(k) funding for technical assistance grants to small communities, Indian tribes, rural areas, or disadvantaged areas to carry out activities described in Section 9604(k)(7)(A). The maximum amount per technical assistance grant is \$20,000.

 Performance Measure:
 Substantial adherence to grant work plan

 FY 2022
 FY 2023
 FY 2024
 FY 2025

 100.0%

 Performance Measure Description:

Agency: EV		Environmental Qu	anty		
Title:	Superfund State, Politica	l Subdivision, and Inc	dian Tribe Site-Spe	ecific Cooperative	e Agreements
AFIS Grant No:	MSCA	CFDA:	66.802	Grantor:	Superfund State, Political Subdivision, and Indian Tribe Site- Specific Cooperative Agreements
Periodic:	On-Going	Start Date:	7/01/2020	End Date:	6/30/2024
Type of Grant:	Continuation Funding	If Other, Explain:			
Fed. % or \$ Cap:	100%	Source of Match:			
AFIS fund number	where the grant is maint	ained:	EV2		ministrative costs
Is this American Re	ecovery and Reinvestme	nt Act money (Stimu	ulus)? No	ра	e permitted to be id using this
Is this from 2020 fe	deral stimulus funding?		No	fec	deral money:
Description:	The goals of this assistant confirmed hazardous was on the National Priorities hazards to human health which mandates substant Funding Priorities - Fisca conduct non-time critical assessments, site inspect at potential or confirmed uncontrolled hazardous of implementation activities	ste sites; (2) undertal List (NPL) to clean u ; and (3) effectively ir tial and meaningful S Il Year 2022: Funding removal actions; (2) j ctions, remedial inves hazardous waste site vaste sites as listed o	ke response planni p the hazardous w mplement the statu tate involvement. g must be used at perform site chara- tigations, feasibility es; (3) conduct rem on the National Prio	ing and implement vaste sites that an itory requirement specific hazardoo cterization activit y studies, and rem nedial actions (i.e porities List (NPL);	ntation actions at sites re found to pose ts of CERCLA 121(f) us waste sites to: (1) ies such as preliminary medial design activities ., cleanup) at ; (4) support CERCLA

	FY 2022	FY 2023		FY 2024		FY 2025	
		-	100%		100%		100%
Perform	nance Measu	re Description	n:				

Agency: E	VA Department	of Environmental Qua	lity		
Title:	Nonpoint Source Im	plementation Grants			
AFIS Grant No:	NPS29	CFDA:	66.460	Grantor:	Nonpoint Source Implementation Grants
Periodic:	On-Going	Start Date:	10/01/2018	End Date:	9/30/2023
Type of Grant:	Formula Funding	If Other, Explain:			
Fed. % or \$ Cap:	60%	Source of Match:	Local/State Ma	tch (WQARF)	
AFIS fund number	where the grant is m	aintained:	EV20		ministrative costs
Is this American R	Recovery and Reinves	tment Act money (Stimul	us)? No		e permitted to be id using this
Is this from 2020 f	ederal stimulus fundi	ng?	No	fec	leral money: X
Description:	Virgin Islands (herei	District of Columbia, Amer nafter referred to as States pproved Section 319 nonp	, and qualified Ind	dian Tribes and i	intertribal consortia in
	recipient's nonpoint of watershed-based sources, which resu mechanism to coord effective implementa projects include bes fertilizer control, a va	scal Year 2022: EPA's fund source management progra plans, focusing on watersh it in improved water quality inate monitoring and plann ation actions using federal a t management practice (BM ariety of other structural and ed coordinators, technology	am plan, particular eds with water qu in impaired water ing on a watershe and other funding. IP) installation for I non-structural pr	rly the developm lality impairment s. These waters ed basis and will Nonpoint source animal wastes, ractices, watersh	ent and implementation s caused by nonpoint hed plans are a build a foundation for e implementation sediment, pesticide and hed planning,

Performance Measure: Substantial adherence to grant work plan.

programs, among others.

	FY 2022	FY 2023		FY 2024		FY 2025	
		-	100%		100%		100%
Perform	nance Measu	ure Description	n:				

Agency: E	VA Department of	f Environmental Qua	ality		
Title:	Environmental Information	tion Exchange Network	Grant Program ar	d Related As	ssistance
AFIS Grant No:	NIEN-19	CFDA:	66.608	Grantor:	Environmental Information Exchange Network Grant Program and Related Assistance
Periodic:	One-Time	Start Date:	10/01/2019	End Date	9/30/2022
Type of Grant:	Competitive Funding	If Other, Explain:			
Fed. % or \$ Cap:		Source of Match:			
AFIS fund numbe	r where the grant is main	ntained:	EV20	000	Administrative costs
Is this American F	Recovery and Reinvestm	ent Act money (Stimu	Ilus)? No		are permitted to be paid using this
Is this from 2020	federal stimulus funding	2	No		federal money: X

Description: The National Environmental Information Exchange Network (EN) is an inter-governmental partnership to foster better environmental management and decision-making through increased access to timely and high quality environmental information. The EN, launched in 2002, uses a standards-based approach to facilitate environmental data sharing among EPA, states, tribes and territories. This framework allows organizations to exchange and share data over the Internet regardless of the specific information technology used. Its goals include expanding access to environmental data, personalizing the access experience through customized portals and re-engineering and streamlining regulatory information collection and reporting processes to achieve burden reduction and cost avoidance. Phase 1 of EN implementation focused on transforming the regulatory reporting processes of eight national data flows, by moving them from out-of-date reporting methods to standardized electronic reporting approaches based on EN data standards and technology. Phase 2, which was initiated in 2013, focuses on providing the data management and technology approaches needed by EPA and its co-regulators to collaboratively modernize and improve the implementation of environmental programs. This includes creating and using shared services, data publishing and EPA outbound services to increase access to EPA data, innovative collection, monitoring and analytical methods, and electronic reporting to states by the regulated community. The Exchange Network Grant Program provides funding for projects that develop the Network and enable timely, on-demand access to environmental data through innovative technologies, improved support systems, and expanded collaboration using shared tools and services. There are three funding areas for the FY 2022 EPA Exchange Network Grant Program: Funding Area 1: Increased Data Access and Innovative Business Processes. The opportunities under this funding area are designed to help agencies adopt innovative business processes and modernize the critical data services that power their systems and workflows. Funding Area 2: Eliminate paper submittals and expand e-reporting. The opportunities under this funding area are designed by EPA National Program Offices to help their stakeholders submit and share programmatic data for fourteen EPA programs. Funding Area 3: Augment the Information Management Capacity of EN Partners. The opportunities under this funding area are designed to enable applicants to build the IT and data management capacity necessary to effectively manage their environmental programs and to identify the most valuable ways for their programs to participate in the EN.

Performance Measure: Substantial Adherence to grant work plan

		FY 2022	FY 2023	FY 2024	FY 2025
--	--	---------	---------	---------	---------

Performance Measure Description:

Agency: E	VA Department of	Environmental C	uality				
Title:	Interagency Hazardous	Materials Public Sec	ctor Training a	nd Plan	ning Grants		
AFIS Grant No:	HMEP2	CFDA:	20.703		Grantor:	Interagency Hazardous Materials Public Sector Training and Planning Grants	
Periodic:	On-Going	Start Date:	9/30/201	9	End Date:	12/31/2022	
Type of Grant:	Competitive Funding	If Other, Explain	n:				
Fed. % or \$ Cap:	100%	Source of Matc	h:				
AFIS fund number	where the grant is main	tained:		EV200	00	Administrative costs	
Is this American R	ecovery and Reinvestme	ent Act money (Stir	mulus)?	No		are permitted to be paid using this	
	ederal stimulus funding?		,	No		federal money:	Χ
	-						
Description:	Hazardous Materials En tribal effectiveness to sa enhance implementatior (EPCRA); and encourag incorporating response t (HMIT): To facilitate a "t	fely and efficiently h of the Emergency ge a comprehensive to transportation sta	handle hazardo Planning and (approach to e ndards. Hazard	ous mate Commu mergen dous Ma	erials accide nity Right-to- cy planning a aterials Instru	Know Act of 1986 and training by uctor Training Grant	

employees in the proper handling of hazardous materials. Supplemental Public Sector Training Grants (SPST): to facilitate the training of instructors, thereby increasing the number of training instructors available to conduct hazardous materials responder training programs for individuals with statutory responsibility to respond to hazardous materials accidents and incidents. Assistance for Local Emergency Response Training Grant (ALERT): to promote hazmat response training for volunteer or remote emergency responders to respond to incidents or accidents involving the transportation of crude oil, ethanol and other flammable liquids by rail. Hazardous Materials Community Safety Grants (CS): to conduct national outreach and training programs to assist communities in preparing for and responding to accidents and incidents involving the transportation of hazardous materials, including Class 3 flammable liquids by rail; and train State and local personnel responsible for enforcing the safe

transportation of hazardous materials, including Class 3 flammable liquids.

Performance Measure: Substantial adherence to grant work plan

FY 2022	FY	2023	FY 2024	F	Y 2025	
	-	100%		-		-
aufaumanaa Maaay		in the second				

Performance Measure Description:

Title:	Leaking Underground	Storage Tank Trust Fund	Corrective Actio	n Program	
AFIS Grant No:	LUST	CFDA:	66.805	Grantor:	Leaking Underground Storage Tank Trust Fund Corrective Action Program
Periodic:	On-Going	Start Date:	7/01/2020	End Date:	6/30/2025
Type of Grant:	Formula Funding	If Other, Explain:			
Fed. % or \$ Cap:	90%	Source of Match:	EV3450		
AFIS fund number	where the grant is ma	intained:	EV2		ministrative costs
Is this American R	ecovery and Reinvest	ment Act money (Stimul	us)? No		e permitted to be d using this
Is this from 2020 f	ederal stimulus fundin	g?	No	fec	leral money: X
	To oversent state (in all	iding territories that are in	cluded in the def	inition of state in	
Description:		al corrective action progra			
Description:	Disposal Act) and trib tanks (USTs). Funding Priorities - Fis in making progress in the backlog of sites no appropriated funds wi	al corrective action progra scal Year 2022: Cooperat cleaning up petroleum lea ot yet cleaned up. In FY 20 Il be provided to states to o provide resources to sta	ms that address tive agreements aks by initiating a D22, at least 80 p carry out the LUS	releases from un to states and trib nd completing clu percent of LUST of ST corrective action	derground storage es to support activities eanups and reducing corrective action on program. The
	Disposal Act) and tributanks (USTs). Funding Priorities - Fisin making progress in the backlog of sites no appropriated funds wi priority in FY 2022 is the cleaning up the higher	al corrective action progra scal Year 2022: Cooperat cleaning up petroleum lea ot yet cleaned up. In FY 20 Il be provided to states to o provide resources to sta	ms that address tive agreements aks by initiating a D22, at least 80 p carry out the LUS	releases from un to states and trib nd completing clu percent of LUST of ST corrective action	derground storage es to support activities eanups and reducing corrective action on program. The
Description: Performance Meas FY 2022	Disposal Act) and tributanks (USTs). Funding Priorities - Fisin making progress in the backlog of sites no appropriated funds wi priority in FY 2022 is the cleaning up the higher	al corrective action progra scal Year 2022: Cooperat cleaning up petroleum lea of yet cleaned up. In FY 20 Il be provided to states to o provide resources to sta st priority sites.	ms that address tive agreements aks by initiating a 022, at least 80 p carry out the LUS ates to perform co	releases from un to states and trib nd completing clu percent of LUST of ST corrective action	derground storage es to support activities eanups and reducing corrective action on program. The

Agency: E	VA Department of	of Environmental Qua	lity			
Title:	Nonpoint Source Impl	ementation Grants				
AFIS Grant No:	NPS30	CFDA:	66.460	Grantor:	Nonpoint Source Implementation Grants	
Periodic:	On-Going	Start Date:	10/01/2019	End Date:	9/30/2024	
Type of Grant:	Formula Funding	If Other, Explain:				
Fed. % or \$ Cap:	60%	Source of Match:	WQARF			
AFIS fund number	r where the grant is ma	intained:	EV20		dministrative costs	
Is this American F	Recovery and Reinvest	nent Act money (Stimul	us)? No		re permitted to be aid using this	
Is this from 2020 f	federal stimulus fundin	g?	No	fe	ederal money:	X
Description:	Virgin Islands (hereina implementing EPA-ap Funding Priority - Fisc	District of Columbia, Amer after referred to as States) proved Section 319 nonpo al Year 2022: EPA's fund	n, and qualified Ind pint source manag ing priority is to av	lian Tribes and gement program vard grants that	d intertribal consortia in ms. at implement a grant	
	of watershed-based p sources, which result	ource management progra lans, focusing on watersh in improved water quality ate monitoring and planni	eds with water qu in impaired waters	ality impairmer s. These water	nts caused by nonpoint shed plans are a	n

effective implementation actions using federal and other funding. Nonpoint source implementation projects include best management practice (BMP) installation for animal wastes, sediment, pesticide and

fertilizer control, a variety of other structural and non-structural practices, watershed planning, monitoring, watershed coordinators, technology demonstration, and a variety of education/outreach

FY 2025

100%

Substantial adherence to grant work plan

FY 2023

Performance Measure: FY 2022

Performance Measure Description:

programs, among others.

100%

Substantial adherence to grant work plan

FY 2024

100%

	VA Department of	Environmental Qu	ality			
Title:	Surveys, Studies, Resea the Clean Air Act	arch, Investigations, D	emonstrations, and	Special Purpo	ose Activities Relating to	
AFIS Grant No:	PM2A5	CFDA:	66.034	Grantor:	Surveys, Studies, Research, Investigations, Demonstrations, and Special Purpose Activities Relating to the Clean Air Act	
Periodic:	On-Going	Start Date:	4/01/2020	End Date:	3/31/2022	
Type of Grant:	Competitive Funding	If Other, Explain:				
Fed. % or \$ Cap:	100%	Source of Match:				
	where the grant is main	tained:	EV20		dministrative costs	
ls this American F	Recovery and Reinvestme	ent Act money (Stim	ulus)? No	р	re permitted to be aid using this	
ls this from 2020 f	ederal stimulus funding?	,	No	fe	ederal money:	X
	The NATTS program will program also includes for instrumentation, sample ambient air quality data community-scale monitor conducted in FY2020 will Division supports the Att technical information to to meet Clean Air Act of	I continue to operate our supplemental prog and equipment shipp for toxics with special ring programs. A cor th award dates that w mospheric Protection industries, states, con bligations and other st nnual data reporting, ntory of U.S. Greenho CO2 GHGs; developi s, science, and policy prmation in policy con s; advancing understa inating communication ic Protection Program apitalize on the cost-e	and maintain the na ram components: q ing and handling, a emphasis on obser nmunity-scale ambi ere completed in F ^N Program by develop munities and tribes atutory requirement verification and pub use Gas Emissions ng analysis and sup across key sectors; texts; conducting co anding of the key m n. (4) The Climate F by developing and	ational air toxic quality assuran nd data analys vations from the ent air toxics of Y2021. (3) The ping and delive s to identify teo s. This include lication of gree and Sinks;" in oport related to applying the loop prehensive itigation technol Protection Part	ce, methods and ses using all available ne NATTS and competition was e Climate Change ering data, analysis, and chnologies and strategies es a range of activities enhouse gas (GHG) data aplementing partnership o GHG emissions, atest GHG emissions economic analysis of blogies; general policy merships Division partnership programs	

Agency:	EVA Department of Environmental Quality
	mitigation in homes and schools; technical support to state IAQ programs, and communities, to foster adoption and spread of IAQ risk reduction policies and programs for residential and commercial (schools) buildings, with a focus on low income communities; support to the household energy sector promote the adoption of clean cooking and heating technologies and implementation of cookstove design and performance standards. (8)Student Program for Research In Transportation and the Environment (SPRITE) Grant provides opportunities for senior-level undergraduate students to engag in transportation, greenhouse gas emissions, and environmental policy research, MIDAS will develop and administer a comprehensive educational program during the 2020-2021 academic year at the University of Michigan, Ann Arbor that will satisfy all three requested components as requested by the EPA.

FY 2022	FY 20)23	FY 2024	FY 2025
 	-	100%	100%	100%

Performance Measure Description:

Agency: E	VA Department of	of Environmental Qua	lity		
Title:	Underground Storage	Tank (UST) Prevention, I	Detection, and (Compliance Prog	gram
AFIS Grant No:	UST	CFDA:	66.804	Grantor:	Underground Storage Tank (UST) Prevention, Detection, and Compliance Program
Periodic:	On-Going	Start Date:	7/01/2020	End Date:	6/30/2025
Type of Grant:	Formula Funding	If Other, Explain:			
Fed. % or \$ Cap:	75%	Source of Match:	UST		
AFIS fund number	where the grant is ma	intained:	ΕV		Administrative costs
s this American R	ecovery and Reinvest	ment Act money (Stimul	us)? No		re permitted to be baid using this
s this from 2020 f	ederal stimulus fundin	g?	No	f	ederal money: X
Description:	only for tribes or inter- implement undergrou activities authorized b appropriations acts. I Section 2007 of the S their leak prevention a	ories, tribes or intertribal c tribal consortia) that meet nd storage tank (UST) pro by the Energy Policy Act (E Funding Priorities - Fiscal olid Waste and Disposal A and detection programs, a High priority tasks include	the requiremen grams and for l PAct) of 2005, Year 2022: As Act will support s well as the 20	its at 40 CFR 35. leak prevention, Public Law 105- sistance agreem core program US 005 Energy Polic	504 to develop and compliance, and other 276, and EPA's annual ents to states under ST activities, implement y Act (EPAct) leak

1) adopting and implementing EPA's recently-released regulatory revisions; 2) approving specific technologies to detect leaks from tank systems; 3) ensuring that tank owners and operators are complying with notification and other requirements; 4) ensuring equipment compatibility; 5) conducting UST inspections; 6) implementing operator training; 7) prohibiting delivery for non-complying facilities; 8) seeking state program approval to operate the UST program in lieu of the federal program; and 9) requiring secondary containment. Leaking underground storage tank (LUST) prevention assistance agreements to states, tribes, or intertribal consortia for activities authorized by EPAct will support states with inspections and other release prevention and compliance assurance activities for federally-

regulated UST systems, as well as for enforcement activities related to release prevention. A main cause of releases is the lack of proper operation and maintenance of UST systems, which is why the EPA published revised UST regulations in FY 2015 that address these and other important issues. These changes will require subsequent state adoption, applicable updates to state regulations, and updates to state program approval. For tribes, the LUST prevention assistance agreements will assist with all aspects of the tribal programs, e.g., inspection capacity. High priority tasks include providing financial assistance to tribes for: 1) inspecting UST facilities to complete the three-year inspection requirement; 2) developing inspection capacity for tribes; 3) enforcement activities related to release prevention; 4) development of leak prevention regulations and other program infrastructure; 5) helping tribes develop the capacity to administer UST programs, such as providing funding to support training for tribal staff and educating owners and operators in Indian country about UST requirements. These activities are geared toward bringing all UST systems into compliance with release detection and release prevention

requirements and minimizing future releases. Priority will be given to providing funds to enable the states to meet their responsibilities under Title XV, Subtitle B of the Energy Policy Act of 2005. States that have

entered into assistance agreements with EPA must have the authority to inspect and take other

compliance and related enforcement actions to prevent releases from USTs.

Performance Measure: Substantial adherence to grant work plan



Agency: E	VA Department o	f Environmental Qua	lity		
Title:	Nonpoint Source Imple	ementation Grants			
AFIS Grant No:	NPS31	CFDA:	66.460	Grantor:	Nonpoint Source Implementation Grants
Periodic:	On-Going	Start Date:	10/01/2020	End Date	9/25/2025
Type of Grant:	Formula Funding	If Other, Explain:			
Fed. % or \$ Cap:	60%	Source of Match:	WQARF		
AFIS fund number	where the grant is mai	intained:	E	V2000	Administrative costs
Is this American R	Recovery and Reinvestr	nent Act money (Stimul	us)? N	0	are permitted to be paid using this
Is this from 2020 f	ederal stimulus funding	g?	N	0	federal money: X
Description:	Virgin Islands (hereina	District of Columbia, Amer Ifter referred to as States) proved Section 319 nonpo	, and qualified	Indian Tribes a	nd intertribal consortia in
	recipient's nonpoint sc of watershed-based pl sources, which result i mechanism to coordin		im plan, partic eds with water in impaired wa ng on a water	ularly the develo quality impairm aters. These wat shed basis and	opment and implementation lents caused by nonpoint ershed plans are a will build a foundation for

projects include best management practice (BMP) installation for animal wastes, sediment, pesticide and

100%

fertilizer control, a variety of other structural and non-structural practices, watershed planning, monitoring, watershed coordinators, technology demonstration, and a variety of education/outreach

FY 2025

FY 2022

programs, among others.

Performance Measure: Substanstial Adherence to Grant Workplan.

100%

FY 2023

Substanstial Adherence to Grant Workplan.

-

Performance Measure Description:

FY 2024

100%

Agency: E	/A Department	of Environmental Q	uality		
Title:	Water Quality Mana	gement Planning			
AFIS Grant No:	604(b)22	CFDA:	66.454	Grantor:	Water Quality Management Planning
Periodic:	On-Going	Start Date:	7/01/2021	End Date:	6/30/2024
Type of Grant:	Formula Funding	If Other, Explain	:		
Fed. % or \$ Cap:	100	Source of Match			
AFIS fund number	where the grant is n	aintained:	EV2		ministrative costs
Is this American Recovery and Reinvestment Act money (Stimulus			nulus)? No	pai	permitted to be d using this
Is this from 2020 federal stimulus funding?			No	fed	eral money: X
	with Section 604(b) point and non-point of the passage of th known as the Bipart substantially betwee states' planning effo	Fiscal Year 2022: It is an of the Clean Water Act. of source water pollution an e Infrastructure Investme isan Infrastructure Law (en fiscal years 2022 - 202 rts over the five years. Co vestment and Jobs Act (I	Grant funds are use nd to develop water ent and Jobs Act of BIL), states Section 26. The IIJA will info consistent with Exec	ed to determine the quality managem 2021 (IIJA, Public 0604(b) allotments use approximately cutive Order 14052	e nature and extent of ent plans. As the result Law 117-58), also s will increase \$127,000,000 into 2, Implementation of
	(b) funds. The guide	loped new interim implei lines establish funding p e considerations into sta	riorities that promo	te the integration o	of climate, equity, and
Performance Meas	sure: Substanstial A	dherence to Grant Work	plan.		
FY 2022	FY 2023	FY 2024 FY	2025		
	- 100%	6 100%	100%		

Performance Measure Description:

Substanstial Adherence to Grant Workplan.

Agency: E	VA	Department of I	Environmental Q	uality				
Title:	Supe	rfund State, Politica	l Subdivision, and li	ndian Tribe Sit	e-Speci	fic Cooperative	e Agreements	
AFIS Grant No:	PASI		CFDA:	66.802		Grantor:	Superfund State, Political Subdivision, and Indian Tribe Site- Specific Cooperative Agreements	
Periodic:	One-	Time	Start Date:	7/01/202	1	End Date:	6/30/2024	
Type of Grant:	Com	petitive Funding	If Other, Explain	:				
Fed. % or \$ Cap:	100		Source of Match	n:				
AFIS fund number	where	the grant is maint	ained:		EV200		Iministrative costs	
Is this American R	ecover	y and Reinvestme	nt Act money (Stin	nulus)?	No	ра	e permitted to be id using this	
Is this from 2020 f	ederal	stimulus funding?			No	feo	deral money:	X
Description:	confi on th haza which Fund cond asses at po unco	e National Priorities rds to human health n mandates substan ing Priorities - Fisca uct non-time critical ssments, site inspec tential or confirmed ntrolled hazardous v	ste sites; (2) underta List (NPL) to clean ; and (3) effectively tial and meaningful I Year 2022: Fundi removal actions; (2 tions, remedial inve hazardous waste si vaste sites as listed	ake response up the hazard implement the State involver ng must be us) perform site estigations, fea tes; (3) condu- on the Nation	olanning ous was statuto nent. ed at sp characte sibility s ct remee al Priori	g and impleme ste sites that an ory requirement pecific hazardo erization activit studies, and re dial actions (i.e ties List (NPL)	ntation actions at sites re found to pose ts of CERCLA 121(f) us waste sites to: (1) ies such as preliminary medial design activities e., cleanup) at ; (4) support CERCLA	
		ementation activities tiations; (7) take enf					conduct settlement leanups.	
Performance Meas	sure:	Substanstial Adher	ence to Grant Work	plan.				

	FY 2022	FY 2023		FY 2024		FY 2025	
		-	100%		100%		100%
Perforn	n <mark>ance Measu</mark> l	re Description	า:				

Substanstial Adherence to Grant Workplan.

Agency: E	A Department of	Environmental Qua	lity		
Title:	Environmental Informati	on Exchange Network	Grant Program a	nd Related As	ssistance
AFIS Grant No:	NIEN-20	CFDA:	66.608	Grantor:	Environmental Information Exchange Network Grant Program and Related Assistance
Periodic:	One-Time	Start Date:	10/01/2020	End Date	12/30/2023
Type of Grant:	Competitive Funding	If Other, Explain:			
Fed. % or \$ Cap:	100%	Source of Match:			
AFIS fund number	where the grant is main	tained:	EV2	000	Administrative costs
Is this American R	ecovery and Reinvestme	ent Act money (Stimul	lus)? No		are permitted to be paid using this
Is this from 2020 f	ederal stimulus funding?		No		federal money: X

Description: The National Environmental Information Exchange Network (EN) is an inter-governmental partnership to foster better environmental management and decision-making through increased access to timely and high quality environmental information. The EN, launched in 2002, uses a standards-based approach to facilitate environmental data sharing among EPA, states, tribes and territories. This framework allows organizations to exchange and share data over the Internet regardless of the specific information technology used. Its goals include expanding access to environmental data, personalizing the access experience through customized portals and re-engineering and streamlining regulatory information collection and reporting processes to achieve burden reduction and cost avoidance. Phase 1 of EN implementation focused on transforming the regulatory reporting processes of eight national data flows, by moving them from out-of-date reporting methods to standardized electronic reporting approaches based on EN data standards and technology. Phase 2, which was initiated in 2013, focuses on providing the data management and technology approaches needed by EPA and its co-regulators to collaboratively modernize and improve the implementation of environmental programs. This includes creating and using shared services, data publishing and EPA outbound services to increase access to EPA data, innovative collection, monitoring and analytical methods, and electronic reporting to states by the regulated community. The Exchange Network Grant Program provides funding for projects that develop the Network and enable timely, on-demand access to environmental data through innovative technologies, improved support systems, and expanded collaboration using shared tools and services. There are three funding areas for the FY 2022 EPA Exchange Network Grant Program: Funding Area 1: Increased Data Access and Innovative Business Processes. The opportunities under this funding area are designed to help agencies adopt innovative business processes and modernize the critical data services that power their systems and workflows. Funding Area 2: Eliminate paper submittals and expand e-reporting. The opportunities under this funding area are designed by EPA National Program Offices to help their stakeholders submit and share programmatic data for fourteen EPA programs. Funding Area 3: Augment the Information Management Capacity of EN Partners. The opportunities under this funding area are designed to enable applicants to build the IT and data management capacity necessary to effectively manage their environmental programs and to identify the most valuable ways for their programs to participate in the EN.

Performance Measure: Substanstial Adherence to Grant Workplan.

FY 2022	FY 2023	FY 2024	FY 2025	
	-	100%	100%	100%
Performance Measur	e Description:			

Substanstial Adherence to Grant Workplan.

Title:	Performance Partnershi	p Grants				
AFIS Grant No:	PPG001	CFDA:	66.605	Grantor:	Performance Partnership Grants	
Periodic:	On-Going	Start Date:	7/01/2022	End Date:	6/30/2024	
Type of Grant:	Competitive Funding	If Other, Explain:				
Fed. % or \$ Cap:	67%	Source of Match:	WQFF,SDW	F,WQARF, VEI, H	W	
AFIS fund numbe	r where the grant is main	tained:	ΕV		ministrative costs	
Is this American F	Recovery and Reinvestme	ent Act money (Stimul	us)? No	pai	e permitted to be id using this	
Is this from 2020	federal stimulus funding?	?	No	fed	leral money:	X
Description:	Fostering EPA's partner outcomes. Performance Performance Partnershi based management sys Tribal Assistance Grants administrative transactic and support cross-medi- leveraging power of PPC do not include any fundi programs. For a current NEPPS. Funding Priori priority to flexibility and continue to focus on act (PPGs) which serve to: agencies through joint p	Partnership Grants (PF p System (NEPPS), wh tem. PPGs allow States s (STAG) into a single g on costs, provide flexibil a approaches and initiat Gs to focus strategically ng in addition to the fun list of grant programs e ties - Fiscal Year 2022: opportunities to work co nieving its goals for impl (1) strengthen partnersh	PGs) are the co ich aims to strees and Tribes to prant with a sing ity to direct reset tives. EPA's over on the joint pri- ding allocated to eligible for inclus EPA headquari llaboratively with ementing NEPI hips between E	rnerstone of the Na ngthen partnership combine eligible ca le budget. PPGs of burces toward envi erarching goal is to orities of EPA, Stat to the PPG-eligible sion in a PPG, plea ters and the Region th the States and T PS and Performany PA, the States, Tril	ational Environmental os and build a results- ategorical State and can reduce ronmental priorities, o optimize the tes, and Tribes. PPGs categorical STAG ase visit www.epa.gov/ nal offices will give Tribes. The Agency will ce Partnership Grants bes and interstate	

resources; (2) provide States, Tribes, and interstate agencies with flexibility to direct resources where they are needed to address environmental and public health priorities; (3) link program activities more effectively with environmental and public health goals and environmental outcomes; (4) foster implementation of innovative approaches such as pollution prevention, ecosystem management, and community-based environmental protection strategies; and (5) provide savings by streamlining administrative requirements.

Perform	ance Measure:	Substantial adhre	ence to work plan	
_	FY 2022	FY 2023	FY 2024	FY 2025
	-	100%	100%	100%
Perform	ance Measure D	escription:		
	Substantial adhe	rence to work plan	l.	

	VA Department of	Environmental Q	uality			
Title:	Surveys, Studies, Resea the Clean Air Act	arch, Investigations, I	Demonstrations, and	l Special Purpo	ose Activities Relating to	
AFIS Grant No:	ARPP01	CFDA:	66.034	Grantor:	Surveys, Studies, Research, Investigations, Demonstrations, and Special Purpose Activities Relating to the Clean Air Act	
Periodic:	One-Time	Start Date:	8/01/2022	End Date:	7/30/2024	
Type of Grant:	Competitive Funding	If Other, Explain	:			
Fed. % or \$ Cap:	100%	Source of Match				
AFIS fund number	where the grant is main	ained:	EV20		dministrative costs	
Is this American Recovery and Reinvestment Act money (Stimulus)?			nulus)? No	р	re permitted to be aid using this	X
s this from 2020 f	ederal stimulus funding?		No	fe	ederal money:	Χ
	The NATTS program will program also includes for instrumentation, sample ambient air quality data community-scale monito conducted in FY2020 wi Division supports the Atr	I continue to operate our supplemental pro and equipment ship for toxics with specia ring programs. A co th award dates that w mospheric Protection industries, states, co iligations and other s nnual data reporting, atory of U.S. Greenho CO2 GHGs; develop s, science, and policy prmation in policy cor	and maintain the na gram components: c ping and handling, a il emphasis on obser mmunity-scale ambi were completed in F ^N or Program by develop mmunities and tribes tatutory requirement verification and pub puse Gas Emissions ing analysis and sup across key sectors	ational air toxic quality assuran nd data analys vations from the ent air toxics of Y2021. (3) The ping and delive s to identify teo s. This include lication of gree and Sinks;" im port related to ; applying the li	ce, methods and es using all available ne NATTS and ompetition was Climate Change ering data, analysis, and hnologies and strategies s a range of activities enhouse gas (GHG) data plementing partnership GHG emissions,	

Agency:	EVA	Department of Environmental Quality
	add (scl pro des Env in tr and	igation in homes and schools; technical support to state IAQ programs, and communities, to foster option and spread of IAQ risk reduction policies and programs for residential and commercial hools) buildings, with a focus on low income communities; support to the household energy sector to mote the adoption of clean cooking and heating technologies and implementation of cookstove sign and performance standards. (8)Student Program for Research In Transportation and the vironment (SPRITE) Grant provides opportunities for senior-level undergraduate students to engage ransportation, greenhouse gas emissions, and environmental policy research, MIDAS will develop d administer a comprehensive educational program during the 2020-2021 academic year at the versity of Michigan, Ann Arbor that will satisfy all three requested components as requested by the A.

Performance Measure: Substantial adherence to work plan

	FY 2022	FY 2023		FY 2024		FY 2025	
		-	100%		100%		100%
Perform	nance Measi	ure Description	n:				

Agency: E	VA Department o	f Environmenta					
Title:	Superfund State, Politi	cal Subdivision, a	nd Indian Tribe Site	e-Specific Coop	erative	Agreements	
AFIS Grant No:	DOD01	CFDA:	12.113	Grante	or:	State Memorandum of Agreement Program for the Reimbursement of Technical Services	
Periodic:	On-Going	Start Date:	7/01/202	2 End D	ate:	6/30/2024	
Type of Grant:	Competitive Funding	If Other, Exp	lain:				
Fed. % or \$ Cap:	100%	Source of Ma	atch:				
AFIS fund number	where the grant is mai	ntained:		EV2000		ministrative costs	
Is this American R	ecovery and Reinvestn	nent Act money (Stimulus)?	No		are permitted to be paid using this	
Is this from 2020 f	ederal stimulus funding	l?		No	fed	eral money:	X
Description:	To reimburse each Sta of Department of Defer facilitate State and terr foster relations betwee	nse Environmenta itory participation	I Restoration Programine Restoration Programitic Restoration Programs in Restorati	am activities. Tup at DoD haza	This pro ardous	ogram seeks to	
Performance Meas	sure: Substantial adhe	rence to grant wor	k plan				
FY 2022	FY 2023	FY 2024	FY 2025				
Performance Meas	- 100% sure Description:	100%	100%				
Cubatantia	al adherence to grant wor	k nlan					

Title: AFIS Grant No: Periodic: Type of Grant: Fed. % or \$ Cap: AFIS fund number w	Water Pollution Contro 106M01 On-Going Formula Funding 100	CFDA: Start Date: If Other, Explain	66.419 7/01/2022	oport Grantor: End Date:	Water Pollution Control State, Interstate, and Tribal Program Support
Periodic: Type of Grant: Fed. % or \$ Cap: AFIS fund number v	On-Going Formula Funding 100	Start Date: If Other, Explain	7/01/2022		Control State, Interstate, and Tribal
Type of Grant: Fed. % or \$ Cap: AFIS fund number v	Formula Funding	If Other, Explain		End Data:	
Fed. % or \$ Cap: AFIS fund number v	100	· · · · ·		Enu Date.	6/30/2023
AFIS fund number v					
	where the grant is mai	Source of Match	:		
le this Amorican Po	where the grant is mai	intained:	EV20		ministrative costs
is this American Ne	covery and Reinvestn	nent Act money (Stim	nulus)? No		e permitted to be d using this
Is this from 2020 fee	deral stimulus funding	g?	No	fed	leral money: X
Description:	106 funded programs. statistically-valid surver approach, including to quality standards; (3) i programs; and 4) State designated uses and c ensure the integrity of	terstate agencies in es of surface and ground al year 2022: continue to focus on fi State priority efforts we eys to determine water tal maximum daily load mplementing National es and Tribes will conti completing triennial rev the program; (2) achie ng program operations ater and surface water its and will maintain an	tablishing and main d water pollution from ulfilling their basic re ill include: (1) impler quality status and tr ds (TMDLs) and wate Pollutant Discharge inue adopting update riews on time. States ve and measure env . States will also con s used for drinking w id improve their capa	taining adequate n both point and esponsibilities un- menting monitori ends; (2) fosterir ershed plans des Elimination Syst ed water quality s NPDES Progra vironmental resu nduct source wat vater. Tribes will acity to implemer	measures for nonpoint sources. der the CWA Section ng strategies and the ig a watershed signed to meet water tem (NPDES) permitting standards that support ms will continue to: (1) lts; and (3) incorporate er protection actions to continue to conduct nt water quality

-

- 100%

Performance Measure Description:

Agency: E\	A Department o	f Environmental Qual	ity				
Title:	Nonpoint Source Imple	ementation Grants					
AFIS Grant No:	NPS32	CFDA:	66.460	Granto	r:	Nonpoint Source Implementation Grants	
Periodic:	On-Going	Start Date:	10/01/2021	End Da	te:	9/30/2026	
Type of Grant:	Formula Funding	If Other, Explain:					
Fed. % or \$ Cap:	60%	Source of Match:	Local				
AFIS fund number	where the grant is mai	ntained:	E	/2000	Adı	ministrative costs	
s this American R	ecovery and Reinvestn	nent Act money (Stimul	us)? No	D		permitted to be d using this	
s this from 2020 f	ederal stimulus funding	g?	N	D	fed	eral money:	Χ
Description:	Virgin Islands (hereina	District of Columbia, Ameri fter referred to as States) proved Section 319 nonpo	, and qualified	Indian Tribes	and i	ntertribal consortia in	
	recipient's nonpoint so of watershed-based pl sources, which result i	al Year 2022: EPA's fundi urce management progra ans, focusing on watersho n improved water quality ate monitoring and planni	m plan, partic eds with water in impaired wa	ularly the deve quality impain ters. These w	elopm rments vatersh	ent and implementatior s caused by nonpoint ned plans are a	1

effective implementation actions using federal and other funding. Nonpoint source implementation projects include best management practice (BMP) installation for animal wastes, sediment, pesticide and fertilizer control, a variety of other structural and non-structural practices, watershed planning, monitoring, watershed coordinators, technology demonstration, and a variety of education/outreach programs, among others.

Performance Measure: Substantial adhrence to grant work plan

	FY 2022	FY 2023		FY 2024		FY 2025	
		-	100%		100%		100%
Perform	nance Measu	re Descriptio	n:				

Agency:	EVA	Departmen	t of Environme	ntal Quality				
Title:	ASL	I Hub & Spoke						
AFIS Grant No:	ASL	11	CFDA:	10).762	Grantor:	Solid Waste Management Grants	
Periodic:	One	-Time	Start Date	e: 10)/01/2021	End Date:	9/30/2023	
Type of Grant:	Pas	s-Through Fund	ling If Other, I	Explain:				
Fed. % or \$ Cap:	100	%	Source of	f Match:				
AFIS fund numb	er wher	e the grant is r	naintained:		EV20	000 A	Iministrative costs	
Is this American	Recove	ry and Reinve	stment Act mone	ey (Stimulus)?	No		e permitted to be id using this	
Is this from 2020	federal	stimulus fund	ing?		No	fe	deral money:	X
Description:			ate pollution of wa ities in rural areas		and improve	planning and m	anagement of solid	
Performance Me	asure:	Substantial ac	herence to grant	work plan				
FY 2022		FY 2023	FY 2024	FY 2025				
	-	100	%	-	-			
Performance Me	asure D	escription:						
Substant	tial adhe	rence to grant v	vork plan					

Agency Summary

Department of Environmental Quality

Karen Peters, Director

Phone: 602-771-6656

A.R.S. §49-101 et seq.

Mission:

To protect and enhance Arizona's public health and the environment.

Description:

Under the Environmental Quality Act of 1986, the Arizona Legislature established the Department of Environmental Quality (ADEQ) as the State's cabinet-level environmental regulatory agency to administer all Arizona environmental programs.

Agency Summary: (\$ Thousands)

Program	FY 2023 Actual	FY 2024 Estimate	FY 2025 Estimate
► Support	30,804.8	64,128.1	69,130.6
► Air Quality	43,337.6	56,847.9	62,462.0
 Waste Programs 	57,110.6	92,954.9	95,787.1
 Water Quality 	34,316.3	52,851.7	45,949.2
Agency Total:	165,569.3	266,782.6	273,328.9

Funding:

	FY 2023 Actual	FY 2024 Estimate	FY 2025 Estimate
General Fund	7,498.4	31,000.0	41,505.4
Other Appropriated Funds	75,237.8	101,571.8	122,612.7
Other Non-Appropriated Funds	82,833.1	134,210.8	109,210.8
Total Funding	165,569.3	266,782.6	273,328.9
FTE Positions	585.7	585.7	585.7

5 Year Plan

Issue 1 Systems of support are inadequate to hire and retain a highly qualified and engaged workforce.

Description: Leverage existing ADEQ and State workforce data to enhance hiring, training and career advancement.

Solutions:

Stand up systems of support for a safe and engaged work force.

Embed Occupational Health and Safety principles in all sections of the agency Design and deploy a talent optimization project:

- -Create unit manager development practice groups centered on belonging;
- -Launch Employee Engagement improvement initiatives and;
- Professional development.

Deploy Project Management career track.

Develop and deploy Community Engagement career track.

Issue 2 Addressing Sunset Audit Findings with additional resources.

Description: Secure sustainable program funding.

Solutions:

Establish long term Agency funding strategy.

Obtain statutory authority necessary to establish or increase solid waste fees Complete evaluation for viability of self funded model. Establish and implement strategy to achieve 5 year fund health.

- **Issue 3** Current community engagement levels are insufficient to achieve ADEQs vision.
- **Description:** Enhance existing tools to provide Arizonans with both increased access to information and more ways to engage in ADEQ decisions and actions.

Solutions:

Develop and implement an enhanced community engagement strategy.

Develop and publish a diverse community engagement plan. Train/communicate the engagement plan to the Agency. Deploy/pilot the engagement plan in the form of a pilot event. Reinstate volunteer programs and outreach on air quality.

Issue 4 Many Arizona waters are not meeting federal standards and are threatened by emerging contaminants.

Description: Some drinking water systems and surface waters are not meeting federal standards and many Arizona waters are threatened by emerging contaminants (e.g., Per- and Polyfluoroalkyl Substances (PFAS)).

Develop and implement a State vision to address PFAS contamination.

Solutions:

Develop and deploy a comprehensive strategy to mitigate public health and environmental risk associated with PFAS.

Develop a 10 year PFAS plan.

Collaborate with Governor's Office to maximize PFAS grant opportunities for the state. Develop PFAS strategy to deploy ADEQ resources.

Issue 5 Multi-decade drought has created stakeholder demand to strengthen opportunities and guidance for water quality & reuse

Description: Catalyze water recycling in Arizona.

Solutions:

Develop DPR Program (a.k.a. recycled water).

Establish communications strategy for DPR deployment. Conduct robust stakeholder engagement process including technical, end user (community) and policy assessment. Complete rulemaking for the DPR program.

ISSUE 6 IIJA presents a once in a generation opportunity to improve Arizona's infrastructure and environment.

Description: Leverage IIJA and IRA for a healthy environment.

Solutions:

Leverage Federal funding (IIJA, IRA and ARPA).

Complete Initial assessment and inventory of orphaned wells Abandoned wells. Support Office of Resiliency initiatives.

Issue 7 Arizona stakeholders want ADEQ to assume primacy over the federal UIC and CCR Programs.

Description: Assume primacy of UIC and CCR Federal Programs.

Solutions:

Assume Federal UIC and CCR Programs.

Submit primacy packages to EPA for approval. Negotiate approval with EPA.

Resource Assumptions

	FY 2026 Estimate	FY 2027 Estimate	FY 2028 Estimate
Full-Time Equivalent Positions	585.7	585.7	585.7
General Fund	40,400,000.0	40,400,000.0	40,400,000.0
Other Appropriated Funds	138,912,700.0	138,912,700.0	138,912,700.0
Non-Appropriated Funds	98,754,300.0	98,754,300.0	98,754,300.0
Federal Funds	35,456,600.0	35,456,600.0	35,456,600.0

	Program Summary	
	Support (EVA-1-0)	
Karen Peters, Director		
Phone: 602-771-6656		
A.R.S. §49-101 et seq.		

Mission:

To protect and enhance public health and the environment in Arizona.

Description:

This program establishes overall agency policies and direction and manages administrative and business activities of the agency.

Funding:

	FY 2023 Actual	FY 2024 Estimate	FY 2025 Estimate
General Fund	(0.0)	-	14,500.0
Other Appropriated Funds	22,444.1	26,883.4	42,385.9
Other Non-Appropriated Funds	8,360.7	37,244.7	12,244.7
Total Funding	30,804.8	64,128.1	69,130.6
FTE Positions	196.4	193.1	193.1

•

Goal 1 To fully support and champion delivery of ADEQ's mission

Performance Measures	FY 2022 Actual	FY 2023 Estimate	FY 2023 Actual	FY 2024 Estimate	FY 2025 Estimate
Percent of Healthy Funds for the Next 5 Years	-	-	-	100%	100%
Percent of Engagement Strategy Implemented	-	-	-	100%	100%

Goal 2 To Recruit, Train, and Retain Top Environmental Talent

Performance Measures	FY 2022 Actual	FY 2023 Estimate	FY 2023 Actual	FY 2024 Estimate	FY 2025 Estimate	

Goal 2 To Recruit, Train, and Retain Top Environmental Talent

Performance Measures	FY 2022 Actual	FY 2023 Estimate	FY 2023 Actual	FY 2024 Estimate	FY 2025 Estimate
Reduce the Amount of Employee Initiated Attrition	-	-	-	11.0%	11.0%
Reduce % of Agency on-Site Hours	-	-	10%	43%	43%
Increase Vulnerability Management Score	-	-	832	725	725

Program Summary
Air Quality (EVA-2-0)
Daniel Czecholinski, Air Quality Division Director
Phone: 602-771-4684
A.R.S. Title 49, Chapter 3

Mission:

To protect and enhance public health and the environment in Arizona.

Description:

The Air Quality Division is responsible for supporting ADEQ's mission by identifying and ensuring appropriate control of various sources of air pollution and assuring compliance with federal and state environmental laws. Major activities relied upon for protecting air quality include planning and program development, monitoring and research, issuance of permits, compliance and enforcement, legal support and vehicle emissions inspections; and support oil and gas conservation of the comission.

Funding:

	FY 2023 Actual	FY 2024 Estimate	FY 2025 Estimate
Other Appropriated Funds	35,507.7	40,195.9	45,810.0
Other Non-Appropriated Funds	7,829.9	16,652.0	16,652.0
Total Funding	43,337.6	56,847.9	62,462.0
FTE Positions	102.2	99.7	99.7

Subprogram Summary		
Monitoring & Assessment (EVA-2-1)		
Daniel Czecholinski, Air Quality Division Director		
Phone: 602-771-4684		
A.R.S. Title 49, Chapter 3		

Mission:

To protect and enhance public health and the environment in Arizona.

Description:

This subprogram supports ADEQ's mission by monitoring and assessing existing concentrations of air pollution throughout the state; validating data collected from ADEQ air quality monitors to assure data are of high quality, conducting daily forecasts of future concentrations of air pollution in the Phoenix metropolitan area, Yuma, and Nogales; issuing permits for prescribed burning to various state and federal land managers while preventing unacceptable degradation of existing air quality; and identifying possible sources of air pollution and documenting meteorological causes of monitor exceedances that may qualify for exclusion as exceptional events. This subprogram also plans, controls, and monitors expenditures of personnel and budgetary resources; provides for personnel training and evaluations; develops policies and procedures; provides input on legislative issues; develops, implements, and monitors workplans; and measures and evaluates program effectiveness.

Funding:

	FY 2023 Actual	FY 2024 Estimate	FY 2025 Estimate
Other Appropriated Funds	2,255.3	2,195.2	2,395.2
Other Non-Appropriated Funds	1,970.1	2,151.5	2,151.5
Total Funding	4,225.4	4,346.7	4,546.7
FTE Positions	27.0	22.2	22.2

Goal 1 To enhance Arizona's unique environment

Performance Measures	FY 2022	FY 2023	FY 2023	FY 2024	FY 2025
	Actual	Estimate	Actual	Estimate	Estimate
No. of Net Non-attainment areas	15	14	14	14	14

	Subprogram Summary
	Oil & Gas (EVA-2-4)
Daniel Czecholinski, Air Quality Division Director	
Phone: 602-771-4684	
A.R.S. §27-515, §49, Chapter 3	

Mission:

To protect and enhance public health and the environment in Arizona.

Description:

This subprogram supports the regulatory functions of the Oil and Gas Conservation Commission by administering permits for the drilling for and production of oil, gas, helium, carbon dioxide, and geothermal resources. The subprogram will also be responsible for the inspection of these well fields, compilation of oil, gas, geothermal, and helium production statistics, and to provide information to the exploration and development communities and the public.

Funding:

	FY 2023 Actual	FY 2024 Estimate	FY 2025 Estimate
Other Appropriated Funds	180.8	247.1	247.1
Other Non-Appropriated Funds	1,538.7	10,920.0	10,920.0
Total Funding	1,719.5	11,167.1	11,167.1
FTE Positions	3.8	7.2	7.2

Performance Measures	FY 2022 Actual	FY 2023 Estimate	FY 2023 Actual	FY 2024 Estimate	FY 2025 Estimate
No. of Oil & Gas Wells Inventoried	-	98	-	180	180
Number of Oil and Gas Wells Abandoned	-	-	-	15	15

Program Summary	
Waste Programs (EVA-3-0)	
Amanda Stone, ADEQ Deputy Director	
Phone: 602-771-2248	
A.R.S. Title 49, Chapters 1, 2, 4, 5 & 6	

Mission:

To protect and enhance public health and the environment in Arizona.

Description:

The Waste Program carries out its mission by regulating solid and hazardous waste management and facilities, hazardous waste generators, waste tire management and facilities and underground storage tanks. The program issues permits; conducts inspections; approves closure activities; investigating and remediating soil and groundwater contamination with regulated and hazardous substances; administers funds; provides grants; and encourages recycling, reuse and other forms of pollution prevention; and administers the emergency response program.

Funding:

	FY 2023 Actual	FY 2024 Estimate	FY 2025 Estimate
General Fund	-	15,000.0	17,505.4
Other Appropriated Funds	5,385.7	8,429.9	8,756.7
Other Non-Appropriated Funds	51,724.9	69,525.0	69,525.0
Total Funding	57,110.6	92,954.9	95,787.1
FTE Positions	139.6	156.1	156.1

Subprogram Summary
Solid Waste (EVA-3-1)
Amanda Stone, ADEQ Deputy Director
Phone: 602-771-2248
A.R.S. Title 49, Chapter 4

Mission:

To protect and enhance public health and the environment in Arizona.

Description:

The subprogram provides management and administrative services to the solid waste program; plans, controls and monitors staff and budgetary expenditures; provides for staff development; develops rules, policies, and procedures, provides input on legislative issues; assists in developing agency strategic plans and action plans; develops, implements, and monitors grant workplans; evaluates program effectiveness; oversees delegation agreements with local jurisdictions; implements the state waste tire program; implements the state and federal laws and regulations related to solid waste pursuant to delegation from the U.S. Environmental Protection Agency (EPA); maintains an inventory of solid waste management facilities including landfills, waste tire sites, battery collection sites, septage haulers, biohazardous medical waste facilities and transporters, special waste facilities, and transfer stations; reviews applications for licenses, permits and plan approvals, modifications and amendments and takes appropriate action; encourages community involvement; provides oversight of soil and groundwater cleanup at solid waste facilities; manages special waste generation and manifesting data collection and compliance; conducts inspections; collects and maintain compliance data; provides compliance assistance and pursues enforcement actions for significant noncompliance for solid waste management and waste tire facilities; and promotes and encourages recycling and advocates for solid waste reduction.

Funding:

	FY 2023 Actual	FY 2024 Estimate	FY 2025 Estimate
General Fund	-	-	1,105.4
Other Appropriated Funds	3,536.2	6,501.3	6,501.3
Other Non-Appropriated Funds	3.6	533.9	533.9
Total Funding	3,539.9	7,035.2	8,140.6
FTE Positions	18.8	23.8	23.8

Goal 1 To support environmentally responsible economic growth

Performance Measures	FY 2022	FY 2023	FY 2023	FY 2024	FY 2025
	Actual	Estimate	Actual	Estimate	Estimate
Percent Complete of Primacy for the CCR Program	_	-	40%	75%	75%

Program	Summary
---------	---------

Water Quality (EVA-4-0)

Trevor Baggiore, Water Quality Division Director Phone: 602-771-2321 A.R.S. Title 49, Chapter 2

Mission:

To protect and enhance public health and the environment in Arizona.

Description:

The Water Quality Program ensures that regulated water systems deliver safe drinking water to customers; develops surface and groundwater quality standards; monitors and assesses the quality of surface and groundwater throughout the state; identifies water pollution problems and prepares plans to address them; regulates discharges to surface water and groundwater from wastewater treatment plants, mining operations, industrial facilities and stormwater through issuance of permits; investigates complaints and violations of Arizona's water quality laws, rules and permits; and works with federal, state and local partnerships within the state's watersheds to maintain and improve water quality.

Funding:

	FY 2023 Actual	FY 2024 Estimate	FY 2025 Estimate
General Fund	7,498.4	16,000.0	9,500.0
Other Appropriated Funds	11,900.3	26,062.6	25,660.1
Other Non-Appropriated Funds	14,917.6	10,789.1	10,789.1
Total Funding	34,316.3	52,851.7	45,949.2
FTE Positions	147.5	136.8	136.8
	Subprogram Summa	ry	
	Groundwater Protection (E	√A-4-1)	
Trevor Baggiore, Water Quality Division Dire	ector		
Phone: 602-771-2321			

A.R.S. §49-201 to §49-391

Mission:

To protect and enhance public health and the environment in Arizona.

Description:

The Groundwater Protection Subprogram protects groundwater which is essential to Arizona's safe drinking water supplies. The Aquifer Protection Permit program is designed to protect groundwater quality in Arizona's aquifers by issuing permits to discharging facilities, conducting compliance inspections of permitted facilities and enforcing permit conditions. This program also registers drywells, reviews engineering design plans and issues construction approvals for on-site wastewater treatment facilities and sewage collections systems; and reviews subdivision plans to ensure adequate provision of water, wastewater and refuse services. The Groundwater Protection Subprogram also manages the pesticide contamination prevention program for agricultural use pesticides, monitors groundwater basins throughout the state and provides technical assistance to industry and the public.

Funding:

	FY 2023 Actual	FY 2024 Estimate	FY 2025 Estimate
Other Appropriated Funds	4,976.5	15,014.5	15,014.5
Other Non-Appropriated Funds	1,789.2	336.9	336.9
Total Funding	6,765.8	15,351.4	15,351.4
FTE Positions	38.0	38.6	38.6

Goal 1 To support environmentally responsible economic growth

Performance Measures	FY 2022 Actual	FY 2023 Estimate	FY 2023 Actual	FY 2024 Estimate	FY 2025 Estimate
Percent Complete of Primacy for the UIC Program	-	-	85%	100%	100%
# of Water Quality Performance Audit and Agency Sunset Audit (2021) Recommendations Addressed	25	28	27	28	28

Safe Drinking Water (EVA-4-4)

Trevor Baggiore, Water Quality Division Director Phone: 602-771-2321 A.R.S. §49-351 to §49-360

Mission:

To protect and enhance public health and the environment in Arizona.

Description:

The Drinking Water Regulation program is federally mandated to ensure regulated public water systems provide safe drinking water to their customers. The program regulates public water systems based on state drinking water rules that are continually updated to conform to federally promulgated regulations. Staff reviews water system construction plans, conducts compliance inspections on drinking water systems, reviews water quality monitoring data, initiates enforcement actions in response to continued or significant noncompliance, and conducts outreach to educate stakeholders on regulatory requirements. The program also evaluates source waters to ascertain their susceptibility to contamination, promotes voluntary community programs aimed at protecting aquifers for drinking water use, and administers the monitoring assistance program to assist public water systems in complying with monitoring requirements under the federal safe drinking water act.

Funding:

	FY 2023 Actual	FY 2024 Estimate	FY 2025 Estimate
Other Appropriated Funds	1,458.2	2,603.5	4,192.8
Other Non-Appropriated Funds	5,120.7	1,161.8	1,161.8
Total Funding	6,578.8	3,765.3	5,354.6
FTE Positions	35.7	14.6	14.6

Goal 1 To enhance Arizona's unique environment

Performance Measures	FY 2022 Actual	FY 2023 Estimate	FY 2023 Actual	FY 2024 Estimate	FY 2025 Estimate
Percent Complete of PFAS Strategy Implementation	-	-	-	100.00%	100.00%
Population Served Healthy Drinking Water V2 (%)	99.80%	99.00%	99.85%	99.00%	99.00%
No. of Net Drinking Water Systems Serving Drinking Water Not Meeting Federal Standards	31	28	26	26	26

Subprogram Summary

Water Re-Use (EVA-4-5)

Trevor Baggiore, Water Quality Division Director Phone: 602-771-2321 A.R.S. §49-203 (A) (6)

To protect and enhance public health and the environment in Arizona.

Description:

The Reuse Water Regulation Program permits the beneficial use of treated wastewater from wastewater treatment plants. Use of this reclaimed water allows Arizona to conserve potable water sources for human consumption and domestic uses. The program regulates reclaimed water conveyances, issues general and individual permits to end users of reclaimed water, conducts compliance inspections of permitted facilities, and enforces permit conditions. Reclaimed Water Quality Standards are specified for five classes of reclaimed water. Standards are expressed as a combination of minimum treatment technology requirements and a limited set of numeric reclaimed water quality criteria.

Funding:

	FY 2023 Actual	FY 2024 Estimate	FY 2025 Estimate	
General Fund	-		-	
Other Appropriated Funds	333.2	675.5	675.5	
Other Non-Appropriated Funds	11.1	-	-	
Total Funding	344.3	675.5	675.5	
FTE Positions	2.2	4.0	4.0	

Performance Measures	FY 2022	FY 2023	FY 2023	FY 2024	FY 2025
	Actual	Estimate	Actual	Estimate	Estimate
Percent Complete of Fully Implementing the DPR Program	-	-	40%	85%	85%

Agency 5 Year Plan

EVA Department of Environmental Quality

Issue 1 Systems of support are inadequate to hire and retain a highly qualified and engaged workforce.

Description: Leverage existing ADEQ and State workforce data to enhance hiring, training and career advancement.

Solutions:

Stand up systems of support for a safe and engaged work force.

Embed Occupational Health and Safety principles in all sections of the agency

- Design and deploy a talent optimization project:
 - -Create unit manager development practice groups centered on belonging;
 - -Launch Employee Engagement improvement initiatives and;
 - Professional development.

Deploy Project Management career track.

Develop and deploy Community Engagement career track.

Issue 2 Addressing Sunset Audit Findings with additional resources.

Description: Secure sustainable program funding.

Solutions:

Establish long term Agency funding strategy.

Obtain statutory authority necessary to establish or increase solid waste fees Complete evaluation for viability of self funded model. Establish and implement strategy to achieve 5 year fund health.

Issue 3 Current community engagement levels are insufficient to achieve ADEQs vision.

Description: Enhance existing tools to provide Arizonans with both increased access to information and more ways to engage in ADEQ decisions and actions.

Solutions:

Develop and implement an enhanced community engagement strategy.

Develop and publish a diverse community engagement plan. Train/communicate the engagement plan to the Agency. Deploy/pilot the engagement plan in the form of a pilot event. Reinstate volunteer programs and outreach on air quality.

Issue 4 Many Arizona waters are not meeting federal standards and are threatened by emerging contaminants.

Description: Some drinking water systems and surface waters are not meeting federal standards and many Arizona waters are threatened by emerging contaminants (e.g., Per- and Polyfluoroalkyl Substances (PFAS)).

Develop and implement a State vision to address PFAS contamination.

Solutions:

Develop and deploy a comprehensive strategy to mitigate public health and environmental risk associated with PFAS.

Develop a 10 year PFAS plan. Collaborate with Governor's Office to maximize PFAS grant opportunities for the state. Develop PFAS strategy to deploy ADEQ resources.

Agency 5 Year Plan

- Issue 5 Multi-decade drought has created stakeholder demand to strengthen opportunities and guidance for water quality & reuse
- **Description:** Catalyze water recycling in Arizona.

Solutions:

Develop DPR Program (a.k.a. recycled water).

Establish communications strategy for DPR deployment. Conduct robust stakeholder engagement process including technical, end user (community) and policy assessment. Complete rulemaking for the DPR program.

ISSUE 6 IIJA presents a once in a generation opportunity to improve Arizona's infrastructure and environment.

Description: Leverage IIJA and IRA for a healthy environment.

Solutions:

Leverage Federal funding (IIJA, IRA and ARPA).

Complete Initial assessment and inventory of orphaned wells Abandoned wells. Support Office of Resiliency initiatives.

Issue 7 Arizona stakeholders want ADEQ to assume primacy over the federal UIC and CCR Programs.

Description: Assume primacy of UIC and CCR Federal Programs.

Solutions:

Assume Federal UIC and CCR Programs.

Submit primacy packages to EPA for approval. Negotiate approval with EPA.

Resource Assumptions

	FY 2026 Estimate	FY 2027 Estimate	FY 2028 Estimate
Full-Time Equivalent Positions	585.7	585.7	585.7
General Fund	40,400,000.0	40,400,000.0	40,400,000.0
Other Appropriated Funds	138,912,700.0	138,912,700.0	138,912,700.0
Non-Appropriated Funds	98,754,300.0	98,754,300.0	98,754,300.0
Federal Funds	35,456,600.0	35,456,600.0	35,456,600.0

To protect and enhance Arizona's public health and the environment.

Description:

Under the Environmental Quality Act of 1986, the Arizona Legislature established the Department of Environmental Quality (ADEQ) as the State's cabinet-level environmental regulatory agency to administer all Arizona environmental programs.

Goal 1 To transition into and align with the Arizona Management System

Performar	nce Measu	res:	FY 2022	FY 2023	FY 2023	FY 2024	FY 2025
ML Budg	jet Type		Actual	Estimate	Actual	Estimate	Estimate
	EF	Permit Lead Time (Days)	182	191	N/A	N/A	N/A
	EF	Time for Brownfield to return to Productive use	N/A	N/A	N/A	N/A	N/A
	EF	Time to Implement Remedy (Years)	9	10	N/A	N/A	N/A
	EF	Time to Purchase Order (Days)	N/A	N/A	N/A	N/A	N/A
	EF	Time to respond to Records Request (Calendar Days)	N/A	N/A	N/A	N/A	N/A
	OC	AMS Deployment (%)	N/A	N/A	N/A	N/A	N/A
	OC	AMS Implementation Score	N/A	N/A	N/A	N/A	N/A
	OC	Compliance Rate (%)	(999,281%)	860%	N/A	N/A	N/A
	OC	Contaminated Sites Closed (%)	98	(1,999,998)	N/A	N/A	N/A
	OC	Cumulative Number of No. of Known, Ongoing, and Unauthorized Impacts (KOUI) to Public Health or the Environment Mitigated	327	382	N/A	N/A	N/A
	OC	Cumulative Number of Surface Water Impairments Removed by Pollutant	-	5	N/A	N/A	N/A
	OC	No. of Agency FTE Count	449	501	N/A	N/A	N/A
	OC	No. of Days Exceeding Federal Air Quality Standards for Ozone in Maricopa County	N/A	N/A	N/A	N/A	N/A
	OC	No. of Days Exceeding Federal Air Quality Standards for Ozone in Pima County	N/A	N/A	N/A	N/A	N/A
	OC	No. of Days Exceeding Federal Air	N/A	N/A	N/A	N/A	N/A

AGENCYProgram:EVA Department of Environmental QualityDirector:Karen Peters, DirectorPhone:602-771-6656Statute:A.R.S. §49-101 et seq.Plan Contact:Brett James, Budget Manager

480-851-7457

Goal 1 To transition into and align with the Arizona Management System

▼ Perf	ormance		es:	FY 2022	FY 2023	FY 2023	FY 2024	FY 2025
ML	Budget	Туре		Actual	Estimate	Actual	Estimate	Estimate
		OC	No. of known, ongoing, and unauthorized impacts to public health or the environment	6	6	N/A	N/A	N/A
		OC	No. of known, ongoing, and unauthorized impacts to public health or the environment.	5	4	N/A	N/A	N/A
		OC	No. of Net Impaired Surface Waters	164	N/A	N/A	N/A	N/A
		OC	No. of Net Individual Pollutant Impairments in Surface Water Bodies	268	268	N/A	N/A	N/A
		OC	No. of Target List Impaired Waters Improved	N/A	N/A	N/A	N/A	N/A
		OC	# of Administrative Rules Improved or Repealed	N/A	N/A	N/A	N/A	N/A
		OC	% of Arizona Management System Adoption	N/A	N/A	N/A	N/A	N/A
		OC	# of Breakthroughs Achieved	N/A	N/A	N/A	N/A	N/A
		OC	# of Regrettable Attrition	N/A	N/A	N/A	N/A	N/A
		OC	% of Services Online	N/A	N/A	N/A	N/A	N/A
		OC	Reduction of Hazardous Waste Generated (Million pounds)	N/A	N/A	N/A	N/A	N/A
		OC	Reduction of Natural Resources Consumed (Metric tons of CO2 equivalents [MTCO2e])	N/A	N/A	N/A	N/A	N/A
		OC	Return to Compliance Time (Days)	(999,546)	531	N/A	N/A	N/A
		OC	Small Drinking Water Systems in Compliance (%)	N/A	N/A	N/A	N/A	N/A
		OP	No. of SIPs Overdue	N/A	N/A	N/A	N/A	N/A
	X	EF	Percent (%) of Services Available Online	N/A	N/A	N/A	N/A	N/A
	X	OC	Compliance Rate for Vehicles (%)	97%	N/A	N/A	N/A	N/A

AGENCY SUMMARY

	AGENCY SUMMARY
Program:	EVA Department of Environmental Quality
Director:	Karen Peters, Director
Phone:	602-771-6656
Statute:	A.R.S. §49-101 et seq.
Plan Contact:	Brett James, Budget Manager
	480-851-7457

Performance Measures:				FY 2022	FY 2023	FY 2023	FY 2024	FY 2025
ML	Budget	Туре		Actual	Estimate	Actual	Estimate	Estimate
	X	OC	Contaminated Sites Closed (%)	98	(1,999,998)	N/A	N/A	N/A
	X	OC	Population breathing Good Air (%)	99	N/A	N/A	N/A	N/A

٦

	AGENCY SUMMARY
Program:	EVA Department of Environmental Quality
Director:	Karen Peters, Director
Phone:	602-771-6656
Statute:	A.R.S. §49-101 et seq.
Plan Contact:	Brett James, Budget Manager
	480-851-7457
	PROGRAM SUMMARY
Program:	Support (EVA-1-0)
Contact:	Karen Peters, Director
Phone:	Phone: 602-771-6656

Statute:

To protect and enhance public health and the environment in Arizona.

A.R.S. §49-101 et seq.

Description:

This program establishes overall agency policies and direction and manages administrative and business activities of the agency.

Goal 1 To fully support and champion delivery of ADEQ's mission

Performance Measures:		FY 2022	FY 2023	FY 2023	FY 2024	FY 2025		
ML	Budget	Туре		Actual	Estimate	Actual	Estimate	Estimate
		EF	Time to Implement Remedy (Years)	21	25	N/A	N/A	N/A
		OC	Contaminated Sites Closed (%)	253	(2,999,997)	N/A	N/A	N/A
		OC	No. of known, ongoing, and unauthorized impacts to public health or the environment	8	6	N/A	N/A	N/A
		OC	No. of known, ongoing, and unauthorized impacts to public health or the environment.	11	7	N/A	N/A	N/A
		OC	No. of Net Open Leaking UST sites	194	N/A	N/A	N/A	N/A
		OC	No. of VESP Participation	N/A	N/A	N/A	N/A	N/A
x		OC	Percent of Healthy Funds for the Next 5 Years	-	-	-	100%	100%
x		OP	Percent of Engagement Strategy Implemented	-	-	-	100%	100%

Goal 2 To support environmentally responsible economic growth

		FY 2022	FY 2023	FY 2023	FY 2024	FY 2025
get Type		Actual	Estimate	Actual	Estimate	Estimate
OC	No. of known, ongoing, and unauthorized impacts to public health or the environment	31	28	N/A	N/A	N/A
OC	No. of Single Points of Failure	2	N/A	N/A	N/A	N/A
	OC	OC No. of known, ongoing, and unauthorized impacts to public health or the environment	OC No. of known, ongoing, and unauthorized impacts to public health or the environment 31	OC No. of known, ongoing, and unauthorized impacts to public health or the environment 31 28	OC No. of known, ongoing, and unauthorized impacts to public health or the environment 31 28 N/A	OC No. of known, ongoing, and unauthorized impacts to public health or the environment 31 28 N/A N/A

Goal 3 To Recruit, Train, and Retain Top Environmental Talent

	AGEI	NCY SUMMAR	RY			
Program:	EVA Department of Environmental Qua	ality				
Director:	Karen Peters, Director					
Phone:	602-771-6656					
Statute:	A.R.S. §49-101 et seq.					
Plan Contact:	Brett James, Budget Manager					
	480-851-7457					
Performance M	easures:	FY 2022	FY 2023	FY 2023	FY 2024	FY 2025
ML Budget 1	Туре	Actual	Estimate	Actual	Estimate	Estimate
	Cl Reduce the Amount of Employee		_	_	11.0%	11.0%

X	QL	Initiated Attrition	-	-	-	11.0%	11.0%
x	QL	Reduce % of Agency on-Site Hours	-	-	10%	43%	43%
X	QL	Increase Vulnerability Management Score	-	-	832	725	725

	AGENCY SUMMARY
Program:	EVA Department of Environmental Quality
Director:	Karen Peters, Director
Phone:	602-771-6656
Statute:	A.R.S. §49-101 et seq.
Plan Contact:	Brett James, Budget Manager
	480-851-7457
	PROGRAM SUMMARY
Program:	Air Quality (EVA-2-0)
Contact:	Daniel Czecholinski, Air Quality Division Director
Phone:	Phone: 602-771-4684
Statute:	A.R.S. Title 49, Chapter 3

To protect and enhance public health and the environment in Arizona.

Description:

The Air Quality Division is responsible for supporting ADEQ's mission by identifying and ensuring appropriate control of various sources of air pollution and assuring compliance with federal and state environmental laws. Major activities relied upon for protecting air quality include planning and program development, monitoring and research, issuance of permits, compliance and enforcement, legal support and vehicle emissions inspections; and support oil and gas conservation of the comission.

This program contains the following Subprograms:

- Monitoring & Assessment
- Oil & Gas

AGENCY SUMMARY EVA Department of Environmental Quality **Program: Director:** Karen Peters, Director Phone: 602-771-6656 Statute: A.R.S. §49-101 et seq. **Plan Contact:** Brett James, Budget Manager 480-851-7457 SUBPROGRAM SUMMARY **Program:** Monitoring & Assessment (EVA-2-1) **Contact:** Daniel Czecholinski, Air Quality Division Director Phone: Phone: 602-771-4684

Mission:

Statue:

To protect and enhance public health and the environment in Arizona.

A.R.S. Title 49, Chapter 3

Description:

This subprogram supports ADEQ's mission by monitoring and assessing existing concentrations of air pollution throughout the state; validating data collected from ADEQ air quality monitors to assure data are of high quality, conducting daily forecasts of future concentrations of air pollution in the Phoenix metropolitan area, Yuma, and Nogales; issuing permits for prescribed burning to various state and federal land managers while preventing unacceptable degradation of existing air quality; and identifying possible sources of air pollution and documenting meteorological causes of monitor exceedances that may qualify for exclusion as exceptional events. This subprogram also plans, controls, and monitors expenditures of personnel and budgetary resources; provides for personnel training and evaluations; develops policies and procedures; provides input on legislative issues; develops, implements, and monitors workplans; and measures and evaluates program effectiveness.

Goal 1 To enhance Arizona's unique environment

Performance Measures:		FY 2022	FY 2023	FY 2023	FY 2024	FY 2025	
ML Budget	Туре		Actual	Estimate	Actual	Estimate	Estimate
X	OC	No. of Net Non-attainment areas	15	14	14	14	14

	AGENCY SUMMARY				
Program:	EVA Department of Environmental Quality				
Director:	Karen Peters, Director				
Phone:	602-771-6656				
Statute:	A.R.S. §49-101 et seq.				
Plan Contact:	Brett James, Budget Manager				
	480-851-7457				
	SUBPROGRAM SUMMARY				
Program:	Oil & Gas (EVA-2-4)				
Contact:	Daniel Czecholinski, Air Quality Division Director				
Phone:	Phone: 602-771-4684				
Statue:	A.R.S. §27-515, §49, Chapter 3				

To protect and enhance public health and the environment in Arizona.

Description:

This subprogram supports the regulatory functions of the Oil and Gas Conservation Commission by administering permits for the drilling for and production of oil, gas, helium, carbon dioxide, and geothermal resources. The subprogram will also be responsible for the inspection of these well fields, compilation of oil, gas, geothermal, and helium production statistics, and to provide information to the exploration and development communities and the public.

I	Perf	ormance	Measur	es:	FY 2022	FY 2023	FY 2023	FY 2024	FY 2025
	ИL	Budget	Туре		Actual	Estimate	Actual	Estimate	Estimate
	X		OP	No. of Oil & Gas Wells Inventoried	-	98	-	180	180
	x		OC	Number of Oil and Gas Wells Abandoned	-	-	-	15	15

	AGENCY SUMMARY
Program:	EVA Department of Environmental Quality
Director:	Karen Peters, Director
Phone:	602-771-6656
Statute:	A.R.S. §49-101 et seq.
Plan Contact:	Brett James, Budget Manager
	480-851-7457
	PROGRAM SUMMARY
Program:	Waste Programs (EVA-3-0)
Contact:	Amanda Stone, ADEQ Deputy Director
Phone:	Phone: 602-771-2248
Statute:	A.R.S. Title 49, Chapters 1, 2, 4, 5 & 6

To protect and enhance public health and the environment in Arizona.

Description:

The Waste Program carries out its mission by regulating solid and hazardous waste management and facilities, hazardous waste generators, waste tire management and facilities and underground storage tanks. The program issues permits; conducts inspections; approves closure activities; investigating and remediating soil and groundwater contamination with regulated and hazardous substances; administers funds; provides grants; and encourages recycling, reuse and other forms of pollution prevention; and administers the emergency response program.

This program contains the following Subprograms:

Solid Waste

AGENCY SUMMARY EVA Department of Environmental Quality **Program: Director:** Karen Peters, Director Phone: 602-771-6656 Statute: A.R.S. §49-101 et seq. **Plan Contact:** Brett James, Budget Manager 480-851-7457 SUBPROGRAM SUMMARY **Program:** Solid Waste (EVA-3-1) **Contact:** Amanda Stone, ADEQ Deputy Director Phone: Phone: 602-771-2248

Mission:

Statue:

To protect and enhance public health and the environment in Arizona.

A.R.S. Title 49. Chapter 4

Description:

The subprogram provides management and administrative services to the solid waste program; plans, controls and monitors staff and budgetary expenditures; provides for staff development; develops rules, policies, and procedures, provides input on legislative issues; assists in developing agency strategic plans and action plans; develops, implements, and monitors grant workplans; evaluates program effectiveness; oversees delegation agreements with local jurisdictions; implements the state waste tire program; implements the state and federal laws and regulations related to solid waste pursuant to delegation from the U.S. Environmental Protection Agency (EPA); maintains an inventory of solid waste management facilities including landfills, waste tire sites, battery collection sites, septage haulers, biohazardous medical waste facilities and transporters, special waste facilities, and transfer stations; reviews applications for licenses, permits and plan approvals, modifications and amendments and takes appropriate action; encourages community involvement; provides oversight of soil and groundwater cleanup at solid waste facilities; manages special waste generation and manifesting data collection and compliance; conducts inspections; collects and maintain compliance data; provides compliance assistance and pursues enforcement actions for significant noncompliance for solid waste management and waste tire facilities; and promotes and encourages recycling and advocates for solid waste reduction.

Performance Measures:				FY 2022	FY 2023	FY 2023	FY 2024	FY 2025
ML	Budget	Туре		Actual	Estimate	Actual	Estimate	Estimate
X		EF	Percent Complete of Primacy for the CCR Program	-	-	40%	75%	75%

	AGENCY SUMMARY
Program:	EVA Department of Environmental Quality
Director:	Karen Peters, Director
Phone:	602-771-6656
Statute:	A.R.S. §49-101 et seq.
Plan Contact:	Brett James, Budget Manager
	480-851-7457
	PROGRAM SUMMARY
Program:	Water Quality (EVA-4-0)
Contact:	Trevor Baggiore, Water Quality Division Director
Phone:	Phone: 602-771-2321

Statute:

To protect and enhance public health and the environment in Arizona.

A.R.S. Title 49, Chapter 2

Description:

The Water Quality Program ensures that regulated water systems deliver safe drinking water to customers; develops surface and groundwater quality standards; monitors and assesses the quality of surface and groundwater throughout the state; identifies water pollution problems and prepares plans to address them; regulates discharges to surface water and groundwater from wastewater treatment plants, mining operations, industrial facilities and stormwater through issuance of permits; investigates complaints and violations of Arizona's water quality laws, rules and permits; and works with federal, state and local partnerships within the state's watersheds to maintain and improve water quality.

This program contains the following Subprograms:

- Groundwater Protection
- Safe Drinking Water
- ► Water Re-Use

AGENCY SUMMARY EVA Department of Environmental Quality **Program: Director:** Karen Peters, Director Phone: 602-771-6656 Statute: A.R.S. §49-101 et seq. **Plan Contact:** Brett James, Budget Manager 480-851-7457 SUBPROGRAM SUMMARY **Program:** Groundwater Protection (EVA-4-1) **Contact:** Trevor Baggiore, Water Quality Division Director Phone: Phone: 602-771-2321

Mission:

Statue:

To protect and enhance public health and the environment in Arizona.

A.R.S. §49-201 to §49-391

Description:

The Groundwater Protection Subprogram protects groundwater which is essential to Arizona's safe drinking water supplies. The Aquifer Protection Permit program is designed to protect groundwater quality in Arizona's aquifers by issuing permits to discharging facilities, conducting compliance inspections of permitted facilities and enforcing permit conditions. This program also registers drywells, reviews engineering design plans and issues construction approvals for on-site wastewater treatment facilities and sewage collections systems; and reviews subdivision plans to ensure adequate provision of water, wastewater and refuse services. The Groundwater Protection Subprogram also manages the pesticide contamination prevention program for agricultural use pesticides, monitors groundwater basins throughout the state and provides technical assistance to industry and the public.

Per	formance	Measur	res:	FY 2022	FY 2023	FY 2023	FY 2024	FY 2025
ML	Budget	Туре		Actual	Estimate	Actual	Estimate	Estimate
x		EF	Percent Complete of Primacy for the UIC Program	-	-	85%	100%	100%
x		OP	# of Water Quality Performance Audit and Agency Sunset Audit (2021) Recommendations Addressed	25	28	27	28	28

AGENCY SUMMARY EVA Department of Environmental Quality **Program: Director:** Karen Peters, Director Phone: 602-771-6656 Statute: A.R.S. §49-101 et seq. **Plan Contact:** Brett James, Budget Manager 480-851-7457 SUBPROGRAM SUMMARY **Program:** Safe Drinking Water (EVA-4-4) **Contact:** Trevor Baggiore, Water Quality Division Director Phone: Phone: 602-771-2321

Mission:

Statue:

To protect and enhance public health and the environment in Arizona.

A.R.S. §49-351 to §49-360

Description:

The Drinking Water Regulation program is federally mandated to ensure regulated public water systems provide safe drinking water to their customers. The program regulates public water systems based on state drinking water rules that are continually updated to conform to federally promulgated regulations. Staff reviews water system construction plans, conducts compliance inspections on drinking water systems, reviews water quality monitoring data, initiates enforcement actions in response to continued or significant noncompliance, and conducts outreach to educate stakeholders on regulatory requirements. The program also evaluates source waters to ascertain their susceptibility to contamination, promotes voluntary community programs aimed at protecting aquifers for drinking water use, and administers the monitoring assistance program to assist public water systems in complying with monitoring requirements under the federal safe drinking water act.

Goal 1 To enhance Arizona's unique environment

Per	formance	Measur	es:	FY 2022	FY 2023	FY 2023	FY 2024	FY 2025
ML	Budget	Туре		Actual	Estimate	Actual	Estimate	Estimate
x		OC	Percent Complete of PFAS Strategy Implementation	-	-	-	100.00%	100.00%
x	x	OC	Population Served Healthy Drinking Water V2 (%)	99.80%	99.00%	99.85%	99.00%	99.00%
x		OC	No. of Net Drinking Water Systems Serving Drinking Water Not Meeting Federal Standards	31	28	26	26	26

AGENCY SUMMARY **Program:** EVA Department of Environmental Quality **Director:** Karen Peters, Director Phone: 602-771-6656 Statute: A.R.S. §49-101 et seq. **Plan Contact:** Brett James, Budget Manager 480-851-7457 SUBPROGRAM SUMMARY **Program:** Water Re-Use (EVA-4-5) Trevor Baggiore, Water Quality Division Director **Contact:** Phone: Phone: 602-771-2321 Statue: A.R.S. §49-203 (A) (6)

Mission:

To protect and enhance public health and the environment in Arizona.

Description:

The Reuse Water Regulation Program permits the beneficial use of treated wastewater from wastewater treatment plants. Use of this reclaimed water allows Arizona to conserve potable water sources for human consumption and domestic uses. The program regulates reclaimed water conveyances, issues general and individual permits to end users of reclaimed water, conducts compliance inspections of permitted facilities, and enforces permit conditions. Reclaimed Water Quality Standards are specified for five classes of reclaimed water. Standards are expressed as a combination of minimum treatment technology requirements and a limited set of numeric reclaimed water quality criteria.

Performance Measures:			FY 2022	FY 2023	FY 2023	FY 2024	FY 2025	
ML	Budget	Туре		Actual	Estimate	Actual	Estimate	Estimate
x		OC	Percent Complete of Fully Implementing the DPR Program	-	-	40%	85%	85%

Budget Related Performance Measures

EVA Department of Environmental Quality

PROGRAM SUMMARY

Program:	Department of Environmental Quality (EVA)
Contact:	Karen Peters, Director 602-771-6656
2nd Contact:	Brett James, Budget Manager 480-851-7457
Statute:	A.R.S. §49-101 et seq.

ML	Budget	Туре	Performance Measures	FY 2022 Actual	FY 2023 Estimate	FY 2023 Actual	FY 2024 Estimate	FY 2025 Estimate
	X	EF	Percent (%) of Services Available Online	N/A	N/A	N/A	N/A	N/A
	X	OC	Population breathing Good Air (%)	99	N/A	N/A	N/A	N/A
	X	OC	Compliance Rate for Vehicles (%)	97%	N/A	N/A	N/A	N/A
	X	OC	Contaminated Sites Closed (%)	14	N/A	N/A	N/A	N/A

SUBPROGRAM SUMMARY				
Program:	Safe Drinking Water (EVA-4-4)			
Contact:	Trevor Baggiore, Water Quality Division Director			
Phone:	Phone: 602-771-2321			
Statue:	A.R.S. §49-351 to §49-360			

ML	Budg	get Type	Performance Measures	FY 2022 Actual	FY 2023 Estimate	FY 2023 Actual	FY 2024 Estimate	FY 2025 Estimate
X	X	OC	Population Served Healthy Drinking Water V2 (%)	99.80%	99.00%	99.85%	99.00%	99.00%

Not in Master List

Goals without any Performance Measures Marked for inclusion in the Master List

The display of the footnote: * = Agency, Program, or Sub Program has no goals with publishable performance measures.

Agency: * EVA Department of Environmental Quality

Goal Name: To transition into and align with the Arizona Management System Performance Measure Name:

AMS Deployment (%)

AMS Implementation Score

Compliance Rate (%)

Compliance Rate for Vehicles (%)

Contaminated Sites Closed (%)

Cumulative Number of No. of Known, Ongoing, and Unauthorized Impacts (KOUI) to Public Health or the Environment Mitigated

Cumulative Number of Surface Water Impairments Removed by Pollutant

No. of Agency FTE Count

No. of Days Exceeding Federal Air Quality Standards for Ozone in Maricopa County

No. of Days Exceeding Federal Air Quality Standards for Ozone in Pima County

No. of Days Exceeding Federal Air Quality Standards for PM10 in Maricopa County

No. of known, ongoing, and unauthorized impacts to public health or the environment

No. of known, ongoing, and unauthorized impacts to public health or the environment.

No. of Net Impaired Surface Waters

No. of Net Individual Pollutant Impairments in Surface Water Bodies

No. of SIPs Overdue

No. of Target List Impaired Waters Improved

of Administrative Rules Improved or Repealed

% of Arizona Management System Adoption

of Breakthroughs Achieved

of Regrettable Attrition

% of Services Online

Percent (%) of Services Available Online

Permit Lead Time (Days)

Population breathing Good Air (%)

Reduction of Hazardous Waste Generated (Million pounds)

Reduction of Natural Resources Consumed (Metric tons of CO2 equivalents [MTCO2e])

Return to Compliance Time (Days)

Not in Master List

Goals without any Performance Measures Marked for inclusion in the Master List

The display of the footnote: * = Agency, Program, or Sub Program has no goals with publishable performance measures.

Small Drinking Water Systems in Compliance (%) Time for Brownfield to return to Productive use Time to Implement Remedy (Years) Time to Purchase Order (Days) Time to respond to Records Request (Calendar Days)

Program: * EVA-1-0 Support

Goal Name: To fully support and champion delivery of ADEQ's mission Performance Measure Name:

Contaminated Sites Closed (%)

No. of known, ongoing, and unauthorized impacts to public health or the environment

No. of known, ongoing, and unauthorized impacts to public health or the environment.

No. of Net Open Leaking UST sites

No. of VESP Participation

Time to Implement Remedy (Years)

Goal Name: To support environmentally responsible economic growth Performance Measure Name:

No. of known, ongoing, and unauthorized impacts to public health or the environment

No. of Single Points of Failure

Explore Plans

P 0 EVA Department of Environmental Quality

- P 1 EVA-1-0 Support
 - G 1 To fully support and champion delivery of ADEQ's mission
 - P 1 Percent of Healthy Funds for the Next 5 Years
 - P 2 Percent of Engagement Strategy Implemented
 - G 2 To Recruit, Train, and Retain Top Environmental Talent
 - P 1 Reduce the Amount of Employee Initiated Attrition
 - P 2 Reduce % of Agency on-Site Hours
 - P 3 Increase Vulnerability Management Score
 - S 1 EVA-1-1 Support
 - S 2 EVA-1-2 SLI FY 2023 Salary Increase

P 1 EVA-2-0 Air Quality

- S 1 EVA-2-1 Monitoring & Assessment
 - G 1 To enhance Arizona's unique environment
 - P 1 No. of Net Non-attainment areas
- S 2 EVA-2-2 Facility Emissions Control
- S 3 EVA-2-3 Air Improvement Planning
- S 4 EVA-2-4 Oil & Gas
 - G 1 To support environmentally responsible economic growth
 - P 1 No. of Oil & Gas Wells Inventoried
 - P 2 Number of Oil and Gas Wells Abandoned
- S 5 EVA-2-5 Vehicle Emissions Control
- S 6 EVA-2-6 SLI Emissions Control Contractor Payments
- S 7 EVA-2-8 SLI Nogales Wastewater Project

P 1 EVA-3-0 Waste Programs

- S 1 EVA-3-1 Solid Waste
 - G 1 To support environmentally responsible economic growth
 - P 1 Percent Complete of Primacy for the CCR Program
- S 2 EVA-3-2 Hazardous Waste
- S 3 EVA-3-3 Emergency Response
- S 4 EVA-3-4 UST and Leaking UST
- S 5 EVA-3-5 WQARF
- S 6 EVA-3-6 Voluntary Remediation
- S 7 EVA-3-7 Brownfields
- S 8 EVA-3-8 Federal Projects
- S 9 EVA-3-9 SLI WQARF Priority Site Remediation
- P 1 EVA-4-0 Water Quality

Explore Plans

S 1 EVA-4-1 Groundwater Protection

- G 1 To support environmentally responsible economic growth
 - P 1 Percent Complete of Primacy for the UIC Program
 - P 2 # of Water Quality Performance Audit and Agency Sunset Audit (2021) Recommendations Addressed
- S 2 EVA-4-2 Surface Water Protection
- S 3 EVA-4-3 Surface Water Quality Improvement Planning
- S 4 EVA-4-4 Safe Drinking Water
 - G 1 To enhance Arizona's unique environment
 - P 1 Percent Complete of PFAS Strategy Implementation
 - P 2 Population Served Healthy Drinking Water V2 (%)
 - P 3 No. of Net Drinking Water Systems Serving Drinking Water Not Meeting Federal Standards
- S 5 EVA-4-5 Water Re-Use
 - G 1 To support environmentally responsible economic growth
 - P 1 Percent Complete of Fully Implementing the DPR Program
- S 6 EVA-4-6 SLI Safe Drinking Water
- S 7 EVA-4-7 SLI Direct Potable Reuse of Treated Wastewater Program
- S 8 EVA-4-8 SLI Water Quality Fee Fund Deposit
- S 9 EVA-4-9 SLI PFAS Mitigation



Clean Air, Safe Water, Healthy Land for Everyone

Prepared on September 1, 2023